Heyburn Police Department

Population: 2,665 County: Minidoka

Offense Overview

Offense total	46
■ % change from 2007	7.0
# of cleared offenses	17
Percent cleared	37.0

- Group "A" Crime Rate per 100,000 population 1726.1
- Summary based reporting crime rate per 100,000 population is calculated for other state crime comparisons only.

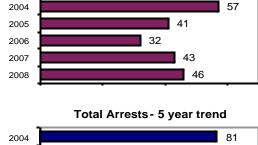
Arrest Overview

Arrest total	57
% change from 2007	9.6
Adult arrest total	53
Juvenile arrest total	4

Arrest Rate per 100,000 population 2138.8

	Offe	enses	Arre	ests
Group "A" Offenses	# Reported	# Cleared	Adult	Juvenile
Murder	0	0	0	0
Negligent Manslaughter	0	0	0	0
Forcible Rape	0	0	0	0
Robbery	0	0	0	0
Aggravated Assault	3	3	2	1
Burglary	9	1	1	0
Larceny	16	1	1	0
Motor Vehicle Theft	4	2	2	0
Arson	0	0	0	0
Simple Assault	8	8	6	0
Intimidation	0	0	0	0
Bribery	0	0	0	0
Counterfeiting/Forgery	0	0	0	0
Vandalism	4	1	1	0
Drug/Narcotics	0	0	0	0
Drug Equipment	1	1	1	0
Embezzlement	0	0	0	0
Extortion/Blackmail	0	0	0	0
Fraud	1	0	0	0
Gambling	0	0	0	0
Kidnapping	0	0	0	0
Pornography	0	0	0	0
Prostitution	0	0	0	0
Forcible Sodomy	0	0	0	0
Sexual Assault w/Object	0	0	0	0
Forcible Fondling	0	0	0	0
Incest	0	0	0	0
Statutory Rape	0	0	0	0
Stolen Property	0	0	0	0
Weapon Law Violation	0	0	0	0
Total Group "A"	46	17	14	1

Total Offenses - 5 year trend



	lotal Arrests - 5 year trend
2004	81
2005	57
2006	77
2007	52
2008	. 57

	Arrests		
Group "B" Arrests	Adult	Juvenile	
Bad Checks	0	0	
Curfew/Vagrancy	0	0	
Disorderly Conduct	0	0	
DUI	15	0	
Drunkenness	3	0	
Family Offense-nonviolent	1	0	
Liquor Law Violation	2	0	
Peeping Tom	0	0	
Runaways	0	2	
Trespass	0	0	
All Other Offenses	18	1	
Total Group "B"	39	3	

Agency/County Information

page 193

Rupert Police Department

Population: 5,010 County: Minidoka

Offense Overview

Offense total	320
■ % change from 2007	8.5
# of cleared offenses	102
Percent cleared	31.9

- Group "A" Crime Rate per 100,000 population 6387.2
- Summary based reporting crime rate per 100,000 population is calculated for other state crime comparisons only.

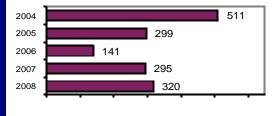
Arrest Overview

Arrest total	227
% change from 2007	-1.7
 Adult arrest total 	167
 Juvenile arrest total 	60

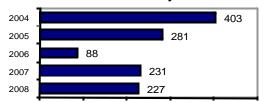
Arrest Rate per 100,000 population 4530.9

	Offe	enses	Arre	ests
Group "A" Offenses	# Reported	# Cleared	Adult	Juvenile
Murder	0	0	0	0
Negligent Manslaughter	0	0	0	0
Forcible Rape	3	0	0	0
Robbery	0	0	0	0
Aggravated Assault	9	6	4	0
Burglary	17	1	2	0
Larceny	79	16	7	3
Motor Vehicle Theft	5	1	0	1
Arson	0	0	0	0
Simple Assault	78	41	21	11
Intimidation	4	1	0	0
Bribery	0	0	0	0
Counterfeiting/Forgery	5	1	1	0
Vandalism	62	4	3	1
Drug/Narcotics	15	13	6	3
Drug Equipment	13	12	2	3
Embezzlement	0	0	0	0
Extortion/Blackmail	0	0	0	0
Fraud	9	1	1	0
Gambling	0	0	0	0
Kidnapping	1	1	1	0
Pornography	0	0	0	0
Prostitution	0	0	0	0
Forcible Sodomy	0	0	0	0
Sexual Assault w/Object	0	0	0	0
Forcible Fondling	11	3	2	0
Incest	2	0	0	0
Statutory Rape	1	0	0	0
Stolen Property	2	0	0	0
Weapon Law Violation	4	1	0	0
Total Group "A"	320	102	50	22

Total Offenses - 5 year trend



Total Arrests - 5 year trend



	Arrests		
Group "B" Arrests	Adult	Juvenile	
Bad Checks	0	0	
Curfew/Vagrancy	0	0	
Disorderly Conduct	0	0	
DUI	63	1	
Drunkenness	3	4	
Family Offense-nonviolent	0	0	
Liquor Law Violation	8	5	
Peeping Tom	0	0	
Runaways	0	0	
Trespass	1	1	
All Other Offenses	42	27	
Total Group "B"	117	38	

Agency/County Information

page 194

Minidoka County Sheriff

Population: 10,661 County: Minidoka

Offense Overview

390
-10.1
117
30.0

■ Group "A" Crime Rate per 100,000 population 3658.2

 Summary based reporting crime rate per 100,000 population is calculated for other state crime comparisons only.
 1922.9

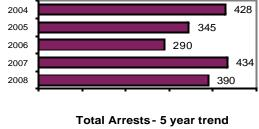
Arrest Overview

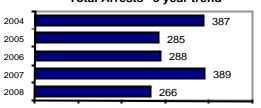
Arrest total	266
■ % change from 2007	-31.6
 Adult arrest total 	195
Juvenile arrest total	71

Arrest Rate per 100,000 population 2495.1

	Offenses		Arr	ests
Group "A" Offenses	# Reported	# Cleared	Adult	Juvenile
Murder	1	0	0	0
Negligent Manslaughter	0	0	0	0
Forcible Rape	5	1	1	1
Robbery	0	0	0	0
Aggravated Assault	14	11	9	1
Burglary	37	5	3	1
Larceny	128	21	17	7
Motor Vehicle Theft	18	2	2	0
Arson	2	0	0	0
Simple Assault	55	40	20	9
Intimidation	1	1	0	0
Bribery	0	0	0	0
Counterfeiting/Forgery	7	2	2	0
Vandalism	47	7	0	3
Drug/Narcotics	14	10	6	4
Drug Equipment	7	5	1	1
Embezzlement	1	0	0	0
Extortion/Blackmail	0	0	0	0
Fraud	33	4	0	1
Gambling	0	0	0	0
Kidnapping	0	0	0	0
Pornography	1	0	0	0
Prostitution	0	0	0	0
Forcible Sodomy	0	0	0	0
Sexual Assault w/Object	0	0	0	0
Forcible Fondling	11	4	1	1
Incest	0	0	0	0
Statutory Rape	2	1	1	0
Stolen Property	3	0	0	0
Weapon Law Violation	3	3	0	3
Total Group "A"	390	117	63	32

Total Offenses - 5 year trend





	Arrests		
Group "B" Arrests	Adult	Juvenile	
Bad Checks	0	0	
Curfew/Vagrancy	0	0	
Disorderly Conduct	0	0	
DUI	32	1	
Drunkenness	3	3	
Family Offense-nonviolent	0	0	
Liquor Law Violation	1	5	
Peeping Tom	0	0	
Runaways	0	0	
Trespass	7	0	
All Other Offenses	89	30	
Total Group "B"	132	39	

Agency/County Information

page 195

Minidoka County Total

Population: 18,336 County: Minidoka

Offense Overview

Offense total	756
■ % change from 2007	-2.1
# of cleared offenses	236
Percent cleared	31.2

- Group "A" Crime Rate per 100,000 population 4123.0
- Summary based reporting crime rate per 100,000 population is calculated for other state crime comparisons only.

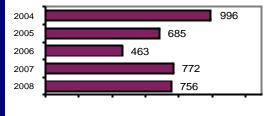
Arrest Overview

Arrest total	550
■ % change from 2007	-18.2
 Adult arrest total 	415
 Juvenile arrest total 	135

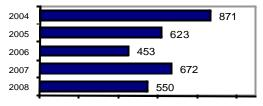
Arrest Rate per 100,000 population 2999.6

	Offenses		Arrests	
Group "A" Offenses	# Reported	# Cleared	Adult	Juvenile
Murder	1	0	0	0
Negligent Manslaughter	0	0	0	0
Forcible Rape	8	1	1	1
Robbery	0	0	0	0
Aggravated Assault	26	20	15	2
Burglary	63	7	6	1
Larceny	223	38	25	10
Motor Vehicle Theft	27	5	4	1
Arson	2	0	0	0
Simple Assault	141	89	47	20
Intimidation	5	2	0	0
Bribery	0	0	0	0
Counterfeiting/Forgery	12	3	3	0
Vandalism	113	12	4	4
Drug/Narcotics	29	23	12	7
Drug Equipment	21	18	4	4
Embezzlement	1	0	0	0
Extortion/Blackmail	0	0	0	0
Fraud	43	5	1	1
Gambling	0	0	0	0
Kidnapping	1	1	1	0
Pornography	1	0	0	0
Prostitution	0	0	0	0
Forcible Sodomy	0	0	0	0
Sexual Assault w/Object	0	0	0	0
Forcible Fondling	22	7	3	1
Incest	2	0	0	0
Statutory Rape	3	1	1	0
Stolen Property	5	0	0	0
Weapon Law Violation	7	4	0	3
Total Group "A"	756	236	127	55

Total Offenses - 5 year trend



Total Arrests - 5 year trend



	Arrests		
Group "B" Arrests	Adult	Juvenile	
Bad Checks	0	0	
Curfew/Vagrancy	0	0	
Disorderly Conduct	0	0	
DUI	110	2	
Drunkenness	9	7	
Family Offense-nonviolent	1	0	
Liquor Law Violation	11	10	
Peeping Tom	0	0	
Runaways	0	2	
Trespass	8	1	
All Other Offenses	149	58	
Total Group "B"	288	80	

Agency/County Information

page 196