Agency 2008 Crime Report

Homedale Police Department

Population: 2,485 County: Owyhee

Incomple	te Kei	portin	g
----------	--------	--------	---

Offense Overview

- Offense total
 % change from 2007
 # of cleared offenses
 0
- Percent cleared N/A
- Group "A" Crime Rate per 100,000 population N/A
- Summary based reporting crime rate per 100,000 population is calculated for other state crime comparisons only.

Arrest Overview

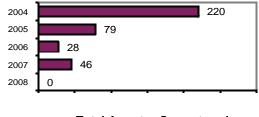
Juvenile arrest total

- Arrest total
 % change from 2007
 N/A
 Adult arrest total
 0
- Arrest Rate per 100,000 population
 N/A

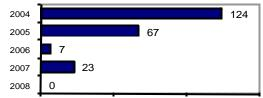
_	Offe	enses	Arre	ests
Group "A" Offenses	# Reported	# Cleared	Adult	Juvenile
Murder	0	0	0	0
Negligent Manslaughter	0	0	0	0
Forcible Rape	0	0	0	0
Robbery	0	0	0	0
Aggravated Assault	0	0	0	0
Burglary	0	0	0	0
Larceny	0	0	0	0
Motor Vehicle Theft	0	0	0	0
Arson	0	0	0	0
Simple Assault	0	0	0	0
Intimidation	0	0	0	0
Bribery	0	0	0	0
Counterfeiting/Forgery	0	0	0	0
Vandalism	0	0	0	0
Drug/Narcotics	0	0	0	0
Drug Equipment	0	0	0	0
Embezzlement	0	0	0	0
Extortion/Blackmail	0	0	0	0
Fraud	0	0	0	0
Gambling	0	0	0	0
Kidnapping	0	0	0	0
Pornography	0	0	0	0
Prostitution	0	0	0	0
Forcible Sodomy	0	0	0	0
Sexual Assault w/Object	0	0	0	0
Forcible Fondling	0	0	0	0
Incest	0	0	0	0
Statutory Rape	0	0	0	0
Stolen Property	0	0	0	0
Weapon Law Violation	0	0	0	0
Total Group "A"	0	0	0	0

Total Offenses - 5 year trend

0



Total Arrests - 5 year trend



	Arrests		
Group "B" Arrests	Adult	Juvenile	
Bad Checks	0	0	
Curfew/Vagrancy	0	0	
Disorderly Conduct	0	0	
DUI	0	0	
Drunkenness	0	0	
Family Offense-nonviolent	0	0	
Liquor Law Violation	0	0	
Peeping Tom	0	0	
Runaways	0	0	
Trespass	0	0	
All Other Offenses	0	0	
Total Group "B"	0	0	

Agency/County Information

page 201

2008 Crime In Idaho

Agency 2008 Crime Report

Owyhee County Sheriff

Population: 8,342 County: Owyhee

Offense Overview

Offense total	365
■ % change from 2007	6.4
# of cleared offenses	99
Percent cleared	27.1

- Group "A" Crime Rate per 100,000 population 4375.4
- Summary based reporting crime rate per 100,000 population is calculated for other state crime comparisons only. 2121.8

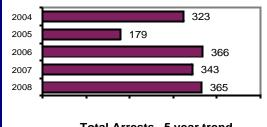
Arrest Overview

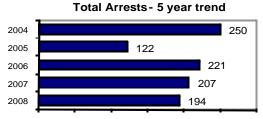
194
-6.3
176
18

Arrest Rate per 100,000 population 2325.6

	Offe	enses	Arre	ests
Group "A" Offenses	# Reported	# Cleared	Adult	Juvenile
Murder	0	0	0	0
Negligent Manslaughter	0	0	0	0
Forcible Rape	13	2	1	0
Robbery	0	0	1	0
Aggravated Assault	7	5	2	0
Burglary	38	8	11	0
Larceny	109	14	10	0
Motor Vehicle Theft	9	4	1	0
Arson	1	0	0	0
Simple Assault	64	35	16	0
Intimidation	1	0	0	0
Bribery	0	0	0	0
Counterfeiting/Forgery	4	0	0	0
Vandalism	72	15	7	0
Drug/Narcotics	5	4	4	0
Drug Equipment	6	2	0	0
Embezzlement	0	0	0	0
Extortion/Blackmail	1	1	0	0
Fraud	19	1	0	0
Gambling	0	0	0	0
Kidnapping	0	0	0	0
Pornography	0	0	0	0
Prostitution	0	0	0	0
Forcible Sodomy	2	0	0	0
Sexual Assault w/Object	0	0	0	0
Forcible Fondling	6	5	2	3
Incest	1	0	0	0
Statutory Rape	0	0	0	0
Stolen Property	3	1	1	0
Weapon Law Violation	4	2	1	1
Total Group "A"	365	99	57	4

Total Offenses - 5 year trend





	Arrests	
Group "B" Arrests	Adult Juveni	
Bad Checks	6	0
Curfew/Vagrancy	0	0
Disorderly Conduct	0	0
DUI	26	0
Drunkenness	1	0
Family Offense-nonviolent	0	0
Liquor Law Violation	10	6
Peeping Tom	0	0
Runaways	0	0
Trespass	7	0
All Other Offenses	69	8
Total Group "B"	119	14

Agency/County Information

page 202

2008 Crime In Idaho

Agency 2008 Crime Report

Owyhee County Total

Population: 10,827 County: Owyhee

* Homedale PD - No Report

Offense Overview

• Offense total 365

% change from 2007 # of cleared offenses 99

Percent cleared 27.1

■ Group "A" Crime Rate per 100,000 population 3371.2

 Summary based reporting crime rate per 100,000 population is calculated for other state crime comparisons only.

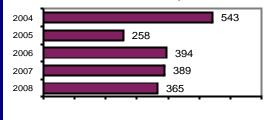
Arrest Overview

Arrest total
% change from 2007
Adult arrest total
Juvenile arrest total
18

Arrest Rate per 100,000 population 1791.8

	Offe	enses	Arr	ests
Group "A" Offenses	# Reported	# Cleared	Adult	Juvenile
Murder	0	0	0	0
Negligent Manslaughter	0	0	0	0
Forcible Rape	13	2	1	0
Robbery	0	0	1	0
Aggravated Assault	7	5	2	0
Burglary	38	8	11	0
Larceny	109	14	10	0
Motor Vehicle Theft	9	4	1	0
Arson	1	0	0	0
Simple Assault	64	35	16	0
Intimidation	1	0	0	0
Bribery	0	0	0	0
Counterfeiting/Forgery	4	0	0	0
Vandalism	72	15	7	0
Drug/Narcotics	5	4	4	0
Drug Equipment	6	2	0	0
Embezzlement	0	0	0	0
Extortion/Blackmail	1	1	0	0
Fraud	19	1	0	0
Gambling	0	0	0	0
Kidnapping	0	0	0	0
Pornography	0	0	0	0
Prostitution	0	0	0	0
Forcible Sodomy	2	0	0	0
Sexual Assault w/Object	0	0	0	0
Forcible Fondling	6	5	2	3
Incest	1	0	0	0
Statutory Rape	0	0	0	0
Stolen Property	3	1	1	0
Weapon Law Violation	4	2	1	1
Total Group "A"	365	99	57	4

Total Offenses - 5 year trend



Total Arrests - 5 year trend 2004 2005 189 2006 228 2007 2008 194

	Arrests	
Group "B" Arrests	Adult Juveni	
Bad Checks	6	0
Curfew/Vagrancy	0	0
Disorderly Conduct	0	0
DUI	26	0
Drunkenness	1	0
Family Offense-nonviolent	0	0
Liquor Law Violation	10	6
Peeping Tom	0	0
Runaways	0	0
Trespass	7	0
All Other Offenses	69	8
Total Group "B"	119	14