# **Fruitland Police Department**

Population: 4,709 County: Payette

#### Offense Overview

| 344   |
|-------|
| -22.5 |
| 157   |
| 45.6  |
|       |

- Group "A" Crime Rate per 100,000 population 7305.2
- Summary based reporting crime rate per 100,000 population is calculated for other state crime comparisons only.


#### **Arrest Overview**

| <ul><li>Arrest total</li></ul>            | 303   |
|---|-------|
| ■ % change from 2007                      | -25.4 |
| <ul> <li>Adult arrest total</li> </ul>    | 235   |
| <ul> <li>Juvenile arrest total</li> </ul> | 68    |

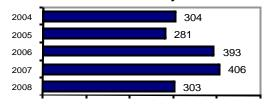
Arrest Rate per 100,000 population 6434.5

| _                       | Offe       | enses     | Arre  | ests     |
|-------------------------|------------|-----------|-------|----------|
| Group "A" Offenses      | # Reported | # Cleared | Adult | Juvenile |
| Murder                  | 0          | 0         | 0     | 0        |
| Negligent Manslaughter  | 0          | 0         | 0     | 0        |
| Forcible Rape           | 1          | 1         | 1     | 1        |
| Robbery                 | 0          | 0         | 0     | 0        |
| Aggravated Assault      | 11         | 10        | 7     | 2        |
| Burglary                | 21         | 6         | 12    | 0        |
| Larceny                 | 70         | 6         | 4     | 2        |
| Motor Vehicle Theft     | 6          | 0         | 0     | 0        |
| Arson                   | 0          | 0         | 0     | 0        |
| Simple Assault          | 98         | 67        | 50    | 4        |
| Intimidation            | 0          | 0         | 0     | 0        |
| Bribery                 | 0          | 0         | 0     | 0        |
| Counterfeiting/Forgery  | 6          | 2         | 3     | 2        |
| Vandalism               | 40         | 9         | 5     | 3        |
| Drug/Narcotics          | 28         | 17        | 11    | 0        |
| Drug Equipment          | 25         | 16        | 6     | 0        |
| Embezzlement            | 0          | 0         | 0     | 0        |
| Extortion/Blackmail     | 0          | 0         | 0     | 0        |
| Fraud                   | 13         | 4         | 2     | 0        |
| Gambling                | 0          | 0         | 0     | 0        |
| Kidnapping              | 0          | 0         | 0     | 0        |
| Pornography             | 0          | 0         | 0     | 0        |
| Prostitution            | 0          | 0         | 0     | 0        |
| Forcible Sodomy         | 0          | 0         | 0     | 0        |
| Sexual Assault w/Object | 0          | 0         | 0     | 0        |
| Forcible Fondling       | 13         | 11        | 1     | 2        |
| Incest                  | 0          | 0         | 0     | 0        |
| Statutory Rape          | 0          | 0         | 0     | 0        |
| Stolen Property         | 8          | 6         | 4     | 0        |
| Weapon Law Violation    | 4          | 2         | 1     | 0        |
| Total Group "A"         | 344        | 157       | 107   | 16       |

### Total Offenses - 5 year trend



#### Total Arrests - 5 year trend



|                           | Arrests |          |
|---------------------------|---------|----------|
| Group "B" Arrests         | Adult   | Juvenile |
| Bad Checks                | 1       | 0        |
| Curfew/Vagrancy           | 0       | 14       |
| Disorderly Conduct        | 5       | 0        |
| DUI                       | 41      | 0        |
| Drunkenness               | 6       | 0        |
| Family Offense-nonviolent | 3       | 0        |
| Liquor Law Violation      | 15      | 25       |
| Peeping Tom               | 0       | 0        |
| Runaways                  | 0       | 2<br>2   |
| Trespass                  | 3       | 2        |
| All Other Offenses        | 54      | 9        |
| Total Group "B"           | 128     | 52       |

Agency/County Information

page 204

# **Payette Department of Public Safety**

Population:
County: F

7,679 Payette

### Offense Overview

| <ul> <li>Offense total</li> </ul>    | 457  |
|--------------------------------------|------|
| <ul><li>% change from 2007</li></ul> | 26.9 |
| # of cleared offenses                | 269  |

- Percent cleared 58.9
- Group "A" Crime Rate per 100,000 population 5951.3
- Summary based reporting crime rate per 100,000 population is calculated for other state crime comparisons only. 2252.9

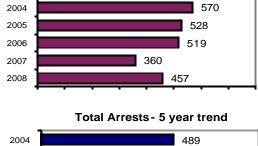
### **Arrest Overview**

| <ul><li>Arrest total</li></ul>            | 551  |
|---|------|
| % change from 2007                        | 55.2 |
| <ul> <li>Adult arrest total</li> </ul>    | 440  |
| <ul> <li>Juvenile arrest total</li> </ul> | 111  |

Arrest Rate per 100,000 population 7175.4

|                         | Offe       | enses     | Arr   | ests     |
|-------------------------|------------|-----------|-------|----------|
| Group "A" Offenses      | # Reported | # Cleared | Adult | Juvenile |
| Murder                  | 0          | 0         | 0     | 0        |
| Negligent Manslaughter  | 0          | 0         | 0     | 0        |
| Forcible Rape           | 2          | 2         | 0     | 0        |
| Robbery                 | 1          | 0         | 0     | 0        |
| Aggravated Assault      | 9          | 9         | 9     | 0        |
| Burglary                | 34         | 9         | 8     | 2        |
| Larceny                 | 120        | 34        | 28    | 8        |
| Motor Vehicle Theft     | 6          | 3         | 0     | 2        |
| Arson                   | 1          | 1         | 2     | 0        |
| Simple Assault          | 94         | 91        | 57    | 5        |
| Intimidation            | 4          | 3         | 1     | 0        |
| Bribery                 | 0          | 0         | 0     | 0        |
| Counterfeiting/Forgery  | 3          | 3         | 2     | 0        |
| Vandalism               | 85         | 18        | 12    | 2        |
| Drug/Narcotics          | 35         | 35        | 27    | 7        |
| Drug Equipment          | 39         | 39        | 20    | 2        |
| Embezzlement            | 0          | 0         | 0     | 0        |
| Extortion/Blackmail     | 0          | 0         | 0     | 0        |
| Fraud                   | 6          | 4         | 3     | 0        |
| Gambling                | 0          | 0         | 0     | 0        |
| Kidnapping              | 1          | 1         | 1     | 0        |
| Pornography             | 0          | 0         | 0     | 0        |
| Prostitution            | 0          | 0         | 0     | 0        |
| Forcible Sodomy         | 0          | 0         | 0     | 0        |
| Sexual Assault w/Object | 0          | 0         | 0     | 0        |
| Forcible Fondling       | 3          | 3         | 4     | 0        |
| Incest                  | 0          | 0         | 0     | 0        |
| Statutory Rape          | 2          | 2         | 1     | 0        |
| Stolen Property         | 5          | 5         | 4     | 1        |
| Weapon Law Violation    | 7          | 7         | 5     | 0        |
| Total Group "A"         | 457        | 269       | 184   | 29       |

### Total Offenses - 5 year trend



| -    |       |
|------|-------|
| 2004 | 489   |
| 2005 | 465   |
| 2006 | 627   |
| 2007 | 355   |
| 2008 | . 551 |
|      |       |

|                           | Arrests |          |
|---------------------------|---------|----------|
| Group "B" Arrests         | Adult   | Juvenile |
| Bad Checks                | 6       | 0        |
| Curfew/Vagrancy           | 0       | 34       |
| Disorderly Conduct        | 28      | 0        |
| DUI                       | 48      | 2        |
| Drunkenness               | 7       | 0        |
| Family Offense-nonviolent | 2       | 1        |
| Liquor Law Violation      | 40      | 24       |
| Peeping Tom               | 0       | 0        |
| Runaways                  | 0       | 0        |
| Trespass                  | 5       | 3        |
| All Other Offenses        | 120     | 18       |
| Total Group "B"           | 256     | 82       |

Agency/County Information

page 205

# **Payette County Sheriff**

Population: 10,585 County: Payette

| Offense | Overview |
|---------|----------|
| ~       |          |

| <ul><li>Offense total</li></ul> | 215   |
|---------------------------------|-------|
| ■ % change from 2007            | -34.5 |
| # of cleared offenses           | 143   |
| Percent cleared                 | 66.5  |

Group "A" Crime Rate per 100,000 population 2031.2

 Summary based reporting crime rate per 100,000 population is calculated for other state crime comparisons only.

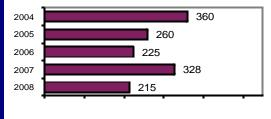
#### **Arrest Overview**

| <ul><li>Arrest total</li></ul>            | 441   |
|---|-------|
| ■ % change from 2007                      | -24.1 |
| <ul> <li>Adult arrest total</li> </ul>    | 409   |
| <ul> <li>Juvenile arrest total</li> </ul> | 32    |

Arrest Rate per 100,000 population 4166.3

|                         | Offenses   |           | Arrests |          |
|-------------------------|------------|-----------|---------|----------|
| Group "A" Offenses      | # Reported | # Cleared | Adult   | Juvenile |
| Murder                  | 0          | 0         | 0       | 0        |
| Negligent Manslaughter  | 0          | 0         | 0       | 0        |
| Forcible Rape           | 2          | 0         | 0       | 0        |
| Robbery                 | 0          | 0         | 0       | 0        |
| Aggravated Assault      | 2          | 2         | 0       | 1        |
| Burglary                | 18         | 0         | 0       | 0        |
| Larceny                 | 35         | 6         | 2       | 3        |
| Motor Vehicle Theft     | 9          | 3         | 1       | 1        |
| Arson                   | 0          | 0         | 0       | 0        |
| Simple Assault          | 48         | 46        | 31      | 5        |
| Intimidation            | 2          | 1         | 0       | 1        |
| Bribery                 | 0          | 0         | 0       | 0        |
| Counterfeiting/Forgery  | 2          | 1         | 1       | 0        |
| Vandalism               | 8          | 6         | 5       | 1        |
| Drug/Narcotics          | 38         | 34        | 40      | 1        |
| Drug Equipment          | 39         | 34        | 16      | 1        |
| Embezzlement            | 1          | 1         | 1       | 0        |
| Extortion/Blackmail     | 0          | 0         | 0       | 0        |
| Fraud                   | 0          | 0         | 0       | 0        |
| Gambling                | 0          | 0         | 0       | 0        |
| Kidnapping              | 0          | 0         | 0       | 0        |
| Pornography             | 0          | 0         | 0       | 0        |
| Prostitution            | 0          | 0         | 0       | 0        |
| Forcible Sodomy         | 1          | 0         | 1       | 0        |
| Sexual Assault w/Object | 0          | 0         | 0       | 0        |
| Forcible Fondling       | 4          | 3         | 2       | 0        |
| Incest                  | 0          | 0         | 0       | 0        |
| Statutory Rape          | 1          | 1         | 1       | 0        |
| Stolen Property         | 1          | 1         | 2       | 0        |
| Weapon Law Violation    | 4          | 4         | 3       | 1        |
| Total Group "A"         | 215        | 143       | 106     | 15       |

### Total Offenses - 5 year trend



|      | Total Arrests - 5 year tren | nd  |
|------|-----------------------------|-----|
| 2004 |                             | 595 |
| 2005 |                             | 538 |
| 2006 |                             | 595 |
| 2007 |                             | 581 |
| 2008 | 441                         | _   |
| •    |                             |     |

|                           | Arrests |          |  |
|---------------------------|---------|----------|--|
| Group "B" Arrests         | Adult   | Juvenile |  |
| Bad Checks                | 0       | 0        |  |
| Curfew/Vagrancy           | 0       | 0        |  |
| Disorderly Conduct        | 0       | 0        |  |
| DUI                       | 68      | 1        |  |
| Drunkenness               | 0       | 0        |  |
| Family Offense-nonviolent | 2       | 1        |  |
| Liquor Law Violation      | 11      | 4        |  |
| Peeping Tom               | 0       | 0        |  |
| Runaways                  | 0       | 0        |  |
| Trespass                  | 0       | 0        |  |
| All Other Offenses        | 222     | 11       |  |
| Total Group "B"           | 303     | 17       |  |

Agency/County Information

page 206

## **Payette County Total**

Population: 22,973 County: Payette

### Offense Overview

Offense total 1,016
% change from 2007 -10.2
# of cleared offenses 569
Percent cleared 56.0

Group "A" Crime Rate per 100,000 population 4422.6

 Summary based reporting crime rate per 100,000 population is calculated for other state crime comparisons only.

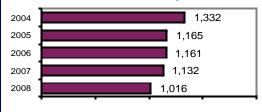
### **Arrest Overview**

Arrest total
% change from 2007
Adult arrest total
Juvenile arrest total
211


Arrest Rate per 100,000 population 5637.1

|                         | Offenses   |           | Arrests |          |
|-------------------------|------------|-----------|---------|----------|
| Group "A" Offenses      | # Reported | # Cleared | Adult   | Juvenile |
| Murder                  | 0          | 0         | 0       | 0        |
| Negligent Manslaughter  | 0          | 0         | 0       | 0        |
| Forcible Rape           | 5          | 3         | 1       | 1        |
| Robbery                 | 1          | 0         | 0       | 0        |
| Aggravated Assault      | 22         | 21        | 16      | 3        |
| Burglary                | 73         | 15        | 20      | 2        |
| Larceny                 | 225        | 46        | 34      | 13       |
| Motor Vehicle Theft     | 21         | 6         | 1       | 3        |
| Arson                   | 1          | 1         | 2       | 0        |
| Simple Assault          | 240        | 204       | 138     | 14       |
| Intimidation            | 6          | 4         | 1       | 1        |
| Bribery                 | 0          | 0         | 0       | 0        |
| Counterfeiting/Forgery  | 11         | 6         | 6       | 2        |
| Vandalism               | 133        | 33        | 22      | 6        |
| Drug/Narcotics          | 101        | 86        | 78      | 8        |
| Drug Equipment          | 103        | 89        | 42      | 3        |
| Embezzlement            | 1          | 1         | 1       | 0        |
| Extortion/Blackmail     | 0          | 0         | 0       | 0        |
| Fraud                   | 19         | 8         | 5       | 0        |
| Gambling                | 0          | 0         | 0       | 0        |
| Kidnapping              | 1          | 1         | 1       | 0        |
| Pornography             | 0          | 0         | 0       | 0        |
| Prostitution            | 0          | 0         | 0       | 0        |
| Forcible Sodomy         | 1          | 0         | 1       | 0        |
| Sexual Assault w/Object | 0          | 0         | 0       | 0        |
| Forcible Fondling       | 20         | 17        | 7       | 2        |
| Incest                  | 0          | 0         | 0       | 0        |
| Statutory Rape          | 3          | 3         | 2       | 0        |
| Stolen Property         | 14         | 12        | 10      | 1        |
| Weapon Law Violation    | 15         | 13        | 9       | 1        |
| Total Group "A"         | 1,016      | 569       | 397     | 60       |

### Total Offenses - 5 year trend



### Total Arrests - 5 year trend



|                           | Arrests |          |  |
|---------------------------|---------|----------|--|
| Group "B" Arrests         | Adult   | Juvenile |  |
| Bad Checks                | 7       | 0        |  |
| Curfew/Vagrancy           | 0       | 48       |  |
| Disorderly Conduct        | 33      | 0        |  |
| DUI                       | 157     | 3        |  |
| Drunkenness               | 13      | 0        |  |
| Family Offense-nonviolent | 7       | 2        |  |
| Liquor Law Violation      | 66      | 53       |  |
| Peeping Tom               | 0       | 0        |  |
| Runaways                  | 0       | 2        |  |
| Trespass                  | 8       | 5        |  |
| All Other Offenses        | 396     | 38       |  |
| Total Group "B"           | 687     | 151      |  |

Agency/County Information

page 207