Agency 2008 Crime Report

American Falls Police Department

Population: 4,080 County: Power

Offense Overview

Offense total	267
■ % change from 2007	20.3
# of cleared offenses	89

- Percent cleared 33.3
- Group "A" Crime Rate per 100,000 population 6544.1
- Summary based reporting crime rate per 100,000 population is calculated for other state crime comparisons only. 2916.7

Arrest Overview

Arrest total	253
% change from 2007	48.0
 Adult arrest total 	177
 Juvenile arrest total 	76


Arrest Rate per 100,000 population 6201.0

_	Offe	enses	Arre	ests
Group "A" Offenses	# Reported	# Cleared	Adult	Juvenile
Murder	0	0	0	0
Negligent Manslaughter	0	0	0	0
Forcible Rape	2	0	0	0
Robbery	1	1	1	0
Aggravated Assault	8	8	3	1
Burglary	10	4	1	5
Larceny	94	15	6	13
Motor Vehicle Theft	3	1	1	0
Arson	1	1	0	0
Simple Assault	37	22	14	8
Intimidation	0	0	0	0
Bribery	0	0	0	0
Counterfeiting/Forgery	2	1	1	0
Vandalism	73	13	10	3
Drug/Narcotics	7	7	4	3
Drug Equipment	8	8	2	0
Embezzlement	0	0	0	0
Extortion/Blackmail	0	0	0	0
Fraud	7	0	0	0
Gambling	0	0	0	0
Kidnapping	0	0	0	0
Pornography	0	0	0	0
Prostitution	0	0	0	0
Forcible Sodomy	0	0	0	0
Sexual Assault w/Object	1	0	0	0
Forcible Fondling	6	4	2	0
Incest	0	0	0	0
Statutory Rape	3	2	0	0
Stolen Property	2	0	0	0
Weapon Law Violation	2	2	0	1
Total Group "A"	267	89	45	34

Total Offenses - 5 year trend



Total Arrests - 5 year trend



i	A *** a a 4 a		
	Arrests		
Group "B" Arrests	Adult	Juvenile	
Bad Checks	29	0	
Curfew/Vagrancy	0	0	
Disorderly Conduct	1	1	
DUI	20	0	
Drunkenness	0	0	
Family Offense-nonviolent	0	0	
Liquor Law Violation	18	26	
Peeping Tom	0	0	
Runaways	0	2	
Trespass	3	1	
All Other Offenses	61	12	
Total Group "B"	132	42	

Agency/County Information

page 208

2008 Crime In Idaho

Agency 2008 Crime Report

Power County Sheriff

Population: 3,609 County: Power

Offense Overview

Offense total	84
■ % change from 2007	-26.3
# of cleared offenses	23
Percent cleared	27.4

Group "A" Crime Rate per 100,000 population 2327.5

 Summary based reporting crime rate per 100,000 population is calculated for other state crime comparisons only.

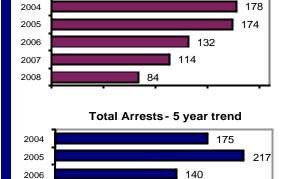
Arrest Overview

Arrest total	122
% change from 2007	-23.3
 Adult arrest total 	106
Juvenile arrest total	16

Arrest Rate per 100,000 population 3380.4

	Offe	enses	Arre	ests
Group "A" Offenses	# Reported	# Cleared	Adult	Juvenile
Murder	0	0	0	0
Negligent Manslaughter	0	0	0	0
Forcible Rape	0	0	0	0
Robbery	0	0	0	0
Aggravated Assault	1	1	1	0
Burglary	3	1	1	0
Larceny	28	3	0	2
Motor Vehicle Theft	2	0	0	0
Arson	0	0	0	0
Simple Assault	14	7	5	0
Intimidation	0	0	0	0
Bribery	0	0	0	0
Counterfeiting/Forgery	0	0	0	0
Vandalism	19	0	0	0
Drug/Narcotics	7	5	5	1
Drug Equipment	4	3	0	0
Embezzlement	0	0	0	0
Extortion/Blackmail	0	0	0	0
Fraud	4	2	2	0
Gambling	0	0	0	0
Kidnapping	0	0	0	0
Pornography	0	0	0	0
Prostitution	0	0	0	0
Forcible Sodomy	0	0	0	0
Sexual Assault w/Object	0	0	0	0
Forcible Fondling	0	0	0	0
Incest	0	0	0	0
Statutory Rape	0	0	0	0
Stolen Property	2	1	0	0
Weapon Law Violation	0	0	0	0
Total Group "A"	84	23	14	3

Total Offenses - 5 year trend



	Arrests		
Group "B" Arrests	Adult	Juvenile	
Bad Checks	0	0	
Curfew/Vagrancy	0	0	
Disorderly Conduct	0	1	
DUI	41	3	
Drunkenness	0	0	
Family Offense-nonviolent	0	0	
Liquor Law Violation	10	7	
Peeping Tom	0	0	
Runaways	0	0	
Trespass	9	1	
All Other Offenses	32	1	
Total Group "B"	92	13	

Agency/County Information

2007 2008

page 209

2008 Crime In Idaho

Agency 2008 Crime Report

Power County Total

Population: 7,689 County: Power

Offense Overview	
Offense total	351
% change from 2007	4.5
# of cleared offenses	112
Percent cleared	31.9

● Group "A" Crime Rate per 100,000 population 4565.0

 Summary based reporting crime rate per 100,000 population is calculated for other state crime comparisons only.
 1989.9

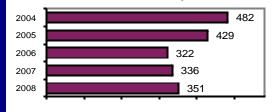
Arrest Overview

Arrest total
% change from 2007
Adult arrest total
Juvenile arrest total
92

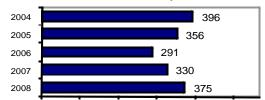
Arrest Rate per 100,000 population 4877.1

	Offe	enses	Arre	ests
Group "A" Offenses	# Reported	# Cleared	Adult	Juvenile
Murder	0	0	0	0
Negligent Manslaughter	0	0	0	0
Forcible Rape	2	0	0	0
Robbery	1	1	1	0
Aggravated Assault	9	9	4	1
Burglary	13	5	2	5
Larceny	122	18	6	15
Motor Vehicle Theft	5	1	1	0
Arson	1	1	0	0
Simple Assault	51	29	19	8
Intimidation	0	0	0	0
Bribery	0	0	0	0
Counterfeiting/Forgery	2	1	1	0
Vandalism	92	13	10	3
Drug/Narcotics	14	12	9	4
Drug Equipment	12	11	2	0
Embezzlement	0	0	0	0
Extortion/Blackmail	0	0	0	0
Fraud	11	2	2	0
Gambling	0	0	0	0
Kidnapping	0	0	0	0
Pornography	0	0	0	0
Prostitution	0	0	0	0
Forcible Sodomy	0	0	0	0
Sexual Assault w/Object	1	0	0	0
Forcible Fondling	6	4	2	0
Incest	0	0	0	0
Statutory Rape	3	2	0	0
Stolen Property	4	1	0	0
Weapon Law Violation	2	2	0	1
Total Group "A"	351	112	59	37

Total Offenses - 5 year trend



Total Arrests - 5 year trend



	Arrests		
Group "B" Arrests	Adult	Juvenile	
Bad Checks	29	0	
Curfew/Vagrancy	0	0	
Disorderly Conduct	1	2	
DUI	61	3	
Drunkenness	0	0	
Family Offense-nonviolent	0	0	
Liquor Law Violation	28	33	
Peeping Tom	0	0	
Runaways	0	2	
Trespass	12	2	
All Other Offenses	93	13	
Total Group "B"	224	55	

Agency/County Information

page 210

2008 Crime In Idaho