Kellogg Police Department

Population: 2,205 County: Shoshone

Offense Overview

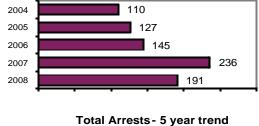
- Offense total 191
 ♦ % change from 2007 -19.1
- # of cleared offenses 63
- Percent cleared 33.0
- Group "A" Crime Rate per 100,000 population 8662.1
- Summary based reporting crime rate per 100,000 population is calculated for other state crime comparisons only.
 3446.7

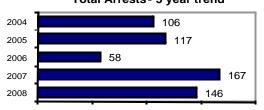
Arrest Overview

- Arrest total 146
 ★ change from 2007 -12.6
- Adult arrest totalJuvenile arrest total21
- Arrest Rate per 100,000 population 6621.3

	Offe	enses	Arr	ests
Group "A" Offenses	# Reported	# Cleared	Adult	Juvenile
Murder	0	0	0	0
Negligent Manslaughter	0	0	0	0
Forcible Rape	1	0	0	0
Robbery	0	0	0	0
Aggravated Assault	1	1	1	0
Burglary	12	3	2	2
Larceny	57	6	5	3
Motor Vehicle Theft	4	0	0	0
Arson	1	1	1	0
Simple Assault	45	31	17	2
Intimidation	10	6	6	0
Bribery	0	0	0	0
Counterfeiting/Forgery	0	0	0	0
Vandalism	36	0	0	0
Drug/Narcotics	13	10	8	0
Drug Equipment	6	4	2	0
Embezzlement	0	0	0	0
Extortion/Blackmail	0	0	0	0
Fraud	3	0	0	0
Gambling	0	0	0	0
Kidnapping	0	0	0	0
Pornography	0	0	0	0
Prostitution	0	0	0	0
Forcible Sodomy	0	0	0	0
Sexual Assault w/Object	0	0	0	0
Forcible Fondling	1	0	0	0
Incest	0	0	0	0
Statutory Rape	0	0	0	0
Stolen Property	0	0	0	0
Weapon Law Violation	1	1	0	0
Total Group "A"	191	63	42	7

Total Offenses - 5 year trend





	Arrests	
Group "B" Arrests	Adult	Juvenile
Bad Checks	0	0
Curfew/Vagrancy	0	1
Disorderly Conduct	4	0
DUI	26	1
Drunkenness	2	0
Family Offense-nonviolent	0	0
Liquor Law Violation	18	8
Peeping Tom	0	0
Runaways	0	0
Trespass	1	0
All Other Offenses	32	4
Total Group "B"	83	14

Agency/County Information

page 211

2008 Crime In Idaho

Osburn Police Department

Population: 1,376 County: Shoshone

Offense Overview

 Offense total 	29
% change from 2007	-42.0
# of cleared offenses	8

Percent cleared 27.6

● Group "A" Crime Rate per 100,000 population 2107.6

 Summary based reporting crime rate per 100,000 population is calculated for other state crime comparisons only.

Arrest Overview

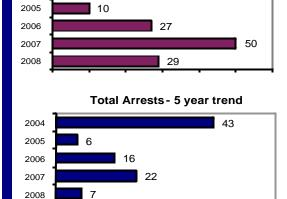
2004

Arrest total	7
■ % change from 2007	-68.2
 Adult arrest total 	5
Juvenile arrest total	2

Arrest Rate per 100,000 population 508.7

	Offe	enses	Arr	ests
Group "A" Offenses	# Reported	# Cleared	Adult	Juvenile
Murder	0	0	0	0
Negligent Manslaughter	0	0	0	0
Forcible Rape	1	0	0	0
Robbery	0	0	0	0
Aggravated Assault	1	0	0	0
Burglary	2	0	0	0
Larceny	6	1	0	1
Motor Vehicle Theft	0	0	0	0
Arson	0	0	0	0
Simple Assault	10	5	2	0
Intimidation	1	0	0	0
Bribery	0	0	0	0
Counterfeiting/Forgery	0	0	0	0
Vandalism	5	1	1	0
Drug/Narcotics	0	0	0	0
Drug Equipment	2	1	1	0
Embezzlement	0	0	0	0
Extortion/Blackmail	0	0	0	0
Fraud	1	0	0	0
Gambling	0	0	0	0
Kidnapping	0	0	0	0
Pornography	0	0	0	0
Prostitution	0	0	0	0
Forcible Sodomy	0	0	0	0
Sexual Assault w/Object	0	0	0	0
Forcible Fondling	0	0	0	0
Incest	0	0	0	0
Statutory Rape	0	0	0	0
Stolen Property	0	0	0	0
Weapon Law Violation	0	0	0	0
Total Group "A"	29	8	4	1

Total Offenses - 5 year trend



	Arrests	
Group "B" Arrests	Adult	Juvenile
Bad Checks	0	0
Curfew/Vagrancy	0	0
Disorderly Conduct	0	0
DUI	0	0
Drunkenness	0	0
Family Offense-nonviolent	0	0
Liquor Law Violation	0	0
Peeping Tom	0	0
Runaways	0	0
Trespass	0	0
All Other Offenses	1	1
Total Group "B"	1	1

Agency/County Information

page 212

2008 Crime In Idaho

Pinehurst Police Department

Population: 1,544 County: Shoshone

Offense Overview

Offense total	33
■ % change from 2007	3.1
● # of cleared offenses	3

Percent cleared 9.1

■ Group "A" Crime Rate per 100,000 population 2137.3

 Summary based reporting crime rate per 100,000 population is calculated for other state crime comparisons only.
 971.5

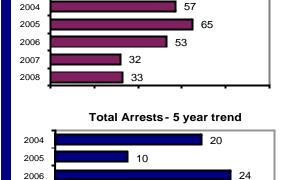
Arrest Overview

Arrest total	7
% change from 2007	-70.8
Adult arrest total	6
Juvenile arrest total	1

Arrest Rate per 100,000 population 453.4

	Offe	enses	Arre	ests
Group "A" Offenses	# Reported	# Cleared	Adult	Juvenile
Murder	0	0	0	0
Negligent Manslaughter	0	0	0	0
Forcible Rape	0	0	0	0
Robbery	0	0	0	0
Aggravated Assault	0	0	0	0
Burglary	1	0	0	0
Larceny	11	1	0	0
Motor Vehicle Theft	3	0	0	0
Arson	0	0	0	0
Simple Assault	3	0	0	0
Intimidation	0	0	0	0
Bribery	0	0	0	0
Counterfeiting/Forgery	0	0	0	0
Vandalism	2	0	0	0
Drug/Narcotics	1	0	0	0
Drug Equipment	3	1	1	0
Embezzlement	0	0	0	0
Extortion/Blackmail	0	0	0	0
Fraud	7	0	0	0
Gambling	0	0	0	0
Kidnapping	0	0	0	0
Pornography	1	0	0	0
Prostitution	0	0	0	0
Forcible Sodomy	0	0	0	0
Sexual Assault w/Object	0	0	0	0
Forcible Fondling	1	1	0	1
Incest	0	0	0	0
Statutory Rape	0	0	0	0
Stolen Property	0	0	0	0
Weapon Law Violation	0	0	0	0
Total Group "A"	33	3	1	1

Total Offenses - 5 year trend



0.00p = 700to	,
Bad Checks	
Curfew/Vagrancy	
Disorderly Conduct	
DUI	
Drunkenness	
Family Offense-nonviolent	
Liquor Law Violation	
Peeping Tom	
Runaways	
Trespass	
All Other Offenses	
Total Group "B"	
•	

Group "B" Arrests

Agency/County Information

2007 2008

page 213

2008 Crime In Idaho

Arrests

Adult Juvenile

0

0

0

0

0

0

0

0

0

0

0

0

0

0

Shoshone County Sheriff

Population: 7,575 County: Shoshone

Incomplete Reporting

Offense Overview

Offense total 212
 ♦ % change from 2007 -49.8

• # of cleared offenses 96

Percent cleared 45.3

Group "A" Crime Rate per 100,000 population 2798.7

 Summary based reporting crime rate per 100,000 population is calculated for other state crime comparisons only.

Arrest Overview

2004

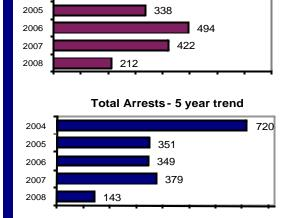
Arrest total
% change from 2007
Adult arrest total
Juvenile arrest total
13

- caverine arrest total

Arrest Rate per 100,000 population 1887.8

	Offe	enses	Arre	ests
Group "A" Offenses	# Reported	# Cleared	Adult	Juvenile
Murder	0	0	0	0
Negligent Manslaughter	0	0	0	0
Forcible Rape	3	2	1	0
Robbery	0	0	0	0
Aggravated Assault	5	3	2	0
Burglary	11	1	1	0
Larceny	32	8	6	0
Motor Vehicle Theft	8	0	0	0
Arson	1	0	0	0
Simple Assault	49	27	15	1
Intimidation	14	11	8	0
Bribery	0	0	0	0
Counterfeiting/Forgery	2	2	1	0
Vandalism	22	3	2	0
Drug/Narcotics	20	16	13	0
Drug Equipment	21	17	5	0
Embezzlement	0	0	0	0
Extortion/Blackmail	0	0	0	0
Fraud	12	0	0	0
Gambling	0	0	0	0
Kidnapping	1	0	0	0
Pornography	0	0	0	0
Prostitution	0	0	0	0
Forcible Sodomy	0	0	0	0
Sexual Assault w/Object	0	0	0	0
Forcible Fondling	7	4	1	1
Incest	0	0	0	0
Statutory Rape	0	0	0	0
Stolen Property	0	0	0	0
Weapon Law Violation	4	2	0	0
Total Group "A"	212	96	55	2

Total Offenses - 5 year trend



	Arrests	
Group "B" Arrests	Adult	Juvenile
Bad Checks	0	0
Curfew/Vagrancy	0	0
Disorderly Conduct	1	0
DUI	30	0
Drunkenness	1	0
Family Offense-nonviolent	0	0
Liquor Law Violation	5	6
Peeping Tom	0	0
Runaways	0	1
Trespass	0	0
All Other Offenses	38	4
Total Group "B"	75	11

Agency/County Information

page 214

2008 Crime In Idaho

Shoshone County Total

Population: 12,700 County: Shoshone

Offense Overview

Offense total	465
	-37.2
# of cleared offenses	170
Percent cleared	36.6

- Group "A" Crime Rate per 100,000 population 3661.4
- Summary based reporting crime rate per 100,000 population is calculated for other state crime comparisons only.

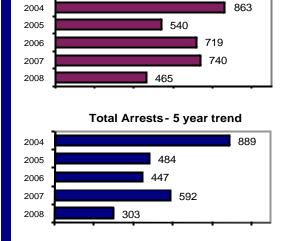
Arrest Overview

Allost Overview	
Arrest total	303
% change from 2007	-48.8
Adult arrest total	266
 Juvenile arrest total 	37
Arrest Data nor	

Arrest Rate per 100,000 population 2385.8

	Offenses		Arrests	
Group "A" Offenses	# Reported	# Cleared	Adult	Juvenile
Murder	0	0	0	0
Negligent Manslaughter	0	0	0	0
Forcible Rape	5	2	1	0
Robbery	0	0	0	0
Aggravated Assault	7	4	3	0
Burglary	26	4	3	2
Larceny	106	16	11	4
Motor Vehicle Theft	15	0	0	0
Arson	2	1	1	0
Simple Assault	107	63	34	3
Intimidation	25	17	14	0
Bribery	0	0	0	0
Counterfeiting/Forgery	2	2	1	0
Vandalism	65	4	3	0
Drug/Narcotics	34	26	21	0
Drug Equipment	32	23	9	0
Embezzlement	0	0	0	0
Extortion/Blackmail	0	0	0	0
Fraud	23	0	0	0
Gambling	0	0	0	0
Kidnapping	1	0	0	0
Pornography	1	0	0	0
Prostitution	0	0	0	0
Forcible Sodomy	0	0	0	0
Sexual Assault w/Object	0	0	0	0
Forcible Fondling	9	5	1	2
Incest	0	0	0	0
Statutory Rape	0	0	0	0
Stolen Property	0	0	0	0
Weapon Law Violation	5	3	0	0
Total Group "A"	465	170	102	11

Total Offenses - 5 year trend



	Arrests		
Group "B" Arrests	Adult	Juvenile	
Bad Checks	0	0	
Curfew/Vagrancy	0	1	
Disorderly Conduct	5	0	
DUI	60	1	
Drunkenness	3	0	
Family Offense-nonviolent	0	0	
Liquor Law Violation	23	14	
Peeping Tom	0	0	
Runaways	0	1	
Trespass	1	0	
All Other Offenses	72	9	
Total Group "B"	164	26	

Agency/County Information

page 215

2008 Crime In Idaho