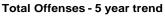
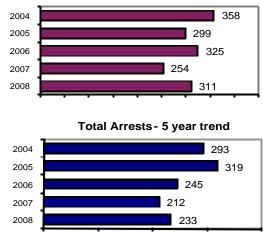
Buhl Police Department

Population: 4,044 County: Twin Falls

| | D upu | | | | ,. | |
|---|--------------|-------------------------|------------|-----------|-------|----------|
| | | | Offe | enses | Arre | ests |
| | | Group "A" Offenses | # Reported | # Cleared | Adult | Juvenile |
| | | Murder | 0 | 0 | 0 | 0 |
| Offense Overview | | Negligent Manslaughter | 0 | 0 | 0 | 0 |
| Offense total | 311 | Forcible Rape | 1 | 0 | 0 | 0 |
| % change from 2007 | 22.4 | Robbery | 0 | 0 | 0 | 0 |
| # of cleared offenses | 104 | Aggravated Assault | 7 | 6 | 2 | 3 |
| Percent cleared | 33.4 | Burglary | 24 | 7 | 2 | 5 |
| | | Larceny | 92 | 17 | 5 | 13 |
| Group "A" Crime Rate | | Motor Vehicle Theft | 5 | 0 | 0 | 0 |
| per 100,000 population | 7690.4 | Arson | 0 | 0 | 0 | 0 |
| | | Simple Assault | 20 | 18 | 4 | 8 |
| Summary based reporting | g | Intimidation | 1 | 1 | 1 | 0 |
| crime rate per 100,000 | | Bribery | 0 | 0 | 0 | 0 |
| population is calculated | | Counterfeiting/Forgery | 12 | 2 | 2 | 0 |
| for other state crime | | Vandalism | 104 | 18 | 6 | 8 |
| comparisons only. | 3189.9 | Drug/Narcotics | 14 | 13 | 8 | 2 |
| | | Drug Equipment | 16 | 15 | 4 | 2 |
| | | Embezzlement | 1 | 1 | 0 | 0 |
| | | Extortion/Blackmail | 0 | 0 | 0 | 0 |
| Arrest Overview | | Fraud | 7 | 1 | 1 | 0 |
| Arrest total | 233 | Gambling | 0 | 0 | 0 | 0 |
| % change from 2007 | 9.9 | Kidnapping | 1 | 0 | 0 | 0 |
| Adult arrest total | 129 | Pornography | 0 | 0 | 0 | 0 |
| Juvenile arrest total | 104 | Prostitution | 0 | 0 | 0 | 0 |
| | | Forcible Sodomy | 0 | 0 | 0 | 0 |
| Arrest Rate per | | Sexual Assault w/Object | 0 | 0 | 0 | 0 |
| 100,000 population | 5761.6 | Forcible Fondling | 1 | 0 | 0 | 0 |
| | | Incest | 0 | 0 | 0 | 0 |
| | | Statutory Rape | 0 | 0 | 0 | 0 |
| | | Stolen Property | 2 | 2 | 1 | 0 |
| | | Weapon Law Violation | 3 | 3 | 3 | 0 |
| | | Total Group "A" | 311 | 104 | 39 | 41 |
| | | | | | | |





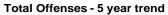
Agency/County Information

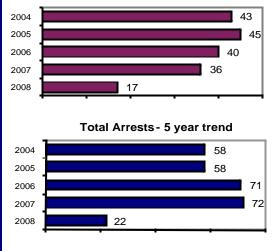
| | Arrests | | |
|---------------------------|---------|----------|--|
| Group "B" Arrests | Adult | Juvenile | |
| Bad Checks | 1 | 0 | |
| Curfew/Vagrancy | 0 | 0 | |
| Disorderly Conduct | 0 | 1 | |
| DUI | 18 | 1 | |
| Drunkenness | 0 | 0 | |
| Family Offense-nonviolent | 0 | 0 | |
| Liquor Law Violation | 13 | 6 | |
| Peeping Tom | 0 | 0 | |
| Runaways | 0 | 32 | |
| Trespass | 2 | 0 | |
| All Other Offenses | 56 | 23 | |
| Total Group "B" | 90 | 63 | |

Filer Police Department

Population: 2,050 County: Twin Falls

| Incomplete Repo | rting | | Offenses | | Arrests | |
|---|--------|-------------------------|------------|-----------|---------|----------|
| | | Group "A" Offenses | # Reported | # Cleared | Adult | Juvenile |
| | | Murder | 0 | 0 | 0 | 0 |
| Offense Overview | | Negligent Manslaughter | 0 | 0 | 0 | 0 |
| Offense total | 17 | Forcible Rape | 1 | 1 | 1 | 0 |
| % change from 2007 | -52.8 | Robbery | 0 | 0 | 0 | 0 |
| # of cleared offenses | 9 | Aggravated Assault | 0 | 0 | 0 | 0 |
| Percent cleared | 52.9 | Burglary | 0 | 0 | 0 | 0 |
| | | Larceny | 4 | 1 | 0 | 1 |
| Group "A" Crime Rate | | Motor Vehicle Theft | 1 | 0 | 0 | 0 |
| per 100,000 population | 829.3 | Arson | 0 | 0 | 0 | 0 |
| | | Simple Assault | 4 | 4 | 0 | 3 |
| Summary based reportir | ng | Intimidation | 0 | 0 | 0 | 0 |
| crime rate per 100,000 | | Bribery | 0 | 0 | 0 | 0 |
| population is calculated | | Counterfeiting/Forgery | 0 | 0 | 0 | 0 |
| for other state crime | | Vandalism | 4 | 1 | 0 | 0 |
| comparisons only. | 292.7 | Drug/Narcotics | 0 | 0 | 0 | 0 |
| | | Drug Equipment | 1 | 1 | 1 | 0 |
| | | Embezzlement | 0 | 0 | 0 | 0 |
| | | Extortion/Blackmail | 0 | 0 | 0 | 0 |
| Arrest Overview | | Fraud | 1 | 0 | 0 | 0 |
| Arrest total | 22 | Gambling | 0 | 0 | 0 | 0 |
| % change from 2007 | -69.4 | Kidnapping | 0 | 0 | 0 | 0 |
| Adult arrest total | 12 | Pornography | 0 | 0 | 0 | 0 |
| Juvenile arrest total | 10 | Prostitution | 0 | 0 | 0 | 0 |
| | | Forcible Sodomy | 0 | 0 | 0 | 0 |
| Arrest Rate per | | Sexual Assault w/Object | 0 | 0 | 0 | 0 |
| 100,000 population | 1073.2 | Forcible Fondling | 0 | 0 | 0 | 0 |
| | | Incest | 0 | 0 | 0 | 0 |
| | | Statutory Rape | 0 | 0 | 0 | 0 |
| | | Stolen Property | 0 | 0 | 0 | 0 |
| | | Weapon Law Violation | 1 | 1 | 1 | 0 |
| | | Total Group "A" | 17 | 9 | 3 | 4 |





Agency/County Information

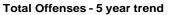
| | Arrests | | |
|---------------------------|---------|----------|--|
| Group "B" Arrests | Adult | Juvenile | |
| Bad Checks | 0 | 0 | |
| Curfew/Vagrancy | 0 | 0 | |
| Disorderly Conduct | 0 | 0 | |
| DUI | 5 | 0 | |
| Drunkenness | 0 | 0 | |
| Family Offense-nonviolent | 0 | 0 | |
| Liquor Law Violation | 2 | 2 | |
| Peeping Tom | 0 | 0 | |
| Runaways | 0 | 0 | |
| Trespass | 1 | 0 | |
| All Other Offenses | 1 | 4 | |
| Total Group "B" | 9 | 6 | |

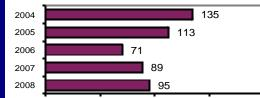
| Agency | 2008 | Crime | Report |
|--------|------|-------|---------------|
|--------|------|-------|---------------|

Kimberly Police Department


Population: 3,065 County: Twin Falls

| | 01100 | 2 opui unione | | | , | |
|---|--------|-------------------------|------------|-----------|-------|----------|
| | | | Offe | enses | Arre | ests |
| | | Group "A" Offenses | # Reported | # Cleared | Adult | Juvenile |
| | | Murder | 0 | 0 | 0 | 0 |
| Offense Overview | | Negligent Manslaughter | 0 | 0 | 0 | 0 |
| Offense total | 95 | Forcible Rape | 0 | 0 | 0 | 0 |
| % change from 2007 | 6.7 | Robbery | 0 | 0 | 0 | 0 |
| # of cleared offenses | 60 | Aggravated Assault | 7 | 7 | 3 | 2 |
| Percent cleared | 63.2 | Burglary | 14 | 6 | 2 | 3 |
| | | Larceny | 29 | 16 | 5 | 15 |
| Group "A" Crime Rate | | Motor Vehicle Theft | 1 | 0 | 0 | 0 |
| per 100,000 population | 3099.5 | Arson | 0 | 0 | 0 | 0 |
| | | Simple Assault | 15 | 12 | 7 | 4 |
| Summary based reporting | ng | Intimidation | 0 | 0 | 0 | 0 |
| crime rate per 100,000 | | Bribery | 0 | 0 | 0 | 0 |
| population is calculated | | Counterfeiting/Forgery | 0 | 0 | 0 | 0 |
| for other state crime | | Vandalism | 13 | 5 | 1 | 2 |
| comparisons only. | 1663.9 | Drug/Narcotics | 2 | 2 | 1 | 1 |
| | | Drug Equipment | 3 | 3 | 2 | 0 |
| | | Embezzlement | 0 | 0 | 0 | 0 |
| | | Extortion/Blackmail | 0 | 0 | 0 | 0 |
| Arrest Overview | | Fraud | 2 | 2 | 0 | 0 |
| Arrest total | 123 | Gambling | 0 | 0 | 0 | 0 |
| % change from 2007 | -2.4 | Kidnapping | 0 | 0 | 0 | 0 |
| Adult arrest total | 71 | Pornography | 0 | 0 | 0 | 0 |
| Juvenile arrest total | 52 | Prostitution | 0 | 0 | 0 | 0 |
| | | Forcible Sodomy | 0 | 0 | 0 | 0 |
| Arrest Rate per | | Sexual Assault w/Object | 0 | 0 | 0 | 0 |
| 100,000 population | 4013.1 | Forcible Fondling | 6 | 4 | 1 | 1 |
| | | Incest | 0 | 0 | 0 | 0 |
| | | Statutory Rape | 0 | 0 | 0 | 0 |
| | | Stolen Property | 0 | 0 | 0 | 0 |
| | | Weapon Law Violation | 3 | 3 | 0 | 1 |
| | | Total Group "A" | 95 | 60 | 22 | 29 |





Total Arrests - 5 year trend



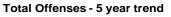
| Agency/ | County | Information |
|---------|--------|-------------|
|---------|--------|-------------|

| | Arrests | | |
|---------------------------|---------|----------|--|
| Group "B" Arrests | Adult | Juvenile | |
| Bad Checks | 0 | 0 | |
| Curfew/Vagrancy | 0 | 1 | |
| Disorderly Conduct | 1 | 0 | |
| DUI | 20 | 1 | |
| Drunkenness | 0 | 0 | |
| Family Offense-nonviolent | 0 | 0 | |
| Liquor Law Violation | 1 | 5 | |
| Peeping Tom | 0 | 0 | |
| Runaways | 0 | 1 | |
| Trespass | 0 | 0 | |
| All Other Offenses | 27 | 15 | |
| Total Group "B" | 49 | 23 | |

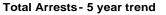
Twin Falls Police Department


Population: 42,417 County: Twin Falls

| | onec | Department | | 000 | incy. | winn and |
|---|--------|-------------------------|------------|-----------|-------|----------|
| | | | Offe | enses | Arre | ests |
| | | Group "A" Offenses | # Reported | # Cleared | Adult | Juvenile |
| | | Murder | 1 | 1 | 1 | 0 |
| Offense Overview | | Negligent Manslaughter | 1 | 1 | 2 | 0 |
| Offense total | 3,933 | Forcible Rape | 26 | 10 | 1 | 0 |
| % change from 2007 | 2.4 | Robbery | 11 | 5 | 5 | 0 |
| # of cleared offenses | 1,776 | Aggravated Assault | 103 | 68 | 37 | 4 |
| Percent cleared | 45.2 | Burglary | 279 | 40 | 18 | 4 |
| | | Larceny | 1,218 | 377 | 213 | 157 |
| Group "A" Crime Rate | | Motor Vehicle Theft | 79 | 13 | 0 | 1 |
| per 100,000 population | 9272.2 | Arson | 14 | 4 | 1 | 5 |
| | | Simple Assault | 621 | 425 | 104 | 19 |
| Summary based reporting | ng | Intimidation | 92 | 48 | 9 | 3 |
| crime rate per 100,000 | | Bribery | 0 | 0 | 0 | 0 |
| population is calculated | | Counterfeiting/Forgery | 78 | 21 | 7 | 0 |
| for other state crime | | Vandalism | 540 | 97 | 27 | 35 |
| comparisons only. | 4080.9 | Drug/Narcotics | 325 | 293 | 286 | 25 |
| | | Drug Equipment | 252 | 232 | 114 | 15 |
| | | Embezzlement | 9 | 1 | 1 | 0 |
| | | Extortion/Blackmail | 1 | 0 | 0 | 0 |
| Arrest Overview | | Fraud | 118 | 38 | 8 | 0 |
| Arrest total | 2,362 | Gambling | 0 | 0 | 0 | 0 |
| % change from 2007 | 13.6 | Kidnapping | 16 | 10 | 3 | 1 |
| Adult arrest total | 1,885 | Pornography | 11 | 3 | 0 | 0 |
| Juvenile arrest total | 477 | Prostitution | 1 | 0 | 0 | 0 |
| | | Forcible Sodomy | 0 | 0 | 0 | 0 |
| Arrest Rate per | | Sexual Assault w/Object | 1 | 1 | 0 | 0 |
| 100,000 population | 5568.5 | Forcible Fondling | 48 | 29 | 15 | 3 |
| | | Incest | 0 | 0 | 0 | 0 |
| | | Statutory Rape | 12 | 7 | 0 | 0 |
| | | Stolen Property | 30 | 15 | 4 | 7 |
| | | Weapon Law Violation | 46 | 37 | 17 | 3 |
| | | Total Group "A" | 3,933 | 1,776 | 873 | 282 |









| Agency/ | 'County | Information |
|---------|---------|-------------|
|---------|---------|-------------|

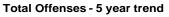
| | Arrests | | |
|---------------------------|---------|----------|--|
| Group "B" Arrests | Adult | Juvenile | |
| Bad Checks | 7 | 0 | |
| Curfew/Vagrancy | 1 | 22 | |
| Disorderly Conduct | 22 | 10 | |
| DUI | 361 | 8 | |
| Drunkenness | 2 | 0 | |
| Family Offense-nonviolent | 15 | 3 | |
| Liquor Law Violation | 83 | 41 | |
| Peeping Tom | 0 | 0 | |
| Runaways | 0 | 46 | |
| Trespass | 8 | 4 | |
| All Other Offenses | 513 | 61 | |
| Total Group "B" | 1,012 | 195 | |

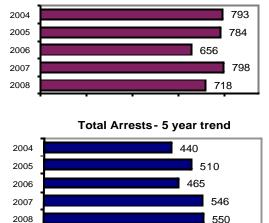
page 220

Twin Falls County Sheriff

Population: 22,469 County: Twin Falls

| | \checkmark | | 0# | enses | ٨٣٣ | acto |
|--|--------------|-------------------------|------------|-----------|-------|----------|
| | | | . | | | ests |
| | | Group "A" Offenses | # Reported | # Cleared | Adult | Juvenile |
| | | Murder | 0 | 0 | 0 | 0 |
| Offense Overview | = 1 0 | Negligent Manslaughter | 0 | 0 | 0 | 0 |
| Offense total | 718 | Forcible Rape | 4 | 0 | 0 | 0 |
| % change from 2007 | -10.0 | Robbery | 0 | 0 | 0 | 0 |
| # of cleared offenses | 303 | Aggravated Assault | 38 | 35 | 24 | 3 |
| Percent cleared | 42.2 | Burglary | 110 | 11 | 8 | 9 |
| | | Larceny | 137 | 12 | 14 | 3 |
| Group "A" Crime Rate | | Motor Vehicle Theft | 36 | 15 | 0 | 2 |
| per 100,000 population | 3195.5 | Arson | 3 | 0 | 0 | 0 |
| | | Simple Assault | 82 | 60 | 40 | 2 |
| Summary based reportir | ng | Intimidation | 19 | 6 | 1 | 0 |
| crime rate per 100,000 | | Bribery | 0 | 0 | 0 | 0 |
| population is calculated | | Counterfeiting/Forgery | 4 | 1 | 0 | 0 |
| for other state crime | | Vandalism | 89 | 18 | 7 | 5 |
| comparisons only. | 1459.8 | Drug/Narcotics | 68 | 62 | 70 | 5 |
| | | Drug Equipment | 58 | 56 | 8 | 0 |
| | | Embezzlement | 1 | 0 | 0 | 0 |
| | | Extortion/Blackmail | 1 | 0 | 0 | 0 |
| Arrest Overview | | Fraud | 25 | 4 | 3 | 0 |
| Arrest total | 550 | Gambling | 0 | 0 | 0 | 0 |
| % change from 2007 | 0.7 | Kidnapping | 3 | 3 | 0 | 0 |
| Adult arrest total | 476 | Pornography | 2 | 1 | 1 | 0 |
| Juvenile arrest total | 74 | Prostitution | 1 | 1 | 2 | 0 |
| | | Forcible Sodomy | 0 | 0 | 0 | 0 |
| Arrest Rate per | | Sexual Assault w/Object | 0 | 0 | 0 | 0 |
| 100,000 population | 2447.8 | Forcible Fondling | 14 | 4 | 2 | 1 |
| | - | Incest | 0 | 0 | 0 | 0 |
| | | Statutory Rape | 3 | 0 | 0 | 0 |
| | | Stolen Property | 9 | 7 | 3 | 4 |
| | | Weapon Law Violation | 11 | 7 | 3 | 0 |
| | | Total Group "A" | 718 | 303 | 186 | 34 |
| | | | | | | |





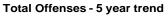
Agency/County Information

| | Arrests | | |
|---------------------------|---------|----------|--|
| Group "B" Arrests | Adult | Juvenile | |
| Bad Checks | 2 | 0 | |
| Curfew/Vagrancy | 0 | 0 | |
| Disorderly Conduct | 8 | 0 | |
| DUI | 137 | 2 | |
| Drunkenness | 0 | 0 | |
| Family Offense-nonviolent | 4 | 1 | |
| Liquor Law Violation | 43 | 20 | |
| Peeping Tom | 1 | 0 | |
| Runaways | 0 | 3 | |
| Trespass | 7 | 0 | |
| All Other Offenses | 88 | 14 | |
| Total Group "B" | 290 | 40 | |

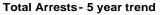
Twin Falls County Total


Population: 74,045 County: Twin Falls

| | | . | | | 1 | |
|---|--------|-------------------------|------------|-----------|---------|----------|
| | | | Offe | enses | Arrests | |
| | | Group "A" Offenses | # Reported | # Cleared | Adult | Juvenile |
| | | Murder | 1 | 1 | 1 | 0 |
| Offense Overview | | Negligent Manslaughter | 1 | 1 | 2 | 0 |
| Offense total | 5,074 | Forcible Rape | 32 | 11 | 2 | 0 |
| % change from 2007 | 1.1 | Robbery | 11 | 5 | 5 | 0 |
| # of cleared offenses | 2,252 | Aggravated Assault | 155 | 116 | 66 | 12 |
| Percent cleared | 44.4 | Burglary | 427 | 64 | 30 | 21 |
| | | Larceny | 1,480 | 423 | 237 | 189 |
| Group "A" Crime Rate | | Motor Vehicle Theft | 122 | 28 | 0 | 3 |
| per 100,000 population | 6852.6 | Arson | 17 | 4 | 1 | 5 |
| | | Simple Assault | 742 | 519 | 155 | 36 |
| Summary based reportir | ng | Intimidation | 112 | 55 | 11 | 3 |
| crime rate per 100,000 | | Bribery | 0 | 0 | 0 | 0 |
| population is calculated | | Counterfeiting/Forgery | 94 | 24 | 9 | 0 |
| for other state crime | | Vandalism | 750 | 139 | 41 | 50 |
| comparisons only. | 3031.9 | Drug/Narcotics | 409 | 370 | 365 | 33 |
| | | Drug Equipment | 330 | 307 | 129 | 17 |
| | | Embezzlement | 11 | 2 | 1 | 0 |
| | | Extortion/Blackmail | 2 | 0 | 0 | 0 |
| Arrest Overview | | Fraud | 153 | 45 | 12 | 0 |
| Arrest total | 3,290 | Gambling | 0 | 0 | 0 | 0 |
| % change from 2007 | 8.4 | Kidnapping | 20 | 13 | 3 | 1 |
| Adult arrest total | 2,573 | Pornography | 13 | 4 | 1 | 0 |
| Juvenile arrest total | 717 | Prostitution | 2 | 1 | 2 | 0 |
| | | Forcible Sodomy | 0 | 0 | 0 | 0 |
| Arrest Rate per | | Sexual Assault w/Object | 1 | 1 | 0 | 0 |
| 100,000 population | 4443.2 | Forcible Fondling | 69 | 37 | 18 | 5 |
| | | Incest | 0 | 0 | 0 | 0 |
| | | Statutory Rape | 15 | 7 | 0 | 0 |
| | | Stolen Property | 41 | 24 | 8 | 11 |
| | | Weapon Law Violation | 64 | 51 | 24 | 4 |
| | | Total Group "A" | 5,074 | 2,252 | 1,123 | 390 |









| Agency/ | 'County | Information |
|---------|---------|-------------|
|---------|---------|-------------|

| | Arrests | | |
|---------------------------|---------|----------|--|
| Group "B" Arrests | Adult | Juvenile | |
| Bad Checks | 10 | 0 | |
| Curfew/Vagrancy | 1 | 23 | |
| Disorderly Conduct | 31 | 11 | |
| DUI | 541 | 12 | |
| Drunkenness | 2 | 0 | |
| Family Offense-nonviolent | 19 | 4 | |
| Liquor Law Violation | 142 | 74 | |
| Peeping Tom | 1 | 0 | |
| Runaways | 0 | 82 | |
| Trespass | 18 | 4 | |
| All Other Offenses | 685 | 117 | |
| Total Group "B" | 1,450 | 327 | |

page 222