Agency 2009 Crime Report

Montpelier Police Department

Population: 2,313 County: Bear Lake

Offense	Overview

 Offense total 	169
% change from 2008	11.9
• # of cleared offenses	53
 Percent cleared 	31 4

- Group "A" Crime Rate per 100,000 population 7306.5
- Summary based reporting crime rate per 100,000 population is calculated for other state crime comparisons only.
 3026.4

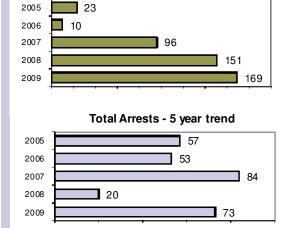
Arrest Overview

 Arrest total 	73
% change from 2008	265.0
 Adult arrest total 	68
 Juvenile arrest total 	5

• Arrest Rate per 100,000 population 3156.1

-	O#-	,,,,,,,,,,,,,,,,,,,,,,,,,,,,,,,,,,,,,,	۸	aata
O	Offenses		Arre	
Group "A" Offenses	# Reported	# Cleared	Adult	Juvenile
Murder	0	0	0	0
Negligent Manslaughter	0	0	0	0
Forcible Rape	2	0	0	0
Robbery	0	0	0	0
Aggravated Assault	6	4	4	0
Burglary	9	1	1	0
Larceny	50	5	2	1
Motor Vehicle Theft	3	0	0	0
Arson	0	0	0	0
Simple Assault	29	19	12	0
Intimidation	7	3	3	0
Bribery	0	0	0	0
Counterfeiting/Forgery	1	0	0	0
Vandalism	27	3	1	1
Drug/Narcotics	7	6	4	0
Drug Equipment	9	4	1	0
Embezzlement	0	0	0	0
Extortion/Blackmail	0	0	0	0
Fraud	16	7	5	0
Gambling	0	0	0	0
Kidnapping	0	0	0	0
Pornography	0	0	0	0
Prostitution	0	0	0	0
Forcible Sodomy	0	0	0	0
Sexual Assault w/Object	0	0	0	0
Forcible Fondling	1	0	0	0
Incest	0	0	0	0
Statutory Rape	1	0	0	0
Stolen Property	1	1	1	0
Weapon Law Violation	0	0	0	0
Total Group "A"	169	53	34	2

Total Offenses - 5 year trend



	Arrests	
Group "B" Arrests	Adult	Juvenile
Bad Checks	0	0
Curfew/Vagrancy	0	0
Disorderly Conduct	5	0
DUI	17	0
Drunkenness	0	0
Family Offense-nonviolent	0	0
Liquor Law Violation	4	3
Peeping Tom	0	0
Runaways	0	0
Trespass	0	0
All Other Offenses	8	0
Total Group "B"	34	3

Agency 2009 Crime Report

Bear Lake County Sheriff

Population: 3,395 County: Bear Lake

38
-51.3
9
23.7

- Group "A" Crime Rate per 100,000 population 1119.3
- Summary based reporting crime rate per 100,000 population is calculated for other state crime comparisons only.

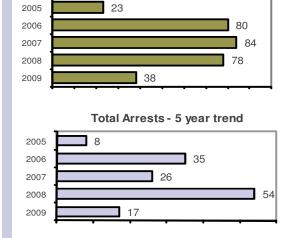
Arrest Overview

 Arrest total 	17
% change from 2008	-68.5
 Adult arrest total 	13
 Juvenile arrest total 	4

Arrest Rate per 100,000 population 500.7

	Offenses		Arrests	
Group "A" Offenses	# Reported	# Cleared	Adult	Juvenile
Murder	0	0	0	0
Negligent Manslaughter	0	0	0	0
Forcible Rape	0	0	0	0
Robbery	0	0	0	0
Aggravated Assault	1	1	1	0
Burglary	3	0	0	0
Larceny	9	0	0	0
Motor Vehicle Theft	1	0	0	0
Arson	0	0	0	0
Simple Assault	14	7	2	1
Intimidation	0	0	0	0
Bribery	0	0	0	0
Counterfeiting/Forgery	0	0	0	0
Vandalism	6	0	0	0
Drug/Narcotics	0	0	0	0
Drug Equipment	0	0	0	0
Embezzlement	1	0	0	0
Extortion/Blackmail	0	0	0	0
Fraud	1	0	0	0
Gambling	0	0	0	0
Kidnapping	0	0	0	0
Pornography	0	0	0	0
Prostitution	0	0	0	0
Forcible Sodomy	0	0	0	0
Sexual Assault w/Object	0	0	0	0
Forcible Fondling	1	0	0	0
Incest	0	0	0	0
Statutory Rape	0	0	0	0
Stolen Property	0	0	0	0
Weapon Law Violation	1	1	0	0
Total Group "A"	38	9	3	1

Total Offenses - 5 year trend



	Arrests	
Group "B" Arrests	Adult	Juvenile
Bad Checks	0	0
Curfew/Vagrancy	0	0
Disorderly Conduct	0	0
DUI	2	0
Drunkenness	0	0
Family Offense-nonviolent	0	0
Liquor Law Violation	6	3
Peeping Tom	0	0
Runaways	0	0
Trespass	2	0
All Other Offenses	0	0
Total Group "B"	10	3

Agency 2009 Crime Report

Bear Lake County Total

Population: 5,708 County: Bear Lake

Offense Overview

 Offense total 	207
% change from 2008	-9.6
• # of cleared offenses	62
Percent cleared	30.0

- Group "A" Crime Rate per 100,000 population 3626.5
- Summary based reporting crime rate per 100,000 population is calculated for other state crime comparisons only.

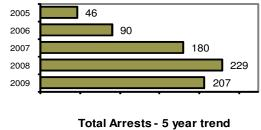
Arrest Overview

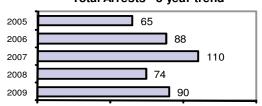
Arrest total	90
% change from 2008	21.6
 Adult arrest total 	81
 Juvenile arrest total 	9

Arrest Rate per 100,000 population 1576.7

	Offenses		Arrests	
Group "A" Offenses	# Reported	# Cleared	Adult	Juvenile
Murder	0	0	0	0
Negligent Manslaughter	0	0	0	0
Forcible Rape	2	0	0	0
Robbery	0	0	0	0
Aggravated Assault	7	5	5	0
Burglary	12	1	1	0
Larceny	59	5	2	1
Motor Vehicle Theft	4	0	0	0
Arson	0	0	0	0
Simple Assault	43	26	14	1
Intimidation	7	3	3	0
Bribery	0	0	0	0
Counterfeiting/Forgery	1	0	0	0
Vandalism	33	3	1	1
Drug/Narcotics	7	6	4	0
Drug Equipment	9	4	1	0
Embezzlement	1	0	0	0
Extortion/Blackmail	0	0	0	0
Fraud	17	7	5	0
Gambling	0	0	0	0
Kidnapping	0	0	0	0
Pornography	0	0	0	0
Prostitution	0	0	0	0
Forcible Sodomy	0	0	0	0
Sexual Assault w/Object	0	0	0	0
Forcible Fondling	2	0	0	0
Incest	0	0	0	0
Statutory Rape	1	0	0	0
Stolen Property	1	1	1	0
Weapon Law Violation	1	1	0	0
Total Group "A"	207	62	37	3

Total Offenses - 5 year trend





	Arrests	
Group "B" Arrests	Adult	Juvenile
Bad Checks	0	0
Curfew/Vagrancy	0	0
Disorderly Conduct	5	0
DUI	19	0
Drunkenness	0	0
Family Offense-nonviolent	0	0
Liquor Law Violation	10	6
Peeping Tom	0	0
Runaways	0	0
Trespass	2	0
All Other Offenses	8	0
Total Group "B"	44	6