Agency 2009 Crime Report

St. Maries Police Department

Population: 2,642 County: Benewah

Offense Overview

 Offense total 	114
% change from 2008	-37.0
• # of cleared offenses	85
 Percent cleared 	74.6

- Group "A" Crime Rate per 100,000 population 4314.9
- Summary based reporting crime rate per 100,000 population is calculated for other state crime comparisons only.

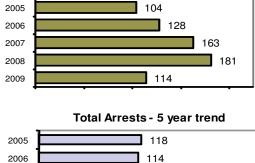
Arrest Overview

rrest total	191
6 change from 2008	-3.0
dult arrest total	170
uvenile arrest total	21
uvenile arrest total	2

Arrest Rate per 100,000 population 7229.4

	Offe	nses	Arre	ests
Group "A" Offenses	# Reported	# Cleared	Adult	Juvenile
Murder	0	0	0	0
Negligent Manslaughter	0	0	0	0
Forcible Rape	1	0	0	0
Robbery	0	0	0	0
Aggravated Assault	8	6	5	0
Burglary	7	1	0	2
Larceny	19	9	6	1
Motor Vehicle Theft	5	1	1	0
Arson	1	0	0	0
Simple Assault	10	8	5	0
Intimidation	2	2	0	0
Bribery	0	0	0	0
Counterfeiting/Forgery	0	0	0	0
Vandalism	9	8	5	0
Drug/Narcotics	18	18	17	1
Drug Equipment	20	20	5	0
Embezzlement	2	2	0	2
Extortion/Blackmail	0	0	0	0
Fraud	4	2	1	0
Gambling	0	0	0	0
Kidnapping	0	0	0	0
Pornography	0	0	0	0
Prostitution	0	0	0	0
Forcible Sodomy	0	0	0	0
Sexual Assault w/Object	0	0	1	0
Forcible Fondling	1	1	1	0
Incest	0	0	0	0
Statutory Rape	6	6	2	0
Stolen Property	0	0	0	0
Weapon Law Violation	1	1	0	0
Total Group "A"	114	85	49	6

Total Offenses - 5 year trend





	Arrests		
Group "B" Arrests	Adult	Juvenile	
Bad Checks	2	0	
Curfew/Vagrancy	1	1	
Disorderly Conduct	1	0	
DUI	48	0	
Drunkenness	0	0	
Family Offense-nonviolent	0	0	
Liquor Law Violation	28	11	
Peeping Tom	0	0	
Runaways	0	0	
Trespass	1	0	
All Other Offenses	40	3	
Total Group "B"	121	15	

Agency 2009 Crime Report

Benewah County Sheriff

Population: 6,690 County: Benewah

Offense Overview	
 Offense total 	142
% change from 2008	7.6
# of cleared offenses	100
Percent cleared	0.0
Group "A" Crime Bate	

• Group "A" Crime Rate per 100,000 population 2122.6

 Summary based reporting crime rate per 100,000 population is calculated for other state crime comparisons only.

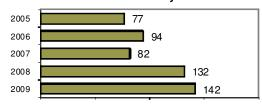
Arrest Overview

Arrest total
% change from 2008
Adult arrest total
Juvenile arrest total
40

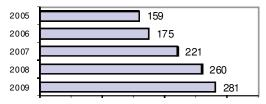
Arrest Rate per 100,000 population 4200.3

	Offe	enses	Arr	ests
Group "A" Offenses	# Reported	# Cleared	Adult	Juvenile
Murder	0	0	0	0
Negligent Manslaughter	0	0	0	0
Forcible Rape	0	0	0	0
Robbery	0	0	0	0
Aggravated Assault	29	28	19	2
Burglary	9	1	1	0
Larceny	21	5	6	0
Motor Vehicle Theft	3	1	2	0
Arson	0	0	0	0
Simple Assault	32	26	18	2
Intimidation	1	1	1	0
Bribery	0	0	0	0
Counterfeiting/Forgery	1	0	0	0
Vandalism	10	4	5	0
Drug/Narcotics	18	17	17	4
Drug Equipment	14	14	3	0
Embezzlem ent	0	0	0	0
Extortion/Blackmail	0	0	0	0
Fraud	1	1	2	0
Gambling	0	0	0	0
Kidnapping	0	0	0	0
Pornography	0	0	0	0
Prostitution	0	0	0	0
Forcible Sodomy	0	0	0	0
Sexual Assault w/Object	0	0	0	0
Forcible Fondling	3	2	2	0
Incest	0	0	0	0
Statutory Rape	0	0	0	0
Stolen Property	0	0	0	0
Weapon Law Violation	0	0	0	0
Total Group "A"	142	100	76	8

Total Offenses - 5 year trend



Total Arrests - 5 year trend



	Arrests		
Group "B" Arrests	Adult	Juvenile	
Bad Checks	1	0	
Curfew/Vagrancy	0	0	
Disorderly Conduct	0	0	
DUI	29	0	
Drunkenness	0	0	
Family Offense-nonviolent	5	0	
Liquor Law Violation	9	8	
Peeping Tom	0	0	
Runaways	0	2	
Trespass	2	0	
All Other Offenses	119	22	
Total Group "B"	165	32	

Agency 2009 Crime Report

Benewah County Total

Population: 9,332 County: Benewah

Offense Overview

 Offense total 	256
% change from 2008	-18.2
# of cleared offenses	185
 Percent cleared 	72.3

- Group "A" Crime Rate per 100,000 population 2743.2
- Summary based reporting crime rate per 100,000 population is calculated for other state crime comparisons only. 1103.7

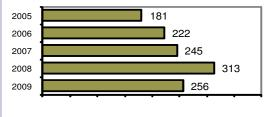
Arrest Overview

 Arrest total 	472
% change from 2008	3.3
 Adult arrest total 	411
 Juvenile arrest total 	61

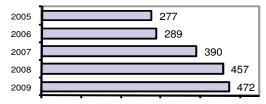
Arrest Rate per 100,000 population 5057.9

	Offe	nses	Arre	ests
Group "A" Offenses	# Reported	# Cleared	Adult	Juvenile
Murder	0	0	0	0
Negligent Manslaughter	0	0	0	0
Forcible Rape	1	0	0	0
Robbery	0	0	0	0
Aggravated Assault	37	34	24	2
Burglary	16	2	1	2
Larceny	40	14	12	1
Motor Vehicle Theft	8	2	3	0
Arson	1	0	0	0
Simple Assault	42	34	23	2
Intimidation	3	3	1	0
Bribery	0	0	0	0
Counterfeiting/Forgery	1	0	0	0
Vandalism	19	12	10	0
Drug/Narcotics	36	35	34	5
Drug Equipment	34	34	8	0
Embezzlement	2	2	0	2
Extortion/Blackmail	0	0	0	0
Fraud	5	3	3	0
Gambling	0	0	0	0
Kidnapping	0	0	0	0
Pornography	0	0	0	0
Prostitution	0	0	0	0
Forcible Sodomy	0	0	0	0
Sexual Assault w/Object	0	0	1	0
Forcible Fondling	4	3	3	0
Incest	0	0	0	0
Statutory Rape	6	6	2	0
Stolen Property	0	0	0	0
Weapon Law Violation	1	1	0	0
Total Group "A"	256	185	125	14

Total Offenses - 5 year trend



Total Arrests - 5 year trend



	Arrests	
Group "B" Arrests	Adult	Juvenile
Bad Checks	3	0
Curfew/Vagrancy	1	1
Disorderly Conduct	1	0
DUI	77	0
Drunkenness	0	0
Family Offense-nonviolent	5	0
Liquor Law Violation	37	19
Peeping Tom	0	0
Runaways	0	2
Trespass	3	0
All Other Offenses	159	25
Total Group "B"	286	47