Aberdeen Police Department

632.2

Population: 1,740 County: Bingham

Offense Overview	
 Offense total 	32
% change from 2008	10.3
# of cleared offenses	10
 Percent cleared 	31.3
 Group "A" Crime Rate 	

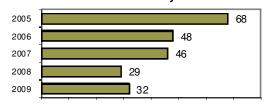
- per 100,000 population 1839.1
- Summary based reporting crime rate per 100,000 population is calculated for other state crime comparisons only.

Arrest Overview

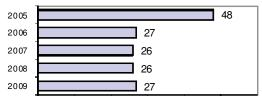
- Arrest total 27
 % change from 2008 3.8
 Adult arrest total 25
 Juvenile arrest total 2
- Arrest Rate per 100,000 population 1551.7

-	Offe	enses	Arre	ests
Group "A" Offenses	# Reported	# Cleared	Adult	Juvenile
Murder	. 0	0	0	0
Negligent Manslaughter	0	0	0	0
Forcible Rape	0	0	0	0
Robbery	1	1	2	0
Aggravated Assault	1	1	1	0
Burglary	4	0	0	0
Larceny	4	0	0	0
Motor Vehicle Theft	1	0	0	0
Arson	0	0	0	0
Simple Assault	13	7	4	2
Intimidation	0	0	0	0
Bribery	0	0	0	0
Counterfeiting/Forgery	0	0	0	0
Vandalism	6	0	0	0
Drug/Narcotics	1	0	0	0
Drug Equipment	1	1	1	0
Embezzlem ent	0	0	0	0
Extortion/Blackmail	0	0	0	0
Fraud	0	0	0	0
Gambling	0	0	0	0
Kidnapping	0	0	0	0
Pornography	0	0	0	0
Prostitution	0	0	0	0
Forcible Sodomy	0	0	0	0
Sexual Assault w/Object	0	0	0	0
Forcible Fondling	0	0	0	0
Incest	0	0	0	0
Statutory Rape	0	0	0	0
Stolen Property	0	0	0	0
Weapon Law Violation	0	0	0	0
Total Group "A"	32	10	8	2

Total Offenses - 5 year trend



Total Arrests - 5 year trend



	Arrests	
Group "B" Arrests	Adult	Juvenile
Bad Checks	0	0
Curfew/Vagrancy	0	0
Disorderly Conduct	4	0
DUI	10	0
Drunkenness	0	0
Family Offense-nonviolent	0	0
Liquor Law Violation	3	0
Peeping Tom	0	0
Runaways	0	0
Trespass	0	0
All Other Offenses	0	0
Total Group "B"	17	0

Blackfoot Police Department

Population: 11,072 County: Bingham

Offense Overview	
 Offense total 	1,105
% change from 2008	0.5
# of cleared offenses	561
 Percent cleared 	50.8

- Group "A" Crime Rate per 100,000 population 9980.1
- Summary based reporting crime rate per 100,000 population is calculated for other state crime comparisons only.
 3811.4

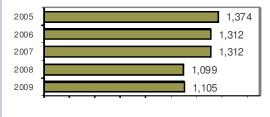
Arrest Overview

 Arrest total 	956
% change from 2008	10.6
 Adult arrest total 	590
 Juvenile arrest total 	366

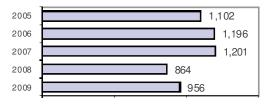
Arrest Rate per 100,000 population 8634.4

	Offe	enses	Arr	ests
Group "A" Offenses	# Reported	# Cleared	Adult	Juvenile
Murder	1	1	1	0
Negligent Manslaughter	0	0	0	0
Forcible Rape	5	1	0	0
Robbery	1	0	0	0
Aggravated Assault	30	22	12	3
Burglary	52	6	3	4
Larceny	313	125	56	79
Motor Vehicle Theft	17	9	2	5
Arson	3	3	0	3
Simple Assault	227	178	69	39
Intimidation	12	7	4	1
Bribery	0	0	0	0
Counterfeiting/Forgery	12	4	1	0
Vandalism	192	31	9	19
Drug/Narcotics	100	95	79	9
Drug Equipment	61	60	22	6
Embezzlem ent	2	0	0	0
Extortion/Blackmail	0	0	0	0
Fraud	38	4	1	0
Gambling	0	0	0	0
Kidnapping	2	1	1	0
Pornography	4	1	0	5
Prostitution	0	0	0	0
Forcible Sodomy	0	0	0	0
Sexual Assault w/Object	0	0	0	0
Forcible Fondling	18	3	1	2
Incest	0	0	0	0
Statutory Rape	1	0	1	0
Stolen Property	2	2	1	1
Weapon Law Violation	12	8	2	5
Total Group "A"	1,105	561	265	181

Total Offenses - 5 year trend



Total Arrests - 5 year trend



	Arrests	
Group "B" Arrests	Adult	Juvenile
Bad Checks	1	0
Curfew/Vagrancy	0	2
Disorderly Conduct	37	54
DUI	66	2
Drunkenness	13	0
Family Offense-nonviolent	9	0
Liquor Law Violation	50	27
Peeping Tom	0	0
Runaways	0	23
Trespass	20	7
All Other Offenses	129	70
Total Group "B"	325	185

Shelley Police Department

4,304 Population: County: Bingham

Offense Overview	
 Offense total 	217
% change from 2008	6.9
# of cleared offenses	97
 Percent cleared 	44.7
 Group "A" Crime Rate per 100,000 population 	5041.8
 Summary based reporting crime rate per 100,000 population is calculated 	

 Arrest Rate per 100,000 population

2005

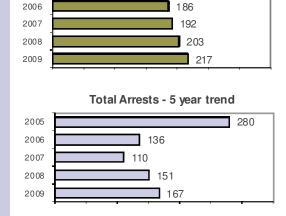
. ,	
 Summary based reporting crime rate per 100,000 population is calculated for other state crime comparisons only. 	1905.2
Arrest Overview • Arrest total	167
% change from 2008	10.6
 Adult arrest total 	104
 Juvenile arrest total 	63

3880.1

298

de terrore			•	
	Offenses		Arr	ests
Group "A" Offenses	# Reported	# Cleared	Adult	Juvenile
Murder	0	0	0	0
Negligent Manslaughter	0	0	0	0
Forcible Rape	0	0	1	0
Robbery	0	0	0	0
Aggravated Assault	2	2	1	1
Burglary	7	2	1	1
Larceny	72	17	3	14
Motor Vehicle Theft	1	0	0	0
Arson	0	0	0	0
Simple Assault	39	26	8	11
Intimidation	4	1	1	0
Bribery	0	0	0	0
Counterfeiting/Forgery	0	0	0	0
Vandalism	35	5	2	0
Drug/Narcotics	16	16	8	1
Drug Equipment	22	21	10	2
Embezzlem ent	0	0	0	0
Extortion/Blackmail	0	0	0	0
Fraud	5	0	0	0
Gambling	0	0	0	0
Kidnapping	0	0	0	0
Pornography Prostitution	0 0	0	0	0
	0	0	0	0
Forcible Sodomy Sexual Assault w/Object	0	0	0	0
Forcible Fondling	5	5	2	2
Incest	0	0	0	0
Statutory Rape	0	0	0	0
Stolen Property	1	0	0	0
Weapon Law Violation	8	2	0	1
Total Group "A"	217	97	37	33
Total Gloup /	£17	31	07	00

Total Offenses - 5 year trend



	Arrests	
Group "B" Arrests	Adult	Juvenile
Bad Checks	3	0
Curfew/Vagrancy	0	0
Disorderly Conduct	9	6
DUI	19	0
Drunkenness	0	0
Family Offense-nonviolent	0	0
Liquor Law Violation	32	9
Peeping Tom	0	0
Runaways	0	3
Trespass	0	0
All Other Offenses	4	12
Total Group "B"	67	30

Bingham County Sheriff

Population: 26,850 County: Bingham

Offense Overview

 Offense total 	786
• % change from 2008	-3.1
• # of cleared offenses	317
Percent cleared	40.3

- Group "A" Crime Rate per 100,000 population 2927.4
- Summary based reporting crime rate per 100,000 population is calculated for other state crime comparisons only.

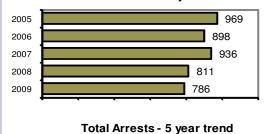
Arrest Overview

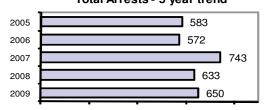
 Arrest total 	650
% change from 2008	2.7
 Adult arrest total 	529
 Juvenile arrest total 	121

Arrest Rate per 100,000 population 2420.9

	Offenses		Arrests	
Group "A" Offenses	# Reported	# Cleared	Adult	Juvenile
Murder	1	1	1	0
Negligent Manslaughter	0	0	0	0
Forcible Rape	11	1	0	2
Robbery	0	0	0	0
Aggravated Assault	23	20	7	2
Burglary	60	5	3	8
Larceny	176	12	6	3
Motor Vehicle Theft	18	3	0	2
Arson	2	1	1	0
Simple Assault	136	104	53	7
Intimidation	10	7	2	0
Bribery	0	0	0	0
Counterfeiting/Forgery	12	2	0	0
Vandalism	131	19	9	5
Drug/Narcotics	64	61	44	13
Drug Equipment	44	42	13	2
Embezzlement	2	0	0	0
Extortion/Blackmail	0	0	0	0
Fraud	29	4	1	0
Gambling	0	0	0	0
Kidnapping	0	0	0	0
Pornography	0	0	0	0
Prostitution	0	0	0	0
Forcible Sodomy	0	0	0	0
Sexual Assault w/Object	0	0	0	0
Forcible Fondling	42	23	3	1
Incest	0	0	0	0
Statutory Rape	4	0	0	0
Stolen Property	4	4	4	0
Weapon Law Violation	17	8	5	0
Total Group "A"	786	317	152	45

Total Offenses - 5 year trend





	Arrests	
Group "B" Arrests	Adult	Juvenile
Bad Checks	1	0
Curfew/Vagrancy	0	0
Disorderly Conduct	36	9
DUI	198	6
Drunkenness	4	2
Family Offense-nonviolent	5	0
Liquor Law Violation	73	38
Peeping Tom	0	0
Runaways	0	4
Trespass	19	2
All Other Offenses	41	15
Total Group "B"	377	76

Bingham County Total

Population: 43,966 County: Bingham

Offense Overview

 Offense total 	2,140
% change from 2008	-0.1
# of cleared offenses	985
 Percent cleared 	46.0

- Group "A" Crime Rate per 100,000 population 4867.4
- Summary based reporting crime rate per 100,000 population is calculated for other state crime comparisons only. 1833.2

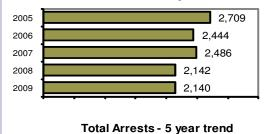
Arrest Overview

 Arrest total 	1,800
% change from 2008	7.5
 Adult arrest total 	1,248
 Juvenile arrest total 	552

Arrest Rate per 100,000 population 4094.1

	Offenses		Arrests	
Group "A" Offenses	# Reported	# Cleared	Adult	Juvenile
Murder	2	2	2	0
Negligent Manslaughter	0	0	0	0
Forcible Rape	16	2	1	2
Robbery	2	1	2	0
Aggravated Assault	56	45	21	6
Burglary	123	13	7	13
Larceny	565	154	65	96
Motor Vehicle Theft	37	12	2	7
Arson	5	4	1	3
Simple Assault	415	315	134	59
Intimidation	26	15	7	1
Bribery	0	0	0	0
Counterfeiting/Forgery	24	6	1	0
Vandalism	364	55	20	24
Drug/Narcotics	181	172	131	23
Drug Equipment	128	124	46	10
Embezzlement	4	0	0	0
Extortion/Blackmail	0	0	0	0
Fraud	72	8	2	0
Gambling	0	0	0	0
Kidnapping	2	1	1	0
Pornography	4	1	0	5
Prostitution	0	0	0	0
Forcible Sodomy	0	0	0	0
Sexual Assault w/Object	0	0	0	0
Forcible Fondling	65	31	6	5
Incest	0	0	0	0
Statutory Rape	5	0	1	0
Stolen Property	7	6	5	1
Weapon Law Violation	37	18	7	6
Total Group "A"	2,140	985	462	261

Total Offenses - 5 year trend



2005 2,013 2006 1,931 2007 2,080 2008 1,674 2009 1,800

	Arrests		
Group "B" Arrests	Adult	Juvenile	
Bad Checks	5	0	
Curfew/Vagrancy	0	2	
Disorderly Conduct	86	69	
DUI	293	8	
Drunkenness	17	2	
Family Offense-nonviolent	14	0	
Liquor Law Violation	158	74	
Peeping Tom	0	0	
Runaways	0	30	
Trespass	39	9	
All Other Offenses	174	97	
Total Group "B"	786	291	