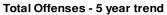
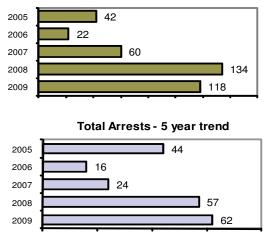
Bellevue Marshal

Population: 2,200 County: Blaine

| | | | Offe | nses | Arre | ests |
|--|--------|-------------------------|------------|-----------|-------|----------|
| | | Group "A" Offenses | # Reported | # Cleared | Adult | Juvenile |
| | | Murder | 0 | 0 | 0 | 0 |
| Offense Overview | | Negligent Manslaughter | 0 | 0 | 0 | 0 |
| Offense total | 118 | Forcible Rape | 0 | 0 | 0 | 0 |
| % change from 2008 | -11.9 | Robbery | 0 | 0 | 0 | 0 |
| # of cleared offenses | 46 | Aggravated Assault | 9 | 8 | 3 | 1 |
| Percent cleared | 39.0 | Burglary | 15 | 1 | 0 | 1 |
| | | Larceny | 18 | 1 | 1 | 0 |
| Group "A" Crime Rate | | Motor Vehicle Theft | 1 | 0 | 0 | 0 |
| per 100,000 population | 5363.6 | Arson | 1 | 0 | 0 | 0 |
| | | Simple Assault | 24 | 19 | 6 | 0 |
| Summary based reportir | ıg | Intimidation | 8 | 5 | 2 | 1 |
| crime rate per 100,000 | | Bribery | 0 | 0 | 0 | 0 |
| population is calculated | | Counterfeiting/Forgery | 0 | 0 | 0 | 0 |
| for other state crime | | Vandalism | 28 | 4 | 0 | 0 |
| comparisons only. | 2000.0 | Drug/Narcotics | 0 | 0 | 0 | 0 |
| | | Drug Equipment | 4 | 4 | 1 | 0 |
| | | Embezzlement | 0 | 0 | 0 | 0 |
| | | Extortion/Blackmail | 0 | 0 | 0 | 0 |
| Arrest Overview | | Fraud | 4 | 0 | 0 | 0 |
| Arrest total | 62 | Gambling | 0 | 0 | 0 | 0 |
| % change from 2008 | 8.8 | Kidnapping | 2 | 1 | 0 | 0 |
| Adult arrest total | 55 | Pornography | 0 | 0 | 0 | 0 |
| Juvenile arrest total | 7 | Prostitution | 0 | 0 | 0 | 0 |
| | | Forcible Sodomy | 0 | 0 | 0 | 0 |
| Arrest Rate per | | Sexual Assault w/Object | 1 | 1 | 0 | 0 |
| 100,000 population | 2818.2 | Forcible Fondling | 1 | 0 | 0 | 0 |
| | | Incest | 0 | 0 | 0 | 0 |
| | | Statutory Rape | 0 | 0 | 0 | 0 |
| | | Stolen Property | 1 | 1 | 0 | 0 |
| | | Weapon Law Violation | 1 | 1 | 0 | 0 |
| | | Total Group "A" | 118 | 46 | 13 | 3 |





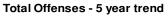
Agency/County Information

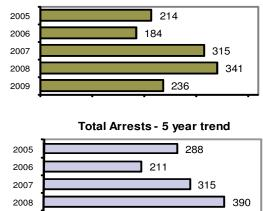
| | Arrests | | |
|---------------------------|---------|----------|--|
| Group "B" Arrests | Adult | Juvenile | |
| Bad Checks | 1 | 0 | |
| Curfew/Vagrancy | 0 | 0 | |
| Disorderly Conduct | 1 | 0 | |
| DUI | 19 | 0 | |
| Drunkenness | 0 | 0 | |
| Family Offense-nonviolent | 1 | 0 | |
| Liquor Law Violation | 5 | 3 | |
| Peeping Tom | 0 | 0 | |
| Runaways | 0 | 0 | |
| Trespass | 0 | 0 | |
| All Other Offenses | 15 | 1 | |
| Total Group "B" | 42 | 4 | |

Hailey Police Department

Population: 8,081 County: Blaine

| - | - | - | Offe | nses | Arre | ests |
|--|--------|-------------------------|------------|-----------|-------|----------|
| | | Group "A" Offenses | # Reported | # Cleared | Adult | Juvenile |
| | | Murder | 0 | 0 | 0 | 0 |
| Offense Overview | | Negligent Manslaughter | 0 | 0 | 0 | 0 |
| Offense total | 236 | Forcible Rape | 2 | 2 | 1 | 1 |
| % change from 2008 | -30.8 | Robbery | 0 | 0 | 0 | 0 |
| # of cleared offenses | 124 | Aggravated Assault | 22 | 20 | 18 | 4 |
| Percent cleared | 52.5 | Burglary | 31 | 5 | 2 | 3 |
| | | Larceny | 39 | 18 | 7 | 5 |
| Group "A" Crime Rate | | Motor Vehicle Theft | 2 | 1 | 0 | 3 |
| per 100,000 population | 2920.4 | Arson | 1 | 1 | 0 | 1 |
| | | Simple Assault | 23 | 23 | 17 | 1 |
| Summary based reportir | ıg | Intimidation | 11 | 8 | 3 | 1 |
| crime rate per 100,000 | | Bribery | 0 | 0 | 0 | 0 |
| population is calculated | | Counterfeiting/Forgery | 1 | 0 | 0 | 0 |
| for other state crime | | Vandalism | 63 | 9 | 4 | 8 |
| comparisons only. | 1200.3 | Drug/Narcotics | 14 | 14 | 6 | 5 |
| | | Drug Equipment | 15 | 15 | 2 | 2 |
| | | Embezzlement | 0 | 0 | 0 | 0 |
| | | Extortion/Blackmail | 0 | 0 | 1 | 1 |
| Arrest Overview | | Fraud | 10 | 6 | 4 | 0 |
| Arrest total | 235 | Gambling | 0 | 0 | 0 | 0 |
| % change from 2008 | -39.7 | Kidnapping | 0 | 0 | 1 | 0 |
| Adult arrest total | 153 | Pornography | 0 | 0 | 0 | 0 |
| Juvenile arrest total | 82 | Prostitution | 0 | 0 | 0 | 0 |
| | | Forcible Sodomy | 0 | 0 | 0 | 0 |
| Arrest Rate per | | Sexual Assault w/Object | 0 | 0 | 0 | 0 |
| 100,000 population | 2908.1 | Forcible Fondling | 1 | 1 | 1 | 0 |
| | | Incest | 0 | 0 | 0 | 0 |
| | | Statutory Rape | 0 | 0 | 0 | 0 |
| | | Stolen Property | 0 | 0 | 0 | 0 |
| | | Weapon Law Violation | 1 | 1 | 0 | 1 |
| | | Total Group "A" | 236 | 124 | 67 | 36 |





235

Agency/County Information

2009

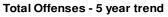
| | Arrests | | |
|---------------------------|---------|----------|--|
| Group "B" Arrests | Adult | Juvenile | |
| Bad Checks | 1 | 0 | |
| Curfew/Vagrancy | 0 | 0 | |
| Disorderly Conduct | 1 | 0 | |
| DUI | 48 | 2 | |
| Drunkenness | 0 | 0 | |
| Family Offense-nonviolent | 0 | 0 | |
| Liquor Law Violation | 16 | 22 | |
| Peeping Tom | 0 | 0 | |
| Runaways | 0 | 0 | |
| Trespass | 3 | 0 | |
| All Other Offenses | 17 | 22 | |
| Total Group "B" | 86 | 46 | |

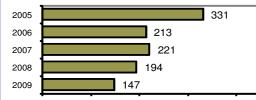
page 109

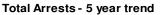
Ketchum Police Department

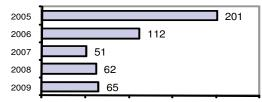
Population: 3,302 County: Blaine

| | | | Offe | nses | Arre | ests |
|---|--------|-------------------------|------------|-----------|-------|----------|
| | | Group "A" Offenses | # Reported | # Cleared | Adult | Juvenile |
| | | Murder | 0 | 0 | 0 | 0 |
| Offense Overview | | Negligent Manslaughter | 0 | 0 | 0 | 0 |
| Offense total | 147 | Forcible Rape | 0 | 0 | 0 | 0 |
| % change from 2008 | -24.2 | Robbery | 0 | 0 | 0 | 0 |
| # of cleared offenses | 50 | Aggravated Assault | 5 | 5 | 4 | 1 |
| Percent cleared | 34.0 | Burglary | 12 | 2 | 0 | 1 |
| | | Larceny | 54 | 11 | 5 | 2 |
| Group "A" Crime Rate | | Motor Vehicle Theft | 3 | 0 | 0 | 0 |
| per 100,000 population | 4451.8 | Arson | 0 | 0 | 0 | 0 |
| | | Simple Assault | 8 | 7 | 3 | 0 |
| Summary based reporting | ng | Intimidation | 2 | 2 | 1 | 0 |
| crime rate per 100,000 | | Bribery | 0 | 0 | 0 | 0 |
| population is calculated | | Counterfeiting/Forgery | 0 | 0 | 0 | 0 |
| for other state crime | | Vandalism | 40 | 14 | 4 | 3 |
| comparisons only. | 2241.1 | Drug/Narcotics | 3 | 3 | 2 | 1 |
| | | Drug Equipment | 3 | 3 | 1 | 0 |
| | | Embezzlement | 2 | 1 | 1 | 0 |
| | | Extortion/Blackmail | 0 | 0 | 0 | 0 |
| Arrest Overview | | Fraud | 11 | 1 | 1 | 0 |
| Arrest total | 65 | Gambling | 0 | 0 | 0 | 0 |
| % change from 2008 | 4.8 | Kidnapping | 1 | 1 | 1 | 0 |
| Adult arrest total | 54 | Pornography | 0 | 0 | 0 | 0 |
| Juvenile arrest total | 11 | Prostitution | 0 | 0 | 0 | 0 |
| | | Forcible Sodomy | 0 | 0 | 0 | 0 |
| Arrest Rate per | | Sexual Assault w/Object | 0 | 0 | 0 | 0 |
| 100,000 population | 1968.5 | Forcible Fondling | 1 | 0 | 0 | 0 |
| | | Incest | 0 | 0 | 0 | 0 |
| | | Statutory Rape | 0 | 0 | 0 | 0 |
| | | Stolen Property | 2 | 0 | 0 | 0 |
| | | Weapon Law Violation | 0 | 0 | 0 | 0 |
| | | Total Group "A" | 147 | 50 | 23 | 8 |







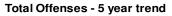


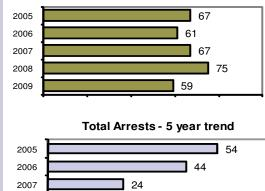
| | Arrests | | |
|---------------------------|---------|----------|--|
| Group "B" Arrests | Adult | Juvenile | |
| Bad Checks | 0 | 0 | |
| Curfew/Vagrancy | 0 | 0 | |
| Disorderly Conduct | 3 | 0 | |
| DUI | 18 | 0 | |
| Drunkenness | 0 | 0 | |
| Family Offense-nonviolent | 0 | 0 | |
| Liquor Law Violation | 6 | 3 | |
| Peeping Tom | 0 | 0 | |
| Runaways | 0 | 0 | |
| Trespass | 1 | 0 | |
| All Other Offenses | 3 | 0 | |
| Total Group "B" | 31 | 3 | |

Sun Valley Police Department

Population: 1,470 County: Blaine

| | | | Offe | nses | Arre | ests |
|--|--------|-------------------------|------------|-----------|-------|----------|
| | | Group "A" Offenses | # Reported | # Cleared | Adult | Juvenile |
| | | Murder | 0 | 0 | 0 | 0 |
| Offense Overview | | Negligent Manslaughter | 0 | 0 | 0 | 0 |
| Offense total | 59 | Forcible Rape | 0 | 0 | 0 | 0 |
| % change from 2008 | -21.3 | Robbery | 0 | 0 | 0 | 0 |
| # of cleared offenses | 19 | Aggravated Assault | 3 | 2 | 2 | 0 |
| Percent cleared | 32.2 | Burglary | 4 | 0 | 0 | 0 |
| | | Larceny | 17 | 0 | 0 | 0 |
| Group "A" Crime Rate | | Motor Vehicle Theft | 0 | 0 | 0 | 0 |
| per 100,000 population | 4013.6 | Arson | 0 | 0 | 0 | 0 |
| | | Simple Assault | 10 | 6 | 5 | 0 |
| Summary based reportin | ıg | Intimidation | 3 | 2 | 0 | 0 |
| crime rate per 100,000 | | Bribery | 0 | 0 | 0 | 0 |
| population is calculated | | Counterfeiting/Forgery | 1 | 0 | 0 | 0 |
| for other state crime | | Vandalism | 11 | 3 | 2 | 2 |
| comparisons only. | 1632.7 | Drug/Narcotics | 4 | 4 | 2 | 0 |
| | | Drug Equipment | 2 | 2 | 0 | 0 |
| | | Embezzlement | 0 | 0 | 0 | 0 |
| | | Extortion/Blackmail | 0 | 0 | 0 | 0 |
| Arrest Overview | | Fraud | 4 | 0 | 0 | 0 |
| Arrest total | 29 | Gambling | 0 | 0 | 0 | 0 |
| % change from 2008 | -12.1 | Kidnapping | 0 | 0 | 0 | 0 |
| Adult arrest total | 25 | Pornography | 0 | 0 | 0 | 0 |
| Juvenile arrest total | 4 | Prostitution | 0 | 0 | 0 | 0 |
| | | Forcible Sodomy | 0 | 0 | 0 | 0 |
| Arrest Rate per | | Sexual Assault w/Object | 0 | 0 | 0 | 0 |
| 100,000 population | 1972.8 | Forcible Fondling | 0 | 0 | 0 | 0 |
| | | Incest | 0 | 0 | 0 | 0 |
| | | Statutory Rape | 0 | 0 | 0 | 0 |
| | | Stolen Property | 0 | 0 | 0 | 0 |
| | | Weapon Law Violation | 0 | 0 | 0 | 0 |
| | | Total Group "A" | 59 | 19 | 11 | 2 |





| 2008 | | 33 | |
|------|--|----|--|
| 2009 | | 29 | |
| | | | |
| | | | |

Agency/County Information

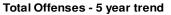
| | Arrests | | | |
|---------------------------|---------|----------|--|--|
| Group "B" Arrests | Adult | Juvenile | | |
| Bad Checks | 0 | 0 | | |
| Curfew/Vagrancy | 0 | 0 | | |
| Disorderly Conduct | 0 | 0 | | |
| DUI | 10 | 1 | | |
| Drunkenness | 1 | 0 | | |
| Family Offense-nonviolent | 0 | 0 | | |
| Liquor Law Violation | 0 | 1 | | |
| Peeping Tom | 0 | 0 | | |
| Runaways | 0 | 0 | | |
| Trespass | 0 | 0 | | |
| All Other Offenses | 3 | 0 | | |
| Total Group "B" | 14 | 2 | | |

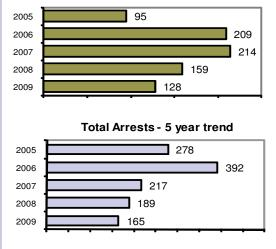
page 111

Blaine County Sheriff

Population: 6,899 County: Blaine

| | | | Offe | enses | Arre | ests |
|---|--------|-------------------------|------------|-----------|-------|----------|
| | | Group "A" Offenses | # Reported | # Cleared | Adult | Juvenile |
| | | Murder | 0 | 0 | 0 | 0 |
| Offense Overview | | Negligent Manslaughter | 0 | 0 | 0 | 0 |
| Offense total | 128 | Forcible Rape | 2 | 2 | 0 | 0 |
| % change from 2008 | -19.5 | Robbery | 0 | 0 | 0 | 0 |
| # of cleared offenses | 47 | Aggravated Assault | 8 | 5 | 4 | 0 |
| Percent cleared | 36.7 | Burglary | 9 | 0 | 0 | 0 |
| | | Larceny | 33 | 1 | 1 | 0 |
| Group "A" Crime Rate | | Motor Vehicle Theft | 4 | 2 | 1 | 0 |
| per 100,000 population | 1855.3 | Arson | 0 | 0 | 0 | 0 |
| | | Simple Assault | 9 | 5 | 3 | 0 |
| Summary based reporting | ng | Intimidation | 4 | 2 | 2 | 0 |
| crime rate per 100,000 | | Bribery | 0 | 0 | 0 | 0 |
| population is calculated | | Counterfeiting/Forgery | 3 | 1 | 1 | 0 |
| for other state crime | | Vandalism | 17 | 4 | 2 | 0 |
| comparisons only. | 811.7 | Drug/Narcotics | 20 | 20 | 16 | 0 |
| | | Drug Equipment | 5 | 5 | 3 | 2 |
| | | Embezzlement | 1 | 0 | 0 | 0 |
| | | Extortion/Blackmail | 0 | 0 | 0 | 0 |
| Arrest Overview | | Fraud | 7 | 0 | 0 | 0 |
| Arrest total | 165 | Gambling | 0 | 0 | 0 | 0 |
| % change from 2008 | -12.7 | Kidnapping | 0 | 0 | 0 | 0 |
| Adult arrest total | 150 | Pornography | 0 | 0 | 0 | 0 |
| Juvenile arrest total | 15 | Prostitution | 0 | 0 | 0 | 0 |
| | | Forcible Sodomy | 2 | 0 | 0 | 0 |
| Arrest Rate per | | Sexual Assault w/Object | | 0 | 0 | 0 |
| 100,000 population | 2391.7 | Forcible Fondling | 3 | 0 | 0 | 0 |
| | | Incest | 0 | 0 | 0 | 0 |
| | | Statutory Rape | 0 | 0 | 0 | 0 |
| | | Stolen Property | 1 | 0 | 0 | 0 |
| | | Weapon Law Violation | 0 | 0 | 0 | 0 |
| | | Total Group "A" | 128 | 47 | 33 | 2 |





Agency/County Information

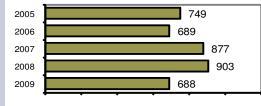
| | Arrests | | |
|---------------------------|---------|----------|--|
| Group "B" Arrests | Adult | Juvenile | |
| Bad Checks | 0 | 0 | |
| Curfew/Vagrancy | 0 | 0 | |
| Disorderly Conduct | 0 | 0 | |
| DUI | 36 | 0 | |
| Drunkenness | 0 | 0 | |
| Family Offense-nonviolent | 0 | 0 | |
| Liquor Law Violation | 3 | 4 | |
| Peeping Tom | 0 | 0 | |
| Runaways | 0 | 0 | |
| Trespass | 1 | 0 | |
| All Other Offenses | 77 | 9 | |
| Total Group "B" | 117 | 13 | |

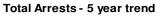
Blaine County Total

Population: 21,952 County: Blaine

| | - | | ~" | | | |
|---|--------|-------------------------|------------|-----------|---------|----------|
| | | | | nses | Arrests | |
| | | Group "A" Offenses | # Reported | # Cleared | Adult | Juvenile |
| | | Murder | 0 | 0 | 0 | 0 |
| Offense Overview | | Negligent Manslaughter | 0 | 0 | 0 | 0 |
| Offense total | 688 | Forcible Rape | 4 | 4 | 1 | 1 |
| % change from 2008 | -23.8 | Robbery | 0 | 0 | 0 | 0 |
| # of cleared offenses | 286 | Aggravated Assault | 47 | 40 | 31 | 6 |
| Percent cleared | 41.6 | Burglary | 71 | 8 | 2 | 5 |
| | | Larceny | 161 | 31 | 14 | 7 |
| Group "A" Crime Rate | | Motor Vehicle Theft | 10 | 3 | 1 | 3 |
| per 100,000 population | 3134.1 | Arson | 2 | 1 | 0 | 1 |
| | | Simple Assault | 74 | 60 | 34 | 1 |
| Summary based reporting | | Intimidation | 28 | 19 | 8 | 2 |
| crime rate per 100,000 | | Bribery | 0 | 0 | 0 | 0 |
| population is calculated | | Counterfeiting/Forgery | 5 | 1 | 1 | 0 |
| for other state crime | | Vandalism | 159 | 34 | 12 | 13 |
| comparisons only. | 1343.8 | Drug/Narcotics | 41 | 41 | 26 | 6 |
| | | Drug Equipment | 29 | 29 | 7 | 4 |
| | | Embezzlement | 3 | 1 | 1 | 0 |
| | | Extortion/Blackmail | 0 | 0 | 1 | 1 |
| Arrest Overview | | Fraud | 36 | 7 | 5 | 0 |
| Arrest total | 556 | Gambling | 0 | 0 | 0 | 0 |
| % change from 2008 | -23.9 | Kidnapping | 3 | 2 | 2 | 0 |
| Adult arrest total | 437 | Pornography | 0 | 0 | 0 | 0 |
| Juvenile arrest total | 119 | Prostitution | 0 | 0 | 0 | 0 |
| | | Forcible Sodomy | 2 | 0 | 0 | 0 |
| Arrest Rate per | | Sexual Assault w/Object | 1 | 1 | 0 | 0 |
| 100,000 population | 2532.8 | Forcible Fondling | 6 | 1 | 1 | 0 |
| | | Incest | 0 | 0 | 0 | 0 |
| | | Statutory Rape | 0 | 0 | 0 | 0 |
| | | Stolen Property | 4 | 1 | 0 | 0 |
| | | Weapon Law Violation | 2 | 2 | 0 | 1 |
| | | Total Group "A" | 688 | 286 | 147 | 51 |









Agency/County Information

| | Arrests | | | |
|---------------------------|---------|----------|--|--|
| Group "B" Arrests | Adult | Juvenile | | |
| Bad Checks | 2 | 0 | | |
| Curfew/Vagrancy | 0 | 0 | | |
| Disorderly Conduct | 5 | 0 | | |
| DUI | 131 | 3 | | |
| Drunkenness | 1 | 0 | | |
| Family Offense-nonviolent | 1 | 0 | | |
| Liquor Law Violation | 30 | 33 | | |
| Peeping Tom | 0 | 0 | | |
| Runaways | 0 | 0 | | |
| Trespass | 5 | 0 | | |
| All Other Offenses | 115 | 32 | | |
| Total Group "B" | 290 | 68 | | |