Agency 2009 Crime Report

Idaho City Police Department

0.0

Population: 478 County: Boise

Incompl	ete Re	eporting
---------	--------	----------

Offense Overview	
 Offense total 	0
% change from 2008	N/A
# of cleared offenses	0
 Percent cleared 	N/A
 Group "A" Crime Rate 	
per 100,000 population	0.0

 Summary based reporting crime rate per 100,000 population is calculated for other state crime comparisons only.

Arrest Overview

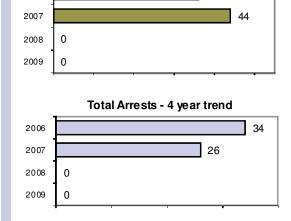
2006

Arrest total	0
% change from 2008	N/A
 Adult arrest total 	0
 Juvenile arrest total 	0

• Arrest Rate per 100,000 population 0.0

bepar differit			•	
	Offenses		Arr	ests
Group "A" Offenses	# Reported	# Cleared	Adult	Juvenile
Murder	0	0	0	0
Negligent Manslaughter	0	0	0	0
Forcible Rape	0	0	0	0
Robbery	0	0	0	0
Aggravated Assault	0	0	0	0
Burglary	0	0	0	0
Larceny	0	0	0	0
Motor Vehicle Theft	0	0	0	0
Arson	0	0	0	0
Simple Assault	0	0	0	0
Intimidation	0	0	0	0
Bribery	0	0	0	0
Counterfeiting/Forgery	0	0	0	0
Vandalism	0	0	0	0
Drug/Narcotics	0	0	0	0
Drug Equipment	0	0	0	0
Embezzlement	0	0	0	0
Extortion/Blackmail	0	0	0	0
Fraud	0 0	0	0	0
Gambling		-	0	0
Kidnapping Pornography	0	0	0	0
Prostitution	0	0	0	0
Forcible Sodomy	0	0	0	0
Sexual Assault w/Object	0	0	0	0
Forcible Fondling	0	0	0	0
Incest	0	ő	0	0
Statutory Rape	0	0	0	0
Stolen Property	Ö	ő	Ö	0
Weapon Law Violation	0	0	0	0
Total Group "A"	0	0	0	0

Total Offenses - 4 year trend



	Arrests	
Group "B" Arrests	Adult	Juvenile
Bad Checks	0	0
Curfew/Vagrancy	0	0
Disorderly Conduct	0	0
DUI	0	0
Drunkenness	0	0
Family Offense-nonviolent	0	0
Liquor Law Violation	0	0
Peeping Tom	0	0
Runaways	0	0
Trespass	0	0
All Other Offenses	0	0
Total Group "B"	0	0

Agency 2009 Crime Report

Boise County Sheriff

Population: 7,084 County: Boise

Incomplete Reporting

Offense Overview

 Offense total 	70
% change from 2008	-80.2
# of cleared offenses	13
 Percent cleared 	18.6

- Group "A" Crime Rate per 100,000 population 988.1
- Summary based reporting crime rate per 100,000 population is calculated for other state crime comparisons only.

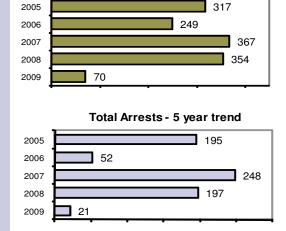
Arrest Overview

21
-89.3
18
3

Arrest Rate per 100,000 population 296.4

	Offe	nses	Arre	ests
Group "A" Offenses	# Reported	# Cleared	Adult	Juvenile
Murder	0	0	0	0
Negligent Manslaughter	0	0	0	0
Forcible Rape	0	0	0	0
Robbery	0	0	0	0
Aggravated Assault	1	1	1	0
Burglary	10	0	0	0
Larceny	35	2	2	0
Motor Vehicle Theft	0	0	0	0
Arson	0	0	0	0
Simple Assault	12	5	1	0
Intimidation	0	0	0	0
Bribery	0	0	0	0
Counterfeiting/Forgery	0	0	0	0
Vandalism	4	0	0	0
Drug/Narcotics	2	2	2	0
Drug Equipment	3	2	0	0
Embezzlement	0	0	0	0
Extortion/Blackmail	0	0	0	0
Fraud	2	0	0	0
Gambling	0	0	0	0
Kidnapping	0	0	0	0
Pornography	0	0	0	0
Prostitution	0	0	0	0
Forcible Sodomy	0	0	0	0
Sexual Assault w/Object	0	0	0	0
Forcible Fondling	0	0	0	0
Incest	0	0	0	0
Statutory Rape	0	0	0	0
Stolen Property	0	0	0	0
Weapon Law Violation	1	1	1	0
Total Group "A"	70	13	7	0

Total Offenses - 5 year trend



	Arrests	
Group "B" Arrests	Adult	Juvenile
Bad Checks	0	0
Curfew/Vagrancy	0	0
Disorderly Conduct	0	0
DUI	7	0
Drunkenness	0	0
Family Offense-nonviolent	0	0
Liquor Law Violation	1	2
Peeping Tom	0	0
Runaways	0	0
Trespass	0	1
All Other Offenses	3	0
Total Group "B"	11	3

Agency 2009 Crime Report

Boise County Total

Population: 7,084 County: Boise

* Idaho City - No Report

Offense Overview

 Offense total 	70
% change from 2008	-80.2
# of cleared offenses	13
 Percent cleared 	18.6

- Group "A" Crime Rate per 100,000 population 988.1
- Summary based reporting crime rate per 100,000 population is calculated for other state crime comparisons only.

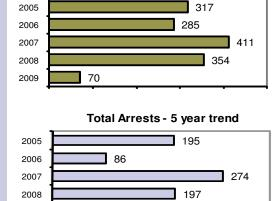
Arrest Overview

21
-89.3
18
3

Arrest Rate per 100,000 population 296.4

	Offe	nses	Arre	ests
Group "A" Offenses	# Reported	# Cleared	Adult	Juvenile
Murder	0	0	0	0
Negligent Manslaughter	0	0	0	0
Forcible Rape	0	0	0	0
Robbery	0	0	0	0
Aggravated Assault	1	1	1	0
Burglary	10	0	0	0
Larceny	35	2	2	0
Motor Vehicle Theft	0	0	0	0
Arson	0	0	0	0
Simple Assault	12	5	1	0
Intimidation	0	0	0	0
Bribery	0	0	0	0
Counterfeiting/Forgery	0	0	0	0
Vandalism	4	0	0	0
Drug/Narcotics	2	2	2	0
Drug Equipment	3	2	0	0
Embezzlement	0	0	0	0
Extortion/Blackmail	0	0	0	0
Fraud	2	0	0	0
Gambling	0	0	0	0
Kidnapping	0	0	0	0
Pornography	0	0	0	0
Prostitution	0	0	0	0
Forcible Sodomy	0	0	0	0
Sexual Assault w/Object	0	0	0	0
Forcible Fondling	0	0	0	0
Incest	0	0	0	0
Statutory Rape	0	0	0	0
Stolen Property	0	0	0	0
Weapon Law Violation	1	1	1	0
Total Group "A"	70	13	7	0

Total Offenses - 5 year trend



	Arrests	
Group "B" Arrests	Adult	Juvenile
Bad Checks	0	0
Curfew/Vagrancy	0	0
Disorderly Conduct	0	0
DUI	7	0
Drunkenness	0	0
Family Offense-nonviolent	0	0
Liquor Law Violation	1	2
Peeping Tom	0	0
Runaways	0	0
Trespass	0	1
All Other Offenses	3	0
Total Group "B"	11	3

2009