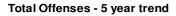
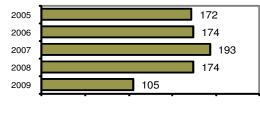
## **Ponderay Police Department**

Population: 702 County: Bonner

iacia, i	once	Deput uneme				
Offenses			ests			
		Group "A" Offenses	# Reported	# Cleared	Adult	Juvenile
		Murder	0	0	0	0
Overview		Negligent Manslaughter	0	0	0	0
e total	105	Forcible Rape	0	0	0	0
nge from 2008	-39.7	Robbery	0	0	0	0
ared offenses	40	Aggravated Assault	0	0	0	0
t cleared	38.1	Burglary	8	3	2	1
		Larceny	46	9	9	1
"A" Crime Rate		Motor Vehicle Theft	1	0	0	0
0,000 population	14957.3	Arson	0	0	0	0
		Simple Assault	13	9	8	0
ary based reporti	ng	Intimidation	5	2	0	0
ate per 100,000		Bribery	0	0	0	0
tion is calculated		Counterfeiting/Forgery	2	0	0	0
er state crime		Vandalism	9	1	0	0
risons only.	7834.8	Drug/Narcotics	10	9	10	0
		Drug Equipment	5	5	5	0
		Embezzlement	0	0	0	0
		Extortion/Blackmail	0	0	0	0
verview		Fraud	4	1	0	0
otal	82		0	0	0	0
nge from 2008	-50.6		0	0	0	0
rrest total	80		0	0	0	0
e arrest total	2		0	0	0	0
		-	0	0	-	0
Rate per		Sexual Assault w/Object	0	0		0
0 population	11680.9	Forcible Fondling	1	0	0	0
		Incest	0	0	0	0
			0	0	0	0
			0	0	0	0
			1	1	0	0
		Total Group "A"	105	40	34	2
	Dverview e total age from 2008 ared offenses t cleared "A" Crime Rate 0,000 population ary based reporti ate per 100,000 tion is calculated er state crime risons only. verview otal age from 2008 rrest total e arrest total	<b>Dverview</b> e total105age from 2008-39.7ared offenses40t cleared38.1"A" Crime Rate0,000 population14957.3ary based reportingate per 100,000tion is calculateder state crimerisons only.7834.8verviewotal82age from 2008-50.6rrest total80e arrest total2Rate per	OverviewGroup "A" OffensesDverview105ared offenses40t cleared38.1"A" Crime RateMotor Vehicle Theft0,000 population14957.3ary based reportingBriberyate per 100,000Briberycoall82ge from 2008-50.6rrsst total82ge from 2008-50.6rrsst total82ge from 2008-50.6rrsst total82ge from 2008-50.6rrest total80Pornographye arrest total2Prostitution11680.9Forcible Fondling	OverviewOffee (Forcible Rape)Offee (Forcible Rape)Detail105 (Forcible Rape)0 (Forcible Rape)0 (Forcible Rape)0 (Forcible Rape)ared offenses40 (Forcible Rape)Aggravated Assault)0 (Forcible Rape)0 (Forcible Rape)'A'' Crime RateAggravated Assault0 (Forcible Rape)0 (Forcible Rape)0 (Forcible Rape)'A'' Crime RateMotor Vehicle Theft1 (Forcible Rape)14957.3 (Forcible Rape)46 (Forcible Rape)'A'' Crime RateMotor Vehicle Theft1 (Forcible Rape)13 (Forcible Rape)13 (Forcible Rape)'A'' Crime RateMotor Vehicle Theft1 (Forcible Rape)13 (Forcible Rape)13 (Forcible Rape)'A'' Crime RateMotor Vehicle Theft1 (Forcible Rape)13 (Forcible Rape)13 (Forcible Rape)'A'' Crime RateMotor Vehicle Theft1 (Forcible Society)13 (Forcible Society)13 (Forcible Society)'A'' Crime RatePornography0 (Forcible Society)0 (Forcible Fondling)1 (Forcible Fondling)'A'' Crime RateSexual Assault W/Object0 (Forcible Fondling)1 (Forcible Fondling)1 (Forcible Fondling)'A'' Crime RateStatutory Rape)0 (Forcible Fondling)1 (Forcible Fondling)1 (Forcible Fondling)'A'' Crime RateStatutory Rape)0 (Forcible Fondling)1 (Forcible Fondling)1 (Forcible Fondling)	Overview a totalGroup "A" Offenses# Reported # Reported # ClearedDuerview a total105Forcible Rape00ge from 2008 ared offenses40Aggravated Assault00t cleared38.1Burglary83Larceny469'A" Crime Rate 0,000 populationMotor Vehicle Theft100,000 population14957.3Arson00ary based reporting ate per 100,000 tion is calculated or state crime risons only.Trainidation52Drug Equipment total5555Embezzlement Drug Equipment000Fraud4100Atage from 2008-50.6Kidnapping00Preview otal82Gambling00Prest total total80Pornography00Prostitution total000State per 0 population11680.9Forcible Fondling Forcible Fondling10Nate per 0 population1111	Overview a totalGroup "A" OffensesArrow # ReportedAdultMurder000hegligent Manslaughter000hegligent Manslaughter832hegligent Manslaughter100hegligent Manslaughter1398hegligent Manslaughter000hegligent Manslaughter1398hegligent Manslaughter1398hegligent Manslaughter000hegligent Manslaughter000hegligent Manslaughter000hegligent Manslaughter000hegligent Manslaughter10





Total Arrests - 5 year trend



Agency/County Information

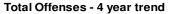
	Arrests		
Group "B" Arrests	Adult	Juvenile	
Bad Checks	0	0	
Curfew/Vagrancy	0	0	
Disorderly Conduct	2	0	
DUI	14	0	
Drunkenness	0	0	
Family Offense-nonviolent	0	0	
Liquor Law Violation	3	0	
Peeping Tom	0	0	
Runaways	0	0	
Trespass	0	0	
All Other Offenses	27	0	
Total Group "B"	46	0	

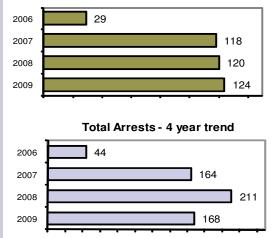
*page* 117

# **Priest River Police Department**

Population: 1,930 County: Bonner

		-	Offe	nses	Arre	ests
		Group "A" Offenses	# Reported	# Cleared	Adult	Juvenile
		Murder	. 0	0	0	0
Offense Overview		Negligent Manslaughter	0	0	0	0
<ul> <li>Offense total</li> </ul>	124	Forcible Rape	1	1	0	1
<ul> <li>% change from 20</li> </ul>	008 3.3	Robbery	0	0	0	0
<ul> <li># of cleared offens</li> </ul>	ses 53	Aggravated Assault	5	5	4	0
<ul> <li>Percent cleared</li> </ul>	42.7	Burglary	15	2	0	1
		Larceny	27	12	6	11
Group "A" Crime F	Rate	Motor Vehicle Theft	4	0	0	0
per 100,000 popu	lation 6424.9	Arson	1	0	0	0
		Simple Assault	14	12	9	2
<ul> <li>Summary based r</li> </ul>		Intimidation	4	3	1	1
crime rate per 100	0,000	Bribery	0	0	0	0
population is calc		Counterfeiting/Forgery	1	0	0	0
for other state crin	•	Vandalism	21	1	1	0
comparisons only	<i>ı</i> . 2746.1	Drug/Narcotics	8	7	8	0
		Drug Equipment	7	6	4	1
		Embezzlement	1	0	0	0
		Extortion/Blackmail	0	0	0	0
Arrest Overview		Fraud	4	0	0	0
<ul> <li>Arrest total</li> </ul>	168	Gambling	0	0	0	0
% change from 20		Kidnapping	0	0	0	0
Adult arrest total	135	Pornography	0	0	0	0
<ul> <li>Juvenile arrest total</li> </ul>	al 33	Prostitution	0	0	0	0
		Forcible Sodomy	0	0	0	0
Arrest Rate per		Sexual Assault w/Object	0	0	0	0
100,000 populatio	on 8704.7	Forcible Fondling	8	2	1	1
		Incest	0	0	0	0
		Statutory Rape	0	0	0	0
		Stolen Property	0	0	0	0
		Weapon Law Violation	3	2		0
		Total Group "A"	124	53	35	18





Agency/County Information

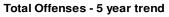
	Arrests		
Group "B" Arrests	Adult	Juvenile	
Bad Checks	0	0	
Curfew/Vagrancy	0	0	
Disorderly Conduct	1	0	
DUI	23	0	
Drunkenness	0	0	
Family Offense-nonviolent	0	0	
Liquor Law Violation	9	7	
Peeping Tom	0	0	
Runaways	0	0	
Trespass	0	0	
All Other Offenses	67	8	
Total Group "B"	100	15	

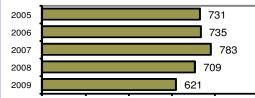
page 118

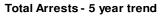
# Sandpoint Police Department

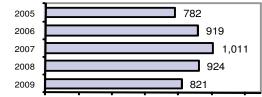
Population: 8,519 County: Bonner

our porrer		-	Offe	nses	Arre	ests
		Group "A" Offenses	# Reported	# Cleared	Adult	Juvenile
		Murder	0	0	0	0
Offense Overview		Negligent Manslaughter	0	0	0	0
<ul> <li>Offense total</li> </ul>	621	Forcible Rape	3	0	2	0
<ul> <li>% change from 2008</li> </ul>	-12.4	Robbery	3	2	2	0
<ul> <li># of cleared offenses</li> </ul>	310	Aggravated Assault	8	6	7	1
<ul> <li>Percent cleared</li> </ul>	49.9	Burglary	49	7	4	1
		Larceny	145	33	19	11
<ul> <li>Group "A" Crime Rate</li> </ul>		Motor Vehicle Theft	7	2	0	0
per 100,000 population	7289.6	Arson	2	1	1	0
		Simple Assault	118	89	38	16
<ul> <li>Summary based reporting</li> </ul>	g	Intimidation	0	0	0	0
crime rate per 100,000		Bribery	0	0	0	0
population is calculated		Counterfeiting/Forgery	3	0	0	0
for other state crime		Vandalism	104	10	5	3
comparisons only.	2547.2	Drug/Narcotics	88	86	64	28
		Drug Equipment	60	59	22	7
		Embezzlement	0	0	0	0
		Extortion/Blackmail	0	0	0	0
Arrest Overview		Fraud	12	0	0	0
<ul> <li>Arrest total</li> </ul>	821	Gambling	0	0	0	0
<ul> <li>% change from 2008</li> </ul>	-11.1	Kidnapping	1	1	1	0
<ul> <li>Adult arrest total</li> </ul>	667	Pornography	0	0	0	0
<ul> <li>Juvenile arrest total</li> </ul>	154	Prostitution	0	0	0	0
		Forcible Sodomy	0	0	0	0
Arrest Rate per		Sexual Assault w/Object		0	0	0
100,000 population	9637.3	Forcible Fondling	6	4	0	2
		Incest	0	0	0	0
		Statutory Rape	0	0	0	0
		Stolen Property	1	1	0	0
		Weapon Law Violation	11	9	4	4
		Total Group "A"	621	310	169	73









Agency/County Information

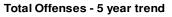
	Arrests		
Group "B" Arrests	Adult	Juvenile	
Bad Checks	0	0	
Curfew/Vagrancy	0	4	
Disorderly Conduct	6	1	
DUI	114	0	
Drunkenness	2	2	
Family Offense-nonviolent	3	0	
Liquor Law Violation	53	24	
Peeping Tom	0	0	
Runaways	0	0	
Trespass	0	0	
All Other Offenses	320	50	
Total Group "B"	498	81	

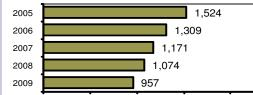
page 119

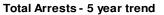
# **Bonner County Sheriff**

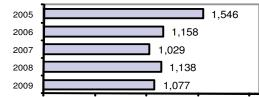
Population: 30,336 County: Bonner

	-		Offe	nses	Arre	ests
		Group "A" Offenses	# Reported	# Cleared	Adult	Juvenile
		Murder	0	0	0	0
Offense Overview		Negligent Manslaughter	0	0	0	0
<ul> <li>Offense total</li> </ul>	957	Forcible Rape	3	1	1	0
<ul> <li>% change from 2008</li> </ul>	-10.9	Robbery	1	0	0	0
<ul> <li># of cleared offenses</li> </ul>	345	Aggravated Assault	16	10	10	0
<ul> <li>Percent cleared</li> </ul>	36.1	Burglary	111	7	5	4
		Larceny	235	35	13	5
<ul> <li>Group "A" Crime Rate</li> </ul>		Motor Vehicle Theft	23	2	0	0
per 100,000 population	3154.7	Arson	4	1	0	1
		Simple Assault	186	119	47	3
<ul> <li>Summary based reportir</li> </ul>	ng	Intimidation	36	6	0	0
crime rate per 100,000		Bribery	0	0	0	0
population is calculated		Counterfeiting/Forgery	2	0	0	0
for other state crime		Vandalism	84	6	3	1
comparisons only.	1295.5	Drug/Narcotics	90	80	37	2
		Drug Equipment	71	68	18	2
		Embezzlement	2	0	0	0
		Extortion/Blackmail	0	0	0	0
Arrest Overview		Fraud	48	0	1	0
<ul> <li>Arrest total</li> </ul>	1,077	Gambling	0	0	0	0
<ul> <li>% change from 2008</li> </ul>	-5.4	Kidnapping	5	0	0	0
<ul> <li>Adult arrest total</li> </ul>	1,015	Pornography	1	1	0	0
<ul> <li>Juvenile arrest total</li> </ul>	62	Prostitution	0	0	0	0
		Forcible Sodomy	0	0	0	0
<ul> <li>Arrest Rate per</li> </ul>		Sexual Assault w/Object	0	0	0	0
100,000 population	3550.2	Forcible Fondling	22	3	3	0
		Incest	0	0	0	0
		Statutory Rape	3	0	0	0
		Stolen Property	1	1	0	0
		Weapon Law Violation	13	5	3	0
		Total Group "A"	957	345	141	18









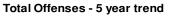
Agency/County Information

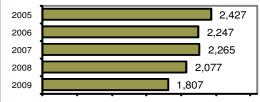
	Arrests		
Group "B" Arrests	Adult	Juvenile	
Bad Checks	2	0	
Curfew/Vagrancy	0	0	
Disorderly Conduct	14	0	
DUI	120	1	
Drunkenness	3	0	
Family Offense-nonviolent	6	0	
Liquor Law Violation	33	15	
Peeping Tom	0	0	
Runaways	0	0	
Trespass	0	0	
All Other Offenses	696	28	
Total Group "B"	874	44	

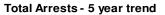
# **Bonner County Total**

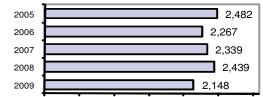
Population: 41,487 County: Bonner

	-				-	
			Offenses		Arrests	
		Group "A" Offenses	# Reported	# Cleared	Adult	Juvenile
		Murder	0	0	0	0
Offense Overview		Negligent Manslaughter	0	0	0	0
Offense total     1	,807	Forcible Rape	7	2	3	1
% change from 2008	-13.0	Robbery	4	2	2	0
<ul> <li># of cleared offenses</li> </ul>	748	Aggravated Assault	29	21	21	1
<ul> <li>Percent cleared</li> </ul>	41.4	Burglary	183	19	11	7
		Larceny	453	89	47	28
<ul> <li>Group "A" Crime Rate</li> </ul>		Motor Vehicle Theft	35	4	0	0
per 100,000 population 43	355.6	Arson	7	2	1	1
		Simple Assault	331	229	102	21
<ul> <li>Summary based reporting</li> </ul>		Intimidation	45	11	1	1
crime rate per 100,000		Bribery	0	0	0	0
population is calculated		Counterfeiting/Forgery	8	0	0	0
for other state crime		Vandalism	218	18	9	4
comparisons only. 17	730.7	Drug/Narcotics	196	182	119	30
		Drug Equipment	143	138	49	10
		Embezzlement	3	0	0	0
		Extortion/Blackmail	0	0	0	0
Arrest Overview		Fraud	68	1	1	0
Arrest total 2	2,148	Gambling	0	0	0	0
% change from 2008	-11.9	Kidnapping	6	1	1	0
Adult arrest total	,897	Pornography	1	1	0	0
<ul> <li>Juvenile arrest total</li> </ul>	251	Prostitution	0	0	0	0
		Forcible Sodomy	0	0	0	0
<ul> <li>Arrest Rate per</li> </ul>		Sexual Assault w/Object	0	0	0	0
100,000 population 51	77.5	Forcible Fondling	37	9	4	3
		Incest	0	0	0	0
		Statutory Rape	3	0	0	0
		Stolen Property	2	2	0	0
		Weapon Law Violation	28	17	8	4
		Total Group "A"	1,807	748	379	111









Agency/County Information

	Arrests		
Group "B" Arrests	Adult	Juvenile	
Bad Checks	2	0	
Curfew/Vagrancy	0	4	
Disorderly Conduct	23	1	
DUI	271	1	
Drunkenness	5	2	
Family Offense-nonviolent	9	0	
Liquor Law Violation	98	46	
Peeping Tom	0	0	
Runaways	0	0	
Trespass	0	0	
All Other Offenses	1,110	86	
Total Group "B"	1,518	140	