



# Crimes Against Persons





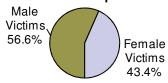
## Statewide Profile

Data counts represent the number of victims within a reported incident.

## **Crimes Against Persons**

Offenses Reported	19,307
Change from 2008	-1.8%
Rate per 100,000*	1250.7
Total Arrests	7,809

## Crimes Against Persons in 2009 Gender Comparison



25.3% of victims of crimes against persons were under 18 years of age.

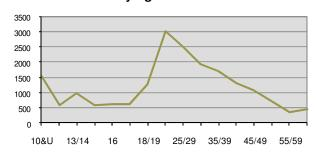
Most frequent month of crime occurrence was July; least frequent was December.

#### Crimes Against Persons by Category Offenses Distribution Murder 0.1 Negligent Manslaughter .05 Forcible Rape 2.9 Forcible Sodomy 0.5 Sexual Assault w/Object 0.4 Forcible Fondling 5.1 Aggravated Assault 14.5 Simple Assault 66.3 Intimidation 7.8 Kidnapping 1.0 Incest .09

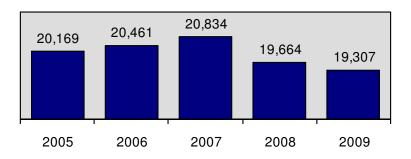
1.1

## Victims of Crimes Against Persons by Age in 2009

Statutory Rape



## Total Crimes Against Persons 5 Year Trend



# 2009 Crimes Against Persons

# Victims by Age and Gender

			_						O: 1				
	,, ,	Neg. Man-	Forc.	Forcible	Sex. Asslt.	Forc.	16.1	Agg.	Simple	Intimi-	l	Stat.	
Age	Murder	Slaughter	Rape	Sodomy	w/Object	Fondle	Kidnap	Assault	Assault	dation	Incest	Rape	Total
10 & Under													
Male	2	0	0	14	9	114	11	118	435	31	1	1	736
Female	2	1	15	13	14	333	18	73	297	32	2	2	802
11/12													
Male	0	0	0	4	1	19	1	41	257	10	0	0	333
Female	l ol	0	6	2	5	63	7	17	128	8	2	1	239
13/14													
Male	0	1	1	2	1	27	2	41	324	17	2	2	420
Female	Ö	0	58	15	9	139	11	27	238	17		36	551
15	0	- 0	30	10	J	100	- ''		200	17	'	- 50	331
Male		0		2	0		-	0.7	154	1.5	1	_	222
	0	0	0	3	0	8	1	37	154	15		3	
Female	0	0	41	3	5	77	6	16	132	15	2	51	348
16													
Male	0	0	3	3	0	12	2	46	149	12		2	229
Female	0	0	66	5	3	54	2	26	152	23	2	56	389
17													
Male	0	0	1	3	0	8	2	68	149	10	0	2	243
Female	0	0	47	3	3	40	5	27	167	24			376
18/19													
Male	0	0	3	2	0	4	3	126	312	37	0	0	487
Female		0	68	0	6	15	11	70	538	70		0	779
20/24	U	U	00	U	Ü	13	- ''	70	336	70	'	0	119
				_	_			007	005				4 054
Male .	3	0	0	5	1_	2	3	287	885	64		0	1,251
Female	0	0	95	6	7	22	26	202	1,266	140	0	0	1,764
25/29													
Male	4	1	0	1	0	3	7	195	776	61	0		1,048
Female	1	0	58	5	2	11	17	199	1,027	130	0	0	1,450
30/34													
Male	1	0	1	2	0	1	4	167	587	64	1	0	828
Female	l ol	0	32	1	6	3	13	161	781	99	0	0	1,096
35/39													,
Male	1	0	1	0	0	0	9	134	522	45	0	0	712
Female	ا أ	1	16	3	2	6	9	133	713	100		0	984
40/44		·	10	U		- 0		100	7.10	100		-	- 304
Male		4		4	0		_	100	000	45			
	1	1	0	1	0	1	2	108	398	45		0	557
Female	0	0	24	2	2	3	12	84	525	94	0	0	746
45/49													
Male	2	0	0	0	0	1	1	90	338	53	1	0	485
Female	1	0	15	0	1	3	4	69	418	78	0	0	589
50/54													
Male	0	0	0	1	0	0	0	71	252	32	0	0	356
Female	0	0	8	1	0	2	2	48	243	52	0	0	356
55/59													
Male	0	1	0	2	0	0	1	22	124	31	0	0	181
Female		0	2	0	1	0	i	14	I	27			170
60/Over		-		0				,,,	123			- 0	0
Male	1	2	0	0	0	0	0	38	159	34	0	0	234
Female									l	I			
	2	2	3	0	0	6	2	18	156	30	0	0	219
Unk Age													
Male	0	0	0	0	0	0	1	13	18	0		0	32
Female	0	0	1	0	0	5	0	8	11	0	0	0	25
Total													
Male	15	6	10	43	12	200	50	1,602	5,839	561	6	10	8,354
Female	6	4	555		66	782	146			939			
			,,,,					, ,	- 10				,,,,,,

Note: chart does not reflect 70 victim counts due to "gender unknown".

# Victim Injury by Type

Up to five different types of injuries can be entered for each victim.

			Severe	Other			
Offense	Broken Bones	Internal	Lacerations	Major	Loss of Teeth	Unconscious	Minor
Forcible Rape	2	28	3	3	0	4	90
Forcible Sodomy	0	6	0	0	0	1	8
Sexual Assault w/Object	0	8	0	0	0	0	10
Forcible Fondling	2	15	3	5	0	1	59
Aggravated Assault	191	239	281	357	39	116	574
Kidnapping/Abduction	0	8	1	6	0	3	33
Total	195	304	288	371	39	125	774

# Type of Weapon Used in Commission of Crime

Up to three different types of injuries can be entered for each offense.

	Hand	Rifle/	Other	Firearm		Blunt			Fire/			
Offense	Gun	Shotgun	Firearm	(unk type)	Knife	Object	Vehicle	Personal	Explosive	Drug	Asphyx.	Other
Murder	3	0	2	0	3	1	0	5	0	0	2	4
Neg. Manslaughter	0	0	0	0	0	0	6	1	0	0	0	0
Forcible Rape	1	0	0	0	5	1	0	533	0	3	0	3
Forcible Sodomy	0	0	0	0	0	0	0	87	0	1	0	1
Sexual Assault w/Obj	0	0	0	0	0	3	0	58	0	0	0	6
Forcible Fondling	0	0	0	0	0	1	0	803	0	0	0	5
Aggravated Assault	162	54	49	53	396	303	166	817	13	6	93	384
Kidnapping/Abduction	8	0	2	1	5	2	3	91	0	0	1	17
Total	174	54	53	54	409	311	175	2,395	13	10	96	420

# **Idaho Victims by Race/Ethnicity**

			American					
			Indian/				Non	
Offense	White	Black	Alaskan Native	Asian	Unk	Hispanic	Hispanic	Unk
Murder	19	2	0	0	0	3	17	1
Negligent Manslaughter	10	0	0	0	0	1	8	1
Forcible Rape	519	7	7	4	28	44	489	32
Forcible Sodomy	100	1	0	0	1	5	96	1
Sexual Assault w/Object	71	1	0	0	6	5	65	8
Forcible Fondling	859	11	6	3	111	88	774	128
Aggravated Assault	2,584	49	33	3	134	346	2,278	179
Simple Assault	11,690	168	191	57	688	1,223	10,676	895
Intimidation	1,372	12	6	5	119	100	1,265	149
Kidnapping/Abduction	186	0	5	1	4	31	153	12
Incest	17	0	0	0	0	1	16	0
Statutory Rape	199	2	1	0	15	21	169	27
Total	17,626	253	249	73	1,106	1,868	16,006	1,433

# Relationship of Victim to Offender (s) by Offense

Count represents the victim's relationship to single or multiple offenders within each incident.

Relationship	Murder	Neg. Man- Slaughter	Forc. Rape	Forcible Sodomy	Sex. Asslt. w/Object	Forc. Fondle	Kidnap	Agg. Asslt.	Simple Asslt.	Intimi- dation	Incest	Stat. Rape
Spouse	3	0	14	0	4	3	17	287	1,893	113	0	0
Common-law Spouse	0	0	2	0	0	0	6	51	336	11	0	0
Parent	1	0	0	0	0	0	1	71	516	23	0	0
Sibling	0	3	9	7	2	74	0	69	379	26	9	0
Child	5	0	21	13	9	128	17	220	730	31	4	0
Grandparent	0	0	0	0	0	0	0	1	23	5	0	0
Grandchild	1	0	2	1	5	51	2	5	25	1	0	0
In-Law	1	0	3	0	2	3	0	17	90	25	0	0
Stepparent	0	0	1	0	0	5	0	10	93	6	0	0
Stepchild	0	0	9	0	5	47	4	24	142	1	0	0
Stepsibling	0	0	1	3	0	33	0	2	19	0	2	0
Other Family	1	0	10	9	4	125	8	36	200	18	2	0
Acquaintance	3	0	183	31	21	244	23	749	3,077	461	0	0
Friend	1	3	92	16	9	64	19	136	504	53	0	3
Neighbor	0	0	4	2	1	20	2	65	192	68	0	0
Babysittee	0	0	0	0	2	24	0	6	17	0	0	0
Boy/Girlfriend	1	0	68	9	8	54	31	416	2,183	178	0	0
Child of Boy/Girlfriend	1	0	3	4	3	27	0	11	57	1	0	0
Homosexual Relation	0	0	0	1	0	0	0	18	65	2	0	0
Ex-Spouse	0	0	9	0	1	0	23	43	241	86	0	0
Employee	0	0	2	1	1	1	0	3	33	2	0	0
Employer	0	0	0	0	0	0	0	5	15	9	0	0
Otherwise Known	2	1	43	3	7	70	13	298	1,293	234	0	1
Unknow n	7	2	62	6	2	68	34	507	962	148	0	5
Stranger	2	2	53	10	6	24	54	612	1,378	166	0	2
Victim is Offender	0	0	0	0	0	9	0	153	1,775	35	8	0

## **Relational Category**

Intimate Partner Violence 2008 2009 6,143 6,183

up 0.7%

Data counts indicate those relationships in which two individuals now have or have had an intimate relationship with one another.

Intimate Par	rtner Violence	)
Victim Type	Reported	<u>Distribution</u>
Spouse	2,334	37.7
Boy/Girlfriend	2,954	47.8
Common-law Spouse	406	6.7
Ex-Spouse	403	6.5
Homosexual Relation	86	1.4)

Violence Against Children up 1.3% 2008 2009 1,637 1,659

Data counts indicate those relationships in which the offender is identified as having a parental, guardian, or caretaker role with the victim.

Violence Ag	gainst Children	
Victim Type	Reported	Distribution
Child	1,178	71.0
Stepchild	232	14.0
Child of Boy/Girlfriend	107	6.4
Grandchild	93	5.6
Babysittee	49	3.0

Family Violence down 2008 6.2% 2,080 1,951

Data counts indicate those relationships in which the victim and the offender are related by blood or marriage. Excluded are those relationships listed in another category.

	Family Violence	
Victim Type Parent Sibling Other Family In-Law Stepparent Stepsibling Grandparent	Reported 614 579 413 141 115 60 29	Distribution 31.5 29.7 21.2 7.2 5.9 3.1 1.5

Other Relational Violence down 2008 2009 4.8% 6,510 6,195

Data counts indicate those relationships that are not classified under the other categories listed above.

,	Other Rela	tional Violenc	e \
Victim Acquair Friend Neighbor Employ	ntance	Reported 4,858 911 354 72	<u>Distribution</u> 78.4 14.7 5.7 1.2

## Murder

Definition - The willful killing of one human being by another -

<u>Murder</u>	
Offenses Reported	31
Change from 2008	24.0%
Rate per 100,000*	2.0
Total Arrests	20,

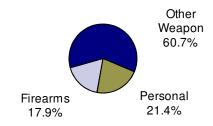
The classification of this offense is based solely on police investigation as opposed to the determination of a court, medical examiner, coroner, jury, or other judicial body. Deaths caused by negligence, suicide, accident, or justifiable homicide are not included in the offense of murder. Attempts and assaults to murder are classified as aggravated assaults and not as murder.

Relationship of Victim to Offende	er(s)
Acquaintance	12.9%
Family Relationship	38.7%
(excluding relationships identified in another category)	
Intimate Partner	12.9%
Stranger	12.9%

51.6% of murder incidents occurred at a residence.

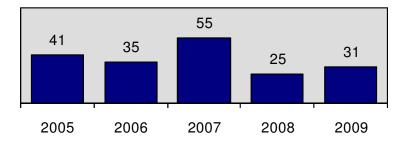
10.0% of murder arrestees were juveniles.

## Murder Incidents by Type of Weapons Used in 2009



Arrestee Information				
/	Ad	lult	Juv	enile
Race White Black Indian Asian	Male 14 0 1 0	Female 3 0 0	Male 2 0 0 0 0	Female 0 0 0 0
Unknown	0	0	0	Ö
Ethnicity Non Hispanic Hispanic Unknown	11 4 0	3 0 0	1 1 0	0 0 0

# Murder 5 Year Trend



## Forcible Sex Offenses

#### Definition

Any sexual act directed against another person, forcible and/or against that person's will; or not forcible or against the person's will where the victim is incapable of giving consent -

#### **Forcible Sex Offenses**

Offenses Reported	1,735
Change from 2008	5.0%
Rate per 100,000*	112.4
Total Arrests	396

27.0% of forcible sex offense arrestees were juveniles.

Relationship of Victim to Offender(s)

Family Relationship
(excluding relationships identified in another category)

Acquaintance
Otherwise Known
Friend
Intimate Partner

33.5%

27.6%

10.4%

10.4%

#### Forcible Sex Offenses Category

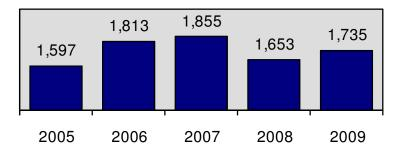
Offenses	<b>Distribution</b>
Forcible Rape	32.6
Forcible Sodomy	5.9
Sexual Assault w/Object	4.5
Forcible Fondling	57.1

29.5% of victims of forcible sex offenses were 10 years of age or younger.

#### Arrestee Information

•				1
	Α	dult	Ju	venile
Race	Male	Female	Male	Female
White	259	10	98	4
Black	6	0	1	0
Indian	4	0	1	0
Asian	1	0	0	0
Unknown	8	1	3	0
Ethnicity				
Non Hispanic	210	10	89	3
Hispanic	53	0	9	0
Unknown	15	1	5	1/
\		1		' /

# Total Forcible Sex Offenses 5 Year Trend



# 2009 Forcible Sex Offenses

## **Forcible Rape**

#### Definition

- The carnal knowledge of a person, forcible and/or against that person's will; or not forcible or against the person's will where the victim is incapable of giving consent -

## Forcible Rape

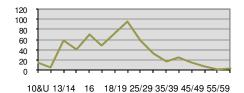
Offenses Reported	565
Change from 2008	2.4%
Rate per 100,000*	36.6
Total Arrests	121

Attempts to rape are included in this category. Statutory rape (without force) is not included, having a classification of its own.

## Arrestee Information

	Α	dult	Ju	enile/
<u>Race</u>		Female		Female
White	83	1	28	0
Black	4	0	0	0
Indian	2	0	0	0
Asian	0	0	0	0
Unknown	3	0	0	0
<u>Ethnicity</u>				
Non Hispanic	70	1	23	0
Hispanic .	16	0	4	0
Unknown	6	0	1	0

## Victims of Forcible Rape by Age in 2009



42.1% of rape victims were under 18 years of age.

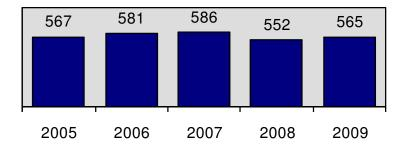
## Relationship of Victim to Offender(s)

Acquaintance	32.4%
Otherwise Known	7.6%
Intimate Partner	16.5%
Friend	16.3%
Family Relationship	9.9%
(excluding relationships identified in another category)	

23.1% of forcible rape arrestees were juveniles.

74.7% of rapes occurred at a residence.

# Forcible Rape 5 Year Trend



# 2009 Idaho Group "A" Crime

## **Forcible Sodomy**

Definition - The oral or anal sexual intercourse with another person, forcible and/or against that person's will; or not forcible or against the person's will where the victim is incapable of giving consent -

#### Forcible Sodomy

102
34.2%
6.6
30

20.0% of forcible sodomy offense arrestees were juveniles.

Relationship of Victim to C	Offender(s)
Family Relationship	32.4%
Acquaintance	30.4%
Intimate Partner	9.8%
Friend	15.7%
Stranger	9.8%,
_	,

Arrestee Information				
'	А	Adult		venile
Race White Black Indian Asian Unknown	Male 22 0 0 0	Female 2 0 0 0 0 0	Male 6 0 0 0	Female 0 0 0 0 0
Ethnicity Non Hispanic Hispanic Unknown	18 4 0	2 0 0	6 0 0	0 0 0

26.5% of forcible sodomy victims were under 10 years old.

## Sexual Assault with an Object

Definition - To use an object or instrument (anything other than the offender's genitalia) to unlawfully penetrate the genital or anal opening of the body of another person, forcible and/or against that person's will; or not forcible or against the person's will where the victim is incapable of giving consent -

## Sexual Assault w/Object

Offenses Reported	78
Change from 2008	56.0%
Rate per 100,000*	5.0
Total Arrests	16)

12.5% of sexual assault with an object arrestees were juveniles.

Relationship of Victim to	Offender(s)
Family Relationship	34.6%
Acquaintance Intimate Partner	26.9%
Intimate Partner	16.7%
Friend	11.5%

	Adult		Juvenile	
<u>Race</u> White	Male 12	Female 2	Male 2	Female
Black	0	0	0	0
Indian Asian	0	0	0	0
Unknown	0	0	0	0
Ethnicity Non Hispanic Hispanic	7 4	2	1	0

Arrestee Information

64.1% of sexual assault with an object victims were under 18 years old.

0

0

0

Unknown

<sup>\*</sup> Adjusted population base: 1,543,741.

# 2009 Forcible Sex Offenses

## **Forcible Fondling**

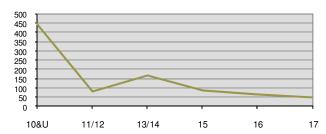
Definition - The touching of the private body parts of another person for the purpose of sexual gratification, forcible and/or against that person's will; or not forcible or against the person's will where the victim is incapable of giving consent -

## **Forcible Fondling**

Offenses Reported 990
Change from 2008 1.5%
Rate per 100,000\* 64.1
Total Arrests 229

This offense is an element of forcible rape, forcible sodomy, and sexual assault with an object; therefore, only reported when it is the sole forcible sex offense committed against a victim.

# Juvenile Victims of Forcible Fondling by Age in 2009



# Relationship of Victim to Offender(s) Family Relationship 47.1% Acquaintance 24.6%

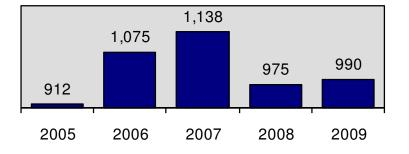
Acquaintance24.6%Otherwise Known7.1%Friend6.7%Boy/girlfriend5.5%

45.2% of forcible fondling victims were 10 years of age or younger.

31.0% of forcible fondling arrestees were juveniles.

Arrestee Information					
	Α	dult	Ju	enile \	
Race White Black Indian Asian Unknown	Male 142 2 2 1 5	Female 5 0 0 0 1	Male 62 1 1 0 3	Female 4 0 0 0 0 0 0	
Ethnicity Non Hispanic Hispanic Unknown	115 29 8	5 0 1	59 4 4	3 0 1	

# Forcible Fondling 5 Year Trend



# **Aggravated Assault**

#### Definition

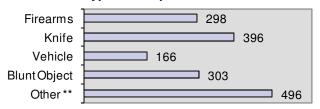
- An unlawful attack by one person upon another wherein the offender uses a weapon or displays it in a threatening manner, or the victim suffers obvious severe or aggravated bodily injury involving apparent broken bones, loss of teeth, possible internal injury, severe laceration, or loss of consciousness -

#### **Aggravated Assault**

Offenses Reported	2,803
Change from 2008	5.2%
Rate per 100,000*	181.6
Total Arrests	1,319

50.6% of aggravated assault incidents occurred at a residence.

# Aggravated Assault Incidents by Type of Weapons Used in 2009



Arrestee Information Adult Juvenile Female Male Female Race Male White 899 164 134 24 Black 28 4 2 3 Indian 13 4 0 1 Asian 8 0 1 3 0 Unknown 26 4 Ethnicity 22 Non Hispanic 772 146 125 Hispanic 164 18 13 4

38

12

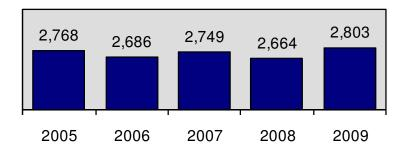
4

It is not necessary that a victim sustain an injury from an aggravated assault when the weapon used has the potential to cause serious personal injury. Attempted murders are included in this category.

Relationship of Victim to Offender(s)	)
Acquaintance	26.7%
Intimate Partner	29.1%
Stranger	21.8%
Otherwise Known	10.6%
Family Relationship	16.2%
(excluding relationships identified in another category)	)

12.8% of aggravated assault arrestees were juveniles.

# Aggravated Assault 5 Year Trend



<sup>\*</sup> Adjusted population base: 1,543,741. \*\*Other excludes personal (hand, fist, feet, etc.) weapon.

Unknown

## Simple Assault

#### Definition

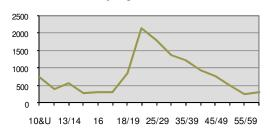
- An unlawful physical attack by one person upon another where neither the offender displays a weapon, nor the victim suffers obvious severe or aggravated bodily injury involving apparent broken bones, loss of teeth, possible internal injury, severe laceration, or loss of consciousness -

## **Simple Assault**

Offenses Reported	12,794
Change from 2008	-3.5%
Rate per 100,000*	828.8
Total Arrests	5,680

53.6% of simple assaults occurred at a residence.

# Simple Assault Victims by Age in 2009



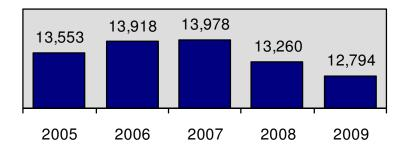
## Relationship of Victim to Offender(s)

ı		
	Intimate Partner	36.9%
I	Acquaintance	24.1%
I	Family Relationship	17.3%
ı	(excluding relationships identified in another category)	
I	Otherwise Known	10.1%
	Victim/Offender	13.9%
	\	. 5.5 / 5

19.0% of simple assault arrestees were juveniles.

Arrestee Information					
	Ac	dult	Ju	enile '	
Race White Black Indian Asian Unknown	Male 3,087 94 84 21 69	Female 1,160 15 21 10 37	Male 695 28 16 2 33	Female 276 9 12 1	
Ethnicity Non Hispanic Hispanic Unknown	2,742 482 131	1,068 113 62	610 115 49	256 39 13	

# Simple Assault 5 Year Trend



<sup>\*</sup> Adjusted population base: 1,543,741.

## **Intimidation**

#### Definition

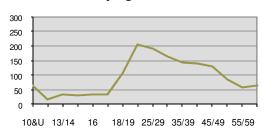
- To unlawfully place another person in reasonable fear of bodily harm through the use of threatening words and/or other conduct, but without displaying a weapon or subjecting the victim to actual physical attack -

## <u>Intimidation</u>

Offenses Reported	1,514
Change from 2008	-3.9%
Rate per 100,000*	98.1
Total Arrests	290

Intimidation can be made in person, by telephone, or in writing. Stalking incidents and bomb threats are included in this category.

# Victims of Intimidation by Age in 2009



#### Arrestee Information Adult Juvenile Female Race Male Female Male White 179 37 36 Black 4 1 1 0 Indian 6 0 0 0 Asian 2 0 0 0 Unknown 2 2 0 13 Ethnicity Non Hispanic 7 167 34 36 Hispanic 0 19 0 1 Unknown 5 18 3

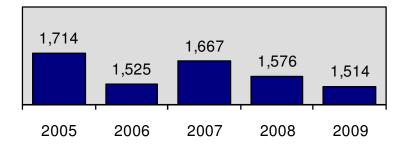
## Relationship of Victim to Offender(s)

Acquaintance	30.4%
Otherwise Known	15.5%
Intimate Partner	25.8%
Family Relationship	9.0%
(excluding relationships identified in another category)	
Stranger	11.0%
<b>\</b>	

15.9% of intimidation arrestees were juveniles.

55.2% of intimidation incidents occurred at a residence.

# Intimidation 5 Year Trend



## **Kidnapping/Abduction**

#### Definition

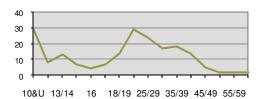
- The unlawful seizure, transportation, and/or detention of a person against his/her will, or a minor without the consent of his/her custodial parent(s) or legal guardian -

## Kidnapping/Abduction

Reported Offenses 196
Change from 2008 -15.9%
Rate per 100,000\* 12.7
(Total Arrests 42

34.7% of kidnapping/ abduction victims were under 18 years old. Although the object of a kidnap may be to obtain money or property, kidnapping is a crime against persons. This offense includes not only kidnapping and abduction, but hostage taking as well. This category is intended to capture information on only the persons actually kidnapped or abducted, not those persons or organizations paying ransoms. Therefore, for each offense of kidnapping, the victims are only the persons taken or detained against their will.

# Kidnapping/Abduction Victims by Age in 2009

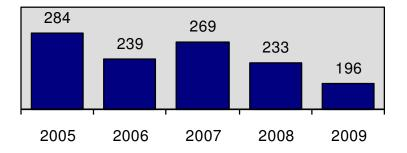


Relationship of Victim to Offe	ender(s)
Intimate Partner	39.3%
Acquaintance	11.7%
Child/Stepchild/Grandchild	11.7%
Otherwise Known	6.6%
Stranger	27.6%)
_	

#### Arrestee Information Adult Juvenile Female Male Female Race Male White 34 3 Black 0 0 0 1 2 Indian 0 0 1 0 0 0 0 Asian 0 Unknown 0 0 0 **Ethnicity** Non Hispanic 32 2 1 0 Hispanic 4 1 0 0 Unknown 1 1 0 0

# Kidnapping/Abduction 5 Year Trend

51.0% of incidents of kidnapping/abduction were from a residence.



<sup>\*</sup> Adjusted population base: 1,543,741.

## **Nonforcible Sex Offenses**

#### **Incest**

Offenses Reported 17
Change from 2008 30.8%
Rate per 100,000\* 1.1
Total Arrests 6

## **Incest**

Definition - Nonforcible sexual intercourse with persons who are related to each other within the degrees wherein marriage is prohibited by law -

Relationship	Λf	Victim	tο	Offender/s	١
Relationship	ΟI	VICUIII	ιΟ	Offender(S	.)

Sibling 52.9% Child 23.5% Other Family Member 11.8%

Arrestee Information					
•	Α	dult	Ju	venile	
Race	Male	Female	Male	Female	
White	1	2	1	2	
Black	0	0	0	0	
Indian	0	0	0	0	
Asian	0	0	0	0	
Unknown	0	0	0	0	
Ethnicity					
Non Hispanic	1	2	1	2	
Hispanic	0	0	0	0	
<b>\</b> Unknown	0	0	0	0,	
		l		' /	

## **Statutory Rape**

Offenses Reported 217
Change from 2008 -9.6%
Rate per 100,000\* 14.1
Total Arrests 56

Statutory age of consent in Idaho is 18 years of age.

## **Statutory Rape**

Definition - Nonforcible sexual intercourse with a person who is under the statutory age of consent -

Arrestee Information				
(	Adult		Juvenile	
<u>Race</u>	Male	Female	Male	Female
White	47	5	0	0
Black	1	1	0	0
Indian	0	0	0	0
Asian	1	0	0	0
Unknown	1	0	0	0
Ethnicity Non Hispanic	32	6	0	0
Hispanic	12	0	0	0
Unknown	6	0	0	%

<sup>\*</sup> Adjusted population base: 1,543,741.