Agency 2009 Crime Report

Challis Police Department

Population: 895 County: Custer

Offense Overview

 Offense total 	16
% change from 2008	-66.0
# of cleared offenses	6

• Percent cleared 37.5

• Group "A" Crime Rate per 100,000 population 1787.7

 Summary based reporting crime rate per 100,000 population is calculated for other state crime comparisons only.

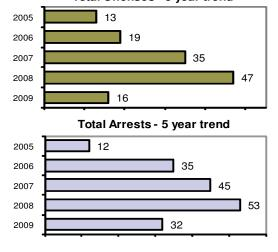
Arrest Overview

Arrest total	32
% change from 2008	-39.6
 Adult arrest total 	25
 Juvenile arrest total 	7

Arrest Rate per 100,000 population 3575.4

	Offenses		Arre	ests
Group "A" Offenses	# Reported	# Cleared	Adult	Juvenile
Murder	0	0	0	0
Negligent Manslaughter	0	0	0	0
Forcible Rape	1	1	1	0
Robbery	0	0	0	0
Aggravated Assault	1	1	1	0
Burglary	2	0	0	0
Larceny	2	0	0	0
Motor Vehicle Theft	1	0	0	0
Arson	0	0	0	0
Simple Assault	2	1	1	0
Intimidation	3	0	0	0
Bribery	0	0	0	0
Counterfeiting/Forgery	0	0	0	0
Vandalism	0	0	0	0
Drug/Narcotics	1	1	0	3
Drug Equipment	1	1	1	0
Embezzlement	0	0	0	0
Extortion/Blackmail	0	0	0	0
Fraud	1	0	0	0
Gambling	0	0	0	0
Kidnapping	0	0	0	0
Pornography	0	0	0	0
Prostitution	0	0	0	0
Forcible Sodomy	0	0	0	0
Sexual Assault w/Object	0	0	0	0
Forcible Fondling	0	0	0	0
Incest	0	0	0	0
Statutory Rape	0	0	0	0
Stolen Property	0	0	0	0
Weapon Law Violation	1	1	1	0
Total Group "A"	16	6	5	3

Total Offenses - 5 year trend



	Arrests		
Group "B" Arrests	Adult	Juvenile	
Bad Checks	0	0	
Curfew/Vagrancy	0	0	
Disorderly Conduct	3	2	
DUI	4	0	
Drunkenness	0	0	
Family Offense-nonviolent	0	0	
Liquor Law Violation	3	0	
Peeping Tom	0	0	
Runaways	0	0	
Trespass	0	0	
All Other Offenses	10	2	
Total Group "B"	20	4	

Agency 2009 Crime Report

Custer County Sheriff

38.5

Population: 3,333 County: Custer

Offense Overview • Offense total

Percent cleared

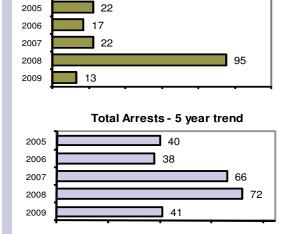
- Offense total
 % change from 2008
 # of cleared offenses
 5
- Group "A" Crime Rate per 100,000 population 390.0
- Summary based reporting crime rate per 100,000 population is calculated for other state crime comparisons only.

Arrest Overview

- Arrest total 41
 % change from 2008 -43.1
 Adult arrest total 40
 Juvenile arrest total 1
- Arrest Rate per 100,000 population 1230.1

	Offenses		Arre	ests
Group "A" Offenses	# Reported	# Cleared	Adult	Juvenile
Murder	0	0	0	0
Negligent Manslaughter	0	0	0	0
Forcible Rape	0	0	0	0
Robbery	0	0	0	0
Aggravated Assault	3	3	3	0
Burglary	0	0	0	0
Larceny	3	0	0	0
Motor Vehicle Theft	0	0	0	0
Arson	0	0	0	0
Simple Assault	2	0	0	0
Intimidation	2	0	0	0
Bribery	0	0	0	0
Counterfeiting/Forgery	0	0	0	0
Vandalism	2	1	1	0
Drug/Narcotics	1	1	1	0
Drug Equipment	0	0	0	0
Embezzlement	0	0	0	0
Extortion/Blackmail	0	0	0	0
Fraud	0	0	0	0
Gambling	0	0	0	0
Kidnapping	0	0	0	0
Pornography	0	0	0	0
Prostitution	0	0	0	0
Forcible Sodomy	0	0	0	0
Sexual Assault w/Object	0	0	0	0
Forcible Fondling	0	0	0	0
Incest	0	0	0	0
Statutory Rape	0	0	0	0
Stolen Property	0	0	0	0
Weapon Law Violation	0	0	0	0
Total Group "A"	13	5	5	0

Total Offenses - 5 year trend



	Arrests		
Group "B" Arrests	Adult Juvenil		
Bad Checks	0	0	
Curfew/Vagrancy	0	0	
Disorderly Conduct	0	0	
DUI	9	0	
Drunkenness	0	0	
Family Offense-nonviolent	0	0	
Liquor Law Violation	8	0	
Peeping Tom	0	0	
Runaways	0	0	
Trespass	0	0	
All Other Offenses	18	1	
Total Group "B"	35	1	

Agency 2009 Crime Report

Custer County Total

Population: 4,228 County: Custer

Offense Overview	
 Offense total 	29
• % change from 2008	-79.6
# of cleared offenses	11
Percent cleared	37.9
Group "A" Crime Rate	

per 100,000 population 685.9
Summary based reporting crime rate per 100,000

population is calculated for other state crime comparisons only. 307.5

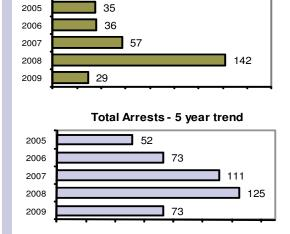
Arrest Overview

Arrest total
% change from 2008
Adult arrest total
Juvenile arrest total
8

• Arrest Rate per 100,000 population 1726.6

	Offenses		Arre	ests
Group "A" Offenses	# Reported	# Cleared	Adult	Juvenile
Murder	0	0	0	0
Negligent Manslaughter	0	0	0	0
Forcible Rape	1	1	1	0
Robbery	0	0	0	0
Aggravated Assault	4	4	4	0
Burglary	2	0	0	0
Larceny	5	0	0	0
Motor Vehicle Theft	1	0	0	0
Arson	0	0	0	0
Simple Assault	4	1	1	0
Intimidation	5	0	0	0
Bribery	0	0	0	0
Counterfeiting/Forgery	0	0	0	0
Vandalism	2	1	1	0
Drug/Narcotics	2	2	1	3
Drug Equipment	1	1	1	0
Embezzlement	0	0	0	0
Extortion/Blackmail	0	0	0	0
Fraud	1	0	0	0
Gambling	0	0	0	0
Kidnapping	0	0	0	0
Pornography	0	0	0	0
Prostitution	0	0	0	0
Forcible Sodomy	0	0	0	0
Sexual Assault w/Object	0	0	0	0
Forcible Fondling	0	0	0	0
Incest	0	0	0	0
Statutory Rape	0	0	0	0
Stolen Property	0	0	0	0
Weapon Law Violation	1	1	1	0
Total Group "A"	29	11	10	3

Total Offenses - 5 year trend



	Arrests		
Group "B" Arrests	Adult Juvenile		
Bad Checks	0	0	
Curfew/Vagrancy	0	0	
Disorderly Conduct	3	2	
DUI	13	0	
Drunkenness	0	0	
Family Offense-nonviolent	0	0	
Liquor Law Violation	11	0	
Peeping Tom	0	0	
Runaways	0	0	
Trespass	0	0	
All Other Offenses	28	3	
Total Group "B"	55	5	