Agency 2009 Crime Report

Mountain Home Police Department

Population: 12,482 County: Elmore

Offense Overview

 Offense total 	904
% change from 2008	-25.7
# of cleared offenses	199
 Percent cleared 	22.0

- Group "A" Crime Rate per 100,000 population 7242.4
- Summary based reporting crime rate per 100,000 population is calculated for other state crime comparisons only.

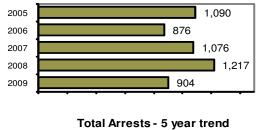
Arrest Overview

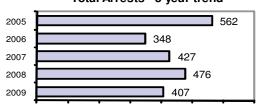
 Arrest total 	407
% change from 2008	-14.5
 Adult arrest total 	307
 Juvenile arrest total 	100

• Arrest Rate per 100,000 population 3260.7

_	Offe	nses	Arre	ests
Group "A" Offenses	# Reported	# Cleared	Adult	Juvenile
Murder	0	0	0	0
Negligent Manslaughter	1	0	0	0
Forcible Rape	10	4	5	0
Robbery	1	0	0	0
Aggravated Assault	29	14	10	0
Burglary	48	3	1	4
Larceny	283	37	18	7
Motor Vehicle Theft	9	2	1	0
Arson	2	1	1	0
Simple Assault	146	73	31	2
Intimidation	16	5	1	1
Bribery	0	0	0	0
Counterfeiting/Forgery	11	2	2	0
Vandalism	181	11	2	0
Drug/Narcotics	21	17	9	5
Drug Equipment	22	17	2	2
Embezzlement	2	1	1	0
Extortion/Blackmail	0	0	0	0
Fraud	80	1	1	0
Gambling	0	0	0	0
Kidnapping	4	0	0	0
Pornography	2	0	0	0
Prostitution	0	0	0	0
Forcible Sodomy	0	0	0	0
Sexual Assault w/Object	3	0	1	0
Forcible Fondling	14	0	0	0
Incest	0	0	0	0
Statutory Rape	2	1	0	0
Stolen Property	5	2	0	0
Weapon Law Violation	12	8	2	2
Total Group "A"	904	199	88	23

Total Offenses - 5 year trend





	Arrests		
Group "B" Arrests	Adult Juvenile		
Bad Checks	1	0	
Curfew/Vagrancy	1	17	
Disorderly Conduct	13	0	
DUI	53	1	
Drunkenness	0	0	
Family Offense-nonviolent	3	0	
Liquor Law Violation	31	13	
Peeping Tom	0	0	
Runaways	0	25	
Trespass	2	10	
All Other Offenses	115	11	
Total Group "B"	219	77	

Agency 2009 Crime Report

Elmore County Sheriff

Population: 16,385 County: Elmore

Offense Overview

 Offense total 	251
% change from 2008	6.4
# of cleared offenses	88
 Percent cleared 	35.1

- Group "A" Crime Rate per 100,000 population 1531.9
- Summary based reporting crime rate per 100,000 population is calculated for other state crime comparisons only.

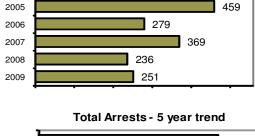
Arrest Overview

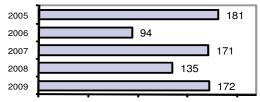
172
27.4
153
19

Arrest Rate per 100,000 population 1049.7

		nses	Arre	ests
Group "A" Offenses	# Reported	# Cleared	Adult	Juvenile
Murder	0	0	0	1
Negligent Manslaughter	1	1	0	0
Forcible Rape	3	1	0	0
Robbery	2	1	2	0
Aggravated Assault	12	7	6	0
Burglary	20	2	0	0
Larceny	51	10	3	0
Motor Vehicle Theft	6	2	2	0
Arson	0	0	0	0
Simple Assault	39	22	10	0
Intimidation	5	2	0	0
Bribery	0	0	0	0
Counterfeiting/Forgery	1	1	0	0
Vandalism	40	1	0	0
Drug/Narcotics	16	12	11	0
Drug Equipment	18	14	7	0
Embezzlement	0	0	0	0
Extortion/Blackmail	1	0	0	0
Fraud	16	1	1	0
Gambling	0	0	0	0
Kidnapping	1	1	0	0
Pornography	0	0	0	0
Prostitution	0	0	0	0
Forcible Sodomy	2	2	0	0
Sexual Assault w/Object	0	0	0	0
Forcible Fondling	7	3	0	0
Incest	0	0	0	0
Statutory Rape	2	0	0	0
Stolen Property	4	2	1	0
Weapon Law Violation	4	3	0	0
Total Group "A"	251	88	43	1

Total Offenses - 5 year trend





	Arrests		
Group "B" Arrests	Adult Juvenil		
Bad Checks	0	0	
Curfew/Vagrancy	0	2	
Disorderly Conduct	1	0	
DUI	38	0	
Drunkenness	0	0	
Family Offense-nonviolent	3	0	
Liquor Law Violation	9	7	
Peeping Tom	0	0	
Runaways	0	7	
Trespass	6	0	
All Other Offenses	53	2	
Total Group "B"	110	18	

Agency 2009 Crime Report

Elmore County Total

Population: 28,867 County: Elmore

Offense Overview

Offense total 1,155
% change from 2008 -20.5
of cleared offenses 287
Percent cleared 24.8

• Group "A" Crime Rate per 100,000 population 4001.1

 Summary based reporting crime rate per 100,000 population is calculated for other state crime comparisons only.

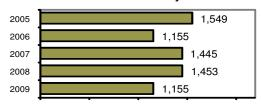
Arrest Overview

Arrest total 579
% change from 2008 -5.2
Adult arrest total 460
Juvenile arrest total 119

Arrest Rate per 100,000 population 2005.8

	Offenses		Arre	ests
Group "A" Offenses	# Reported	# Cleared	Adult	Juvenile
Murder	0	0	0	1
Negligent Manslaughter	2	1	0	0
Forcible Rape	13	5	5	0
Robbery	3	1	2	0
Aggravated Assault	41	21	16	0
Burglary	68	5	1	4
Larceny	334	47	21	7
Motor Vehicle Theft	15	4	3	0
Arson	2	1	1	0
Simple Assault	185	95	41	2
Intimidation	21	7	1	1
Bribery	0	0	0	0
Counterfeiting/Forgery	12	3	2	0
Vandalism	221	12	2	0
Drug/Narcotics	37	29	20	5
Drug Equipment	40	31	9	2
Embezzlement	2	1	1	0
Extortion/Blackmail	1	0	0	0
Fraud	96	2	2	0
Gambling	0	0	0	0
Kidnapping	5	1	0	0
Pornography	2	0	0	0
Prostitution	0	0	0	0
Forcible Sodomy	2	2	0	0
Sexual Assault w/Object	3	0	1	0
Forcible Fondling	21	3	0	0
Incest	0	0	0	0
Statutory Rape	4	1	0	0
Stolen Property	9	4	1	0
Weapon Law Violation	16	11	2	2
Total Group "A"	1,155	287	131	24

Total Offenses - 5 year trend



Total Arrests - 5 year trend



	Arrests		
Group "B" Arrests	Adult Juvenil		
Bad Checks	1	0	
Curfew/Vagrancy	1	19	
Disorderly Conduct	14	0	
DUI	91	1	
Drunkenness	0	0	
Family Offense-nonviolent	6	0	
Liquor Law Violation	40	20	
Peeping Tom	0	0	
Runaways	0	32	
Trespass	8	10	
All Other Offenses	168	13	
Total Group "B"	329	95	