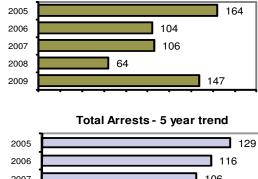
Agency 2009 Crime Report

St. Anthony Police Department

Population: 3,409 County: Fremont

			Offe	nses	Arre	ests	
			Group "A" Offenses	# Reported	# Cleared	Adult	Juvenile
			Murder	0	0	0	0
	Offense Overview		Negligent Manslaughter	0	0	0	0
	 Offense total 	147	Forcible Rape	1	0	0	0
	 % change from 2008 	129.7	Robbery	0	0	0	0
	 # of cleared offenses 	57	Aggravated Assault	6	5	3	2
	 Percent cleared 	38.8	Burglary	0	0	0	0
			Larceny	56	9	5	5
	 Group "A" Crime Rate 		Motor Vehicle Theft	2	0	0	0
	per 100,000 population	4312.1	Arson	0	0	0	0
			Simple Assault	28	23	11	1
	 Summary based reportin 	g	Intimidation	0	0	0	0
	crime rate per 100,000		Bribery	0	0	0	0
	population is calculated		Counterfeiting/Forgery	0	0	0	0
	for other state crime		Vandalism	27	3	0	1
	comparisons only.	1906.7	Drug/Narcotics	8	8	6	0
			Drug Equipment	6	6	0	0
			Embezzlement	1	1	1	0
			Extortion/Blackmail	0	0	0	0
	Arrest Overview		Fraud	10	2	0	0
	 Arrest total 	126	Gambling	0	0	0	0
	 % change from 2008 	61.5	Kidnapping	1	0	0	0
	 Adult arrest total 	94	Pornography	0	0	0	0
	 Juvenile arrest total 	32	Prostitution	0	0	0	0
			Forcible Sodomy	0	0	0	0
	 Arrest Rate per 		Sexual Assault w/Object		0	0	0
	100,000 population	3696.1	Forcible Fondling	0	0	0	0
			Incest	0	0	0	0
			Statutory Rape	1	0	0	0
			Stolen Property	0	0	0	0
			Weapon Law Violation	0	0	0	0
			Total Group "A"	147	57	26	9





2007	106
2008	78
2009	126
٩	

Agency/County Information

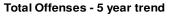
	Arrests	
Group "B" Arrests	Adult	Juvenile
Bad Checks	0	0
Curfew/Vagrancy	0	4
Disorderly Conduct	0	0
DUI	25	0
Drunkenness	2	0
Family Offense-nonviolent	2	0
Liquor Law Violation	8	6
Peeping Tom	0	0
Runaways	0	0
Trespass	0	0
All Other Offenses	31	13
Total Group "B"	68	23

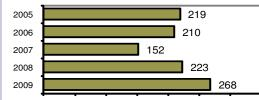
Agency 2009 Crime Report

Fremont County Sheriff

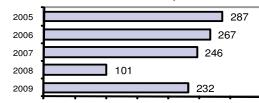
Population: 9,178 County: Fremont

	-		Offenses		Arrests	
		Group "A" Offenses	# Reported	# Cleared	Adult	Juvenile
		Murder	0	0	0	0
Offense Overview		Negligent Manslaughter	0	0	0	0
 Offense total 	268	Forcible Rape	1	1	0	0
 % change from 2008 	20.2	Robbery	0	0	0	0
 # of cleared offenses 	147	Aggravated Assault	5	4	3	0
 Percent cleared 	54.9	Burglary	13	6	6	3
		Larceny	79	21	5	0
 Group "A" Crime Rate 		Motor Vehicle Theft	4	1	0	1
per 100,000 population	2920.0	Arson	0	0	0	0
		Simple Assault	52	46	22	5
 Summary based reportir 	ng	Intimidation	1	1	0	0
crime rate per 100,000		Bribery	0	0	0	0
population is calculated		Counterfeiting/Forgery	1	0	0	0
for other state crime		Vandalism	57	25	2	3
comparisons only.	1111.4	Drug/Narcotics	29	22	13	7
		Drug Equipment	5	5	3	0
		Embezzlement	0	0	0	0
		Extortion/Blackmail	0	0	0	0
Arrest Overview		Fraud	12	7	0	0
 Arrest total 	232	Gambling	0	0	0	0
 % change from 2008 	129.7	Kidnapping	0	0	0	0
 Adult arrest total 	178	Pornography	1	0	0	0
 Juvenile arrest total 	54	Prostitution	0	0	0	0
		Forcible Sodomy	1	1	0	0
 Arrest Rate per 		Sexual Assault w/Object	0	0	0	0
100,000 population	2527.8	Forcible Fondling	6	6	1	4
		Incest	0	0	0	0
		Statutory Rape	0	0	0	0
		Stolen Property	0	0	0	0
		Weapon Law Violation	1	1	0	1
		Total Group "A"	268	147	55	24





Total Arrests - 5 year trend



Agency/County Information

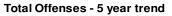
	Arrests	
Group "B" Arrests	Adult	Juvenile
Bad Checks	1	0
Curfew/Vagrancy	0	0
Disorderly Conduct	0	0
DUI	39	0
Drunkenness	0	0
Family Offense-nonviolent	0	0
Liquor Law Violation	19	10
Peeping Tom	0	0
Runaways	0	2
Trespass	2	0
All Other Offenses	62	18
Total Group "B"	123	30

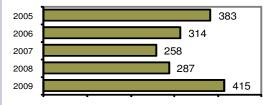
Agency 2009 Crime Report

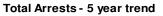
Fremont County Total

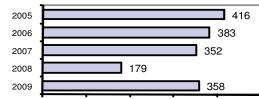
Population: 12,587 County: Fremont

Group "A" Offenses# Reported# ClearedAdultJMurder000Offense OverviewNegligent Manslaughter000• Offense total415Forcible Rape210• % change from 200844.6Robbery000	Juvenile 0 0 0 2 3 5
Offense OverviewNegligent Manslaughter00• Offense total415Forcible Rape21	0 2 3
Offense total 415 Forcible Rape 2 1 0	0 2 3
	0 2 3
• % change from 2008 44.6 Bobbery 0 0 0	2 3
	3
# of cleared offenses 204 Aggravated Assault 11 9 6	
Percent cleared 49.2 Burglary 13 6 6	5
Larceny 135 30 10	•
Group "A" Crime Rate Motor Vehicle Theft 6 1 0	1
per 100,000 population 3297.1 Arson 0 0 0	0
Simple Assault 80 69 33	6
Summary based reporting Intimidation 1 1 0	0
crime rate per 100,000 Bribery 0 0 0	0
population is calculated Counterfeiting/Forgery 1 0 0	0
for other state crime Vandalism 84 28 2	4
comparisons only. 1326.8 Drug/Narcotics 37 30 19	7
Drug Equipment 11 11 3	0
Embezzlement 1 1 1	0
Extortion/Blackmail 0 0 0	0
Arrest Overview Fraud 22 9 0	0
Arrest total 358 Gambling 0 0 0	0
% change from 2008 100.0 Kidnapping 1 0 0	0
Adult arrest total 272 Pornography 1 0 0	0
Juvenile arrest total 86 Prostitution 0 0 0	0
Forcible Sodomy 1 1 0	0
Arrest Rate per Sexual Assault w/Object 0 0 0	0
100,000 population 2844.2 Forcible Fondling 6 6 1	4
Incest 0 0 0	0
Statutory Rape 1 0 0	0
Stolen Property 0 0 0	0
Weapon Law Violation 1 1 0	1
Total Group "A" 415 204 81	33









Agency/County Information

	Arrests	
Group "B" Arrests	Adult	Juvenile
Bad Checks	1	0
Curfew/Vagrancy	0	4
Disorderly Conduct	0	0
DUI	64	0
Drunkenness	2	0
Family Offense-nonviolent	2	0
Liquor Law Violation	27	16
Peeping Tom	0	0
Runaways	0	2
Trespass	2	0
All Other Offenses	93	31
Total Group "B"	191	53

page 155