Gooding Police Department

Population: 3,180 County: Gooding

Offense Overview

Offense total 108
% change from 2008 -43.8
of cleared offenses 95
Percent cleared 88.0

• Group "A" Crime Rate per 100,000 population 3396.2

 Summary based reporting crime rate per 100,000 population is calculated for other state crime comparisons only.

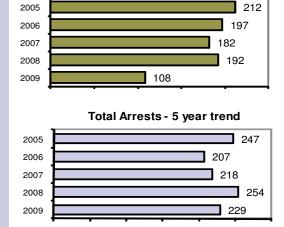
Arrest Overview

Arrest total
% change from 2008
Adult arrest total
Juvenile arrest total

Arrest Rate per 100,000 population 7201.3

	Offe	nses	Arre	ests
Group "A" Offenses	# Reported	# Cleared	Adult	Juvenile
Murder	0	0	0	0
Negligent Manslaughter	0	0	0	0
Forcible Rape	0	0	0	0
Robbery	0	0	0	0
Aggravated Assault	2	2	2	0
Burglary	6	3	2	1
Larceny	26	22	14	7
Motor Vehicle Theft	0	0	0	0
Arson	1	1	0	0
Simple Assault	26	26	23	0
Intimidation	1	1	0	0
Bribery	0	0	0	0
Counterfeiting/Forgery	2	2	2	0
Vandalism	9	6	2	4
Drug/Narcotics	11	11	11	0
Drug Equipment	8	8	3	2
Embezzlement	0	0	0	0
Extortion/Blackmail	0	0	0	0
Fraud	6	5	0	0
Gambling	0	0	0	0
Kidnapping	0	0	0	0
Pornography	0	0	0	0
Prostitution	0	0	0	0
Forcible Sodomy	0	0	0	0
Sexual Assault w/Object	0	0	0	0
Forcible Fondling	7	5	3	2
Incest	0	0	0	0
Statutory Rape	0	0	0	0
Stolen Property	0	0	0	0
Weapon Law Violation	3	3	2	1
Total Group "A"	108	95	64	17

Total Offenses - 5 year trend



	Arrests	
Group "B" Arrests	Adult	Juvenile
Bad Checks	0	0
Curfew/Vagrancy	0	10
Disorderly Conduct	6	0
DUI	28	3
Drunkenness	0	1
Family Offense-nonviolent	1	0
Liquor Law Violation	8	14
Peeping Tom	0	0
Runaways	0	1
Trespass	3	0
All Other Offenses	61	12
Total Group "B"	107	41

Hagerman Police Department

Population: 795 County: Gooding

Offense Overview

 Offense total 	8
% change from 2008	-68.0
 # of cleared offenses 	4

- Percent cleared 50.0
- Group "A" Crime Rate per 100,000 population 1006.3
- Summary based reporting crime rate per 100,000 population is calculated for other state crime comparisons only.

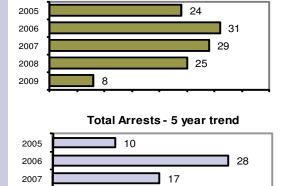
Arrest Overview

 Arrest total 	17
% change from 2008	0.0
 Adult arrest total 	17
 Juvenile arrest total 	0

Arrest Rate per 100,000 population 2138.4

	Offe	nses	Arre	ests
Group "A" Offenses	# Reported	# Cleared	Adult	Juvenile
Murder	0	0	0	0
Negligent Manslaughter	0	0	0	0
Forcible Rape	0	0	0	0
Robbery	0	0	0	0
Aggravated Assault	0	0	0	0
Burglary	0	0	0	0
Larceny	0	0	0	0
Motor Vehicle Theft	1	0	0	0
Arson	0	0	0	0
Simple Assault	4	3	3	0
Intimidation	0	0	0	0
Bribery	0	0	0	0
Counterfeiting/Forgery	0	0	0	0
Vandalism	1	0	0	0
Drug/Narcotics	1	1	1	0
Drug Equipment	0	0	0	0
Embezzlement	0	0	0	0
Extortion/Blackmail	0	0	0	0
Fraud	1	0	0	0
Gambling	0	0	0	0
Kidnapping	0	0	0	0
Pornography	0	0	0	0
Prostitution	0	0	0	0
Forcible Sodomy	0	0	0	0
Sexual Assault w/Object	0	0	0	0
Forcible Fondling	0	0	0	0
Incest	0	0	0	0
Statutory Rape	0	0	0	0
Stolen Property	0	0	0	0
Weapon Law Violation	0	0	0	0
Total Group "A"	8	4	4	0

Total Offenses - 5 year trend



17

17

	Arrests	
Group "B" Arrests	Adult	Juvenile
Bad Checks	0	0
Curfew/Vagrancy	0	0
Disorderly Conduct	0	0
DUI	4	0
Drunkenness	0	0
Family Offense-nonviolent	0	0
Liquor Law Violation	0	0
Peeping Tom	0	0
Runaways	0	0
Trespass	1	0
All Other Offenses	8	0
Total Group "B"	13	0

2008

2009

Wendell Police Department

Population: 2,423 County: Gooding

Offense Overview

 Offense total 	92
% change from 2008	-30.8
• # of cleared offenses	41
 Percent cleared 	44.6

- Group "A" Crime Rate per 100,000 population 3796.9
- Summary based reporting crime rate per 100,000 population is calculated for other state crime comparisons only. 1403.2

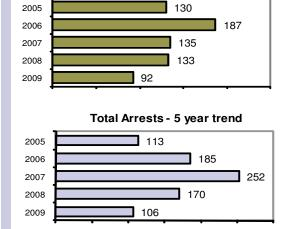
Arrest Overview

 Arrest total 	106
% change from 2008	-37.6
 Adult arrest total 	92
 Juvenile arrest total 	14

Arrest Rate per 100,000 population 4374.7

	Offe	nses	Arre	ests
Group "A" Offenses	# Reported	# Cleared	Adult	Juvenile
Murder	0	0	0	0
Negligent Manslaughter	0	0	0	0
Forcible Rape	2	0	0	0
Robbery	1	0	0	0
Aggravated Assault	4	1	0	1
Burglary	8	3	1	1
Larceny	16	0	0	0
Motor Vehicle Theft	3	2	1	0
Arson	0	0	0	0
Simple Assault	22	14	8	1
Intimidation	1	0	0	0
Bribery	0	0	0	0
Counterfeiting/Forgery	0	0	0	0
Vandalism	16	3	1	0
Drug/Narcotics	6	6	11	0
Drug Equipment	9	9	6	0
Embezzlement	0	0	0	0
Extortion/Blackmail	0	0	0	0
Fraud	2	1	1	0
Gambling	0	0	0	0
Kidnapping	0	0	0	0
Pornography	0	0	0	0
Prostitution	0	0	0	0
Forcible Sodomy	0	0	0	0
Sexual Assault w/Object	0	0	0	0
Forcible Fondling	1	1	1	0
Incest	0	0	0	0
Statutory Rape	0	0	0	0
Stolen Property	0	0	0	0
Weapon Law Violation	1	1	1	0
Total Group "A"	92	41	31	3

Total Offenses - 5 year trend



	Arrests	
Group "B" Arrests	Adult	Juvenile
Bad Checks	0	0
Curfew/Vagrancy	0	0
Disorderly Conduct	0	0
DUI	13	0
Drunkenness	0	0
Family Offense-nonviolent	0	0
Liquor Law Violation	2	1
Peeping Tom	0	0
Runaways	0	0
Trespass	2	0
All Other Offenses	44	10
Total Group "B"	61	11

Gooding County Sheriff

Population: 7,848 County: Gooding

Offense Overview

 Offense total 	138
% change from 2008	-20.2
# of cleared offenses	49
 Percent cleared 	35.5

- Group "A" Crime Rate per 100,000 population 1758.4
- Summary based reporting crime rate per 100,000 population is calculated for other state crime comparisons only.

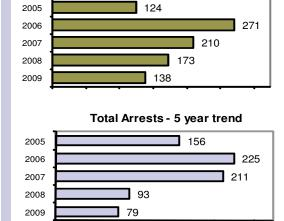
Arrest Overview

5.1
73
6

Arrest Rate per 100,000 population 1006.6

	Offenses		Arrests	
Group "A" Offenses	# Reported	# Cleared	Adult	Juvenile
Murder	0	0	0	0
Negligent Manslaughter	0	0	0	0
Forcible Rape	0	0	0	0
Robbery	0	0	0	0
Aggravated Assault	11	9	3	0
Burglary	10	0	0	0
Larceny	19	0	0	0
Motor Vehicle Theft	6	1	1	0
Arson	1	0	0	0
Simple Assault	35	11	5	0
Intimidation	3	1	1	0
Bribery	0	0	0	0
Counterfeiting/Forgery	3	2	2	0
Vandalism	10	0	0	0
Drug/Narcotics	15	10	9	1
Drug Equipment	14	12	4	1
Embezzlement	0	0	0	0
Extortion/Blackmail	0	0	0	0
Fraud	5	1	0	0
Gambling	0	0	0	0
Kidnapping	0	0	0	0
Pornography	0	0	0	0
Prostitution	0	0	0	0
Forcible Sodomy	0	0	0	0
Sexual Assault w/Object	0	0	0	0
Forcible Fondling	4	2	1	0
Incest	0	0	0	0
Statutory Rape	0	0	0	0
Stolen Property	2	0	0	0
Weapon Law Violation	0	0	0	0
Total Group "A"	138	49	26	2

Total Offenses - 5 year trend



	Arrests	
Group "B" Arrests	Adult	Juvenile
Bad Checks	1	0
Curfew/Vagrancy	0	0
Disorderly Conduct	2	0
DUI	23	0
Drunkenness	0	0
Family Offense-nonviolent	0	0
Liquor Law Violation	1	3
Peeping Tom	0	0
Runaways	0	0
Trespass	0	0
All Other Offenses	20	1
Total Group "B"	47	4

Gooding County Total

Population: 14,246 County: Gooding

Offense Overview

 Offense total 	346
% change from 2008	-33.8
# of cleared offenses	189
 Percent cleared 	54.6

- Group "A" Crime Rate per 100,000 population 2428.8
- Summary based reporting crime rate per 100,000 population is calculated for other state crime comparisons only.
 821.3

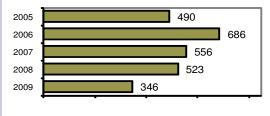
Arrest Overview

Arrest total	431
% change from 2008	-19.3
 Adult arrest total 	353
 Juvenile arrest total 	78

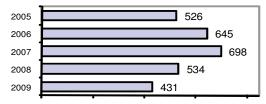
Arrest Rate per 100,000 population 3025.4

	Offenses		Arrests	
Group "A" Offenses	# Reported	# Cleared	Adult	Juvenile
Murder	0	0	0	0
Negligent Manslaughter	0	0	0	0
Forcible Rape	2	0	0	0
Robbery	1	0	0	0
Aggravated Assault	17	12	5	1
Burglary	24	6	3	2
Larceny	61	22	14	7
Motor Vehicle Theft	10	3	2	0
Arson	2	1	0	0
Simple Assault	87	54	39	1
Intimidation	5	2	1	0
Bribery	0	0	0	0
Counterfeiting/Forgery	5	4	4	0
Vandalism	36	9	3	4
Drug/Narcotics	33	28	32	1
Drug Equipment	31	29	13	3
Embezzlement	0	0	0	0
Extortion/Blackmail	0	0	0	0
Fraud	14	7	1	0
Gambling	0	0	0	0
Kidnapping	0	0	0	0
Pornography	0	0	0	0
Prostitution	0	0	0	0
Forcible Sodomy	0	0	0	0
Sexual Assault w/Object	0	0	0	0
Forcible Fondling	12	8	5	2
Incest	0	0	0	0
Statutory Rape	0	0	0	0
Stolen Property	2	0	0	0
Weapon Law Violation	4	4	3	1
Total Group "A"	346	189	125	22

Total Offenses - 5 year trend



Total Arrests - 5 year trend



	Arrests		
Group "B" Arrests	Adult	Juvenile	
Bad Checks	1	0	
Curfew/Vagrancy	0	10	
Disorderly Conduct	8	0	
DUI	68	3	
Drunkenness	0	1	
Family Offense-nonviolent	1	0	
Liquor Law Violation	11	18	
Peeping Tom	0	0	
Runaways	0	1	
Trespass	6	0	
All Other Offenses	133	23	
Total Group "B"	228	56	