Cottonwood Police Department

Population: 1,053 County: Idaho

Offense Overview

 Offense total 	27
% change from 2008	3.8
# of cleared offenses	20
 Percent cleared 	74.1

- Group "A" Crime Rate per 100,000 population 2564.1
- Summary based reporting crime rate per 100,000 population is calculated for other state crime comparisons only.

Arrest Overview

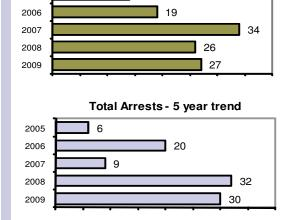
2005

 Arrest total 	30
% change from 2008	-6.3
 Adult arrest total 	22
 Juvenile arrest total 	8

Arrest Rate per 100,000 population 2849.0

	Offe	nses	Arre	ests
Group "A" Offenses	# Reported	# Cleared	Adult	Juvenile
Murder	0	0	0	0
Negligent Manslaughter	0	0	0	0
Forcible Rape	0	0	0	0
Robbery	0	0	0	0
Aggravated Assault	5	4	2	0
Burglary	3	3	0	0
Larceny	5	3	0	1
Motor Vehicle Theft	0	0	0	0
Arson	0	0	0	0
Simple Assault	3	3	2	1
Intimidation	0	0	0	0
Bribery	0	0	0	0
Counterfeiting/Forgery	0	0	0	0
Vandalism	3	3	3	0
Drug/Narcotics	2	2	1	0
Drug Equipment	1	1	0	0
Embezzlement	1	0	0	0
Extortion/Blackmail	0	0	0	0
Fraud	2	0	0	0
Gambling	0	0	0	0
Kidnapping	0	0	0	0
Pornography	0	0	0	0
Prostitution	0	0	0	0
Forcible Sodomy	0	0	0	0
Sexual Assault w/Object	0	0	0	0
Forcible Fondling	0	0	0	0
Incest	0	0	0	0
Statutory Rape	1	0	0	0
Stolen Property	1	1	1	0
Weapon Law Violation	0	0	0	0
Total Group "A"	27	20	9	2

Total Offenses - 5 year trend



	Arrests		
Group "B" Arrests	Adult	Juvenile	
Bad Checks	0	0	
Curfew/Vagrancy	0	0	
Disorderly Conduct	0	0	
DUI	2	0	
Drunkenness	0	0	
Family Offense-nonviolent	1	0	
Liquor Law Violation	5	0	
Peeping Tom	0	0	
Runaways	0	0	
Trespass	0	0	
All Other Offenses	5	6	
Total Group "B"	13	6	

Grangeville Police Department

Population: 3,099 County: Idaho

Offense Overview

 Offense total 	256
% change from 2008	-9.5
# of cleared offenses	147
 Percent cleared 	57.4

- Group "A" Crime Rate per 100,000 population 8260.7
- Summary based reporting crime rate per 100,000 population is calculated for other state crime comparisons only.
 3388.2

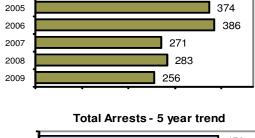
Arrest Overview

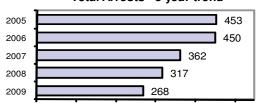
 Arrest total 	268
% change from 2008	-15.5
 Adult arrest total 	168
 Juvenile arrest total 	100

• Arrest Rate per 100,000 population 8648.0

	Offe	nses	Arre	ests
Group "A" Offenses	# Reported	# Cleared	Adult	Juvenile
Murder	0	0	0	0
Negligent Manslaughter	0	0	0	0
Forcible Rape	1	0	0	0
Robbery	0	0	0	0
Aggravated Assault	3	2	0	0
Burglary	30	10	3	7
Larceny	67	19	4	6
Motor Vehicle Theft	3	1	0	0
Arson	1	1	0	2
Simple Assault	85	83	45	24
Intimidation	5	4	1	0
Bribery	0	0	0	0
Counterfeiting/Forgery	1	0	0	0
Vandalism	31	16	11	3
Drug/Narcotics	3	3	1	2
Drug Equipment	2	1	1	0
Embezzlement	0	0	0	0
Extortion/Blackmail	1	0	0	0
Fraud	15	1	0	0
Gambling	0	0	0	0
Kidnapping	4	4	3	0
Pornography	0	0	0	0
Prostitution	0	0	0	0
Forcible Sodomy	0	0	0	0
Sexual Assault w/Object	0	0	0	0
Forcible Fondling	0	0	0	0
Incest	0	0	0	0
Statutory Rape	1	0	0	0
Stolen Property	1	1	1	4
Weapon Law Violation	2	1	0	1
Total Group "A"	256	147	70	49

Total Offenses - 5 year trend





	Arrests	
Group "B" Arrests	Adult	Juvenile
Bad Checks	7	0
Curfew/Vagrancy	0	0
Disorderly Conduct	6	2
DUI	21	0
Drunkenness	0	0
Family Offense-nonviolent	0	0
Liquor Law Violation	7	7
Peeping Tom	0	0
Runaways	0	0
Trespass	1	1
All Other Offenses	56	41
Total Group "B"	98	51

Idaho County Sheriff

Population: 11,232 County: Idaho

Offense Overview

 Offense total 	250
% change from 2008	4.6
# of cleared offenses	138
 Percent cleared 	55.2

- Group "A" Crime Rate per 100,000 population 2225.8
- Summary based reporting crime rate per 100,000 population is calculated for other state crime comparisons only.

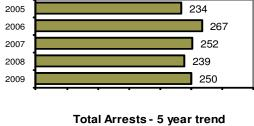
Arrest Overview

 Arrest total 	327
% change from 2008	-15.1
 Adult arrest total 	301
 Juvenile arrest total 	26

Arrest Rate per 100,000 population 2911.3

	Offe	nses	Arre	ests
Group "A" Offenses	# Reported	# Cleared	Adult	Juvenile
Murder	0	0	0	0
Negligent Manslaughter	0	0	1	0
Forcible Rape	1	1	0	0
Robbery	0	0	0	0
Aggravated Assault	9	9	8	0
Burglary	35	11	9	1
Larceny	59	10	3	1
Motor Vehicle Theft	4	2	0	0
Arson	1	0	0	0
Simple Assault	39	37	24	3
Intimidation	2	2	1	0
Bribery	0	0	0	0
Counterfeiting/Forgery	0	0	0	0
Vandalism	38	10	8	0
Drug/Narcotics	23	23	29	1
Drug Equipment	21	21	2	3
Embezzlement	0	0	0	0
Extortion/Blackmail	1	1	2	1
Fraud	7	2	0	0
Gambling	0	0	0	0
Kidnapping	0	0	0	0
Pornography	0	0	0	0
Prostitution	0	0	0	0
Forcible Sodomy	1	0	0	0
Sexual Assault w/Object	1	1	0	0
Forcible Fondling	2	2	0	0
Incest	1	1	0	0
Statutory Rape	1	1	0	0
Stolen Property	1	1	1	1
Weapon Law Violation	3	3	2	0
Total Group "A"	250	138	90	11

Total Offenses - 5 year trend



2005 416 2006 375 2007 345 2008 385 2009 327

	Arrests		
Group "B" Arrests	Adult	Juvenile	
Bad Checks	1	0	
Curfew/Vagrancy	0	0	
Disorderly Conduct	12	0	
DUI	65	2	
Drunkenness	0	0	
Family Offense-nonviolent	0	0	
Liquor Law Violation	28	8	
Peeping Tom	0	0	
Runaways	0	0	
Trespass	0	0	
All Other Offenses	105	5	
Total Group "B"	211	15	

Idaho County Total

Population: 15,384 County: Idaho

Offense Overview Offense total 533 Change from 2008 -2.7 # of cleared offenses 305 Percent cleared 57.2

- Group "A" Crime Rate per 100,000 population 3464.6
- Summary based reporting crime rate per 100,000 population is calculated for other state crime comparisons only.

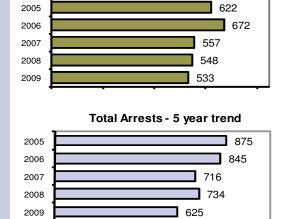
Arrest Overview

 Arrest total 	625
% change from 2008	-14.9
 Adult arrest total 	491
 Juvenile arrest total 	134

Arrest Rate per 100,000 population 4062.7

	Offenses		Arrests	
Group "A" Offenses	# Reported	# Cleared	Adult	Juvenile
Murder	0	0	0	0
Negligent Manslaughter	0	0	1	0
Forcible Rape	2	1	0	0
Robbery	0	0	0	0
Aggravated Assault	17	15	10	0
Burglary	68	24	12	8
Larceny	131	32	7	8
Motor Vehicle Theft	7	3	0	0
Arson	2	1	0	2
Simple Assault	127	123	71	28
Intimidation	7	6	2	0
Bribery	0	0	0	0
Counterfeiting/Forgery	1	0	0	0
Vandalism	72	29	22	3
Drug/Narcotics	28	28	31	3
Drug Equipment	24	23	3	3
Embezzlement	1	0	0	0
Extortion/Blackmail	2	1	2	1
Fraud	24	3	0	0
Gambling	0	0	0	0
Kidnapping	4	4	3	0
Pornography	0	0	0	0
Prostitution	0	0	0	0
Forcible Sodomy	1	0	0	0
Sexual Assault w/Object	1	1	0	0
Forcible Fondling	2	2	0	0
Incest	1	1	0	0
Statutory Rape	3	1	0	0
Stolen Property	3	3	3	5
Weapon Law Violation	5	4	2	1
Total Group "A"	533	305	169	62

Total Offenses - 5 year trend



	Arrests		
Group "B" Arrests	Adult	Juvenile	
Bad Checks	8	0	
Curfew/Vagrancy	0	0	
Disorderly Conduct	18	2 2	
DUI	88		
Drunkenness	0	0	
Family Offense-nonviolent	1	0	
Liquor Law Violation	40	15	
Peeping Tom	0	0	
Runaways	0	0	
Trespass	1	1	
All Other Offenses	166	52	
Total Group "B"	322	72	