Agency 2009 Crime Report

Idaho State Police Total

Offense Overview

 Offense total 	1,943
% change from 2008	5.1
# of cleared offenses	1,708
 Percent cleared 	87.9

Arrest Overview

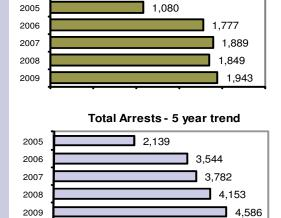
 Arrest total 	4,586
% change from 2008	10.4
 Adult arrest total 	4,421
 Juvenile arrest total 	165

Patrol, Investigations, and Alcohol Beverage Control units of the Idaho State Police only report those incidents where they are designated as the primary investigating agency.

A major volume of reportable incidents involving the Idaho State Police is generated by assisting other law enforcement agencies. When an agency assists another agency, those incidents are reported by the originating jurisdiction where the crime occurred, unless the entire case is referred.

	Offenses		Arrests	
Group "A" Offenses	# Reported	# Cleared	Adult	Juvenile
Murder	2	1	0	0
Negligent Manslaughter	0	0	0	0
Forcible Rape	2	1	0	0
Robbery	0	0	0	0
Aggravated Assault	15	13	7	1
Burglary	0	0	0	0
Larceny	5	3	2	0
Motor Vehicle Theft	3	1	0	0
Arson	0	0	0	0
Simple Assault	14	14	13	0
Intimidation	4	2	2	0
Bribery	0	0	0	0
Counterfeiting/Forgery	2	1	6	0
Vandalism	6	4	4	1
Drug/Narcotics	955	793	741	35
Drug Equipment	888	842	191	15
Embezzlement	2	0	0	0
Extortion/Blackmail	1	0	0	0
Fraud	3	1	0	0
Gambling	0	0	0	0
Kidnapping	3	3	3	0
Pornography	0	0	0	0
Prostitution	0	0	0	0
Forcible Sodomy	0	0	0	0
Sexual Assault w/Object	0	0	0	0
Forcible Fondling	7	0	1	0
Incest	0	0	0	0
Statutory Rape	0	0	0	0
Stolen Property	8	7	5	1
Weapon Law Violation	23	22	21	0
Total Group "A"	1,943	1,708	996	53

Total Offenses - 5 year trend



	Arrests		
Group "B" Arrests	Adult	Juvenile	
Bad Checks	0	0	
Curfew/Vagrancy	0	0	
Disorderly Conduct	11	0	
DUI	2,413	28	
Drunkenness	3	1	
Family Offense-nonviolent	0	0	
Liquor Law Violation	281	54	
Peeping Tom	0	0	
Runaways	0	0	
Trespass	2	0	
All Other Offenses	715	29	
Total Group "B"	3,425	112	

Agency 2009 Crime Report

Statewide Total

Population: 1,543,741

Offense Overview

 Offense total 	81,836
• % change from 2008	-2.0
• # of cleared offenses	35,921
 Percent cleared 	43.9

- Group "A" Crime Rate per 100,000 population 5301.1
- Summary based reporting crime rate per 100,000 population is calculated for other state crime comparisons only.

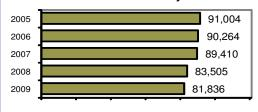
Arrest Overview

 Arrest total 	74,527
% change from 2008	-1.8
 Adult arrest total 	60,583
 Juvenile arrest total 	13,944

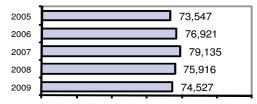
Arrest Rate per 100,000 population 4827.7

	Offenses		Arrests	
Group "A" Offenses	# Reported	# Cleared	Adult	Juvenile
Murder	21	17	14	2
Negligent Manslaughter	10	7	4	0
Forcible Rape	565	229	93	28
Robbery	248	102	112	11
Aggravated Assault	2,803	2,053	1,150	169
Burglary	6,444	1,002	676	364
Larceny	23,120	5,901	3,652	2,419
Motor Vehicle Theft	1,458	293	105	90
Arson	238	70	21	59
Simple Assault	12,794	9,477	4,598	1,082
Intimidation	1,514	738	244	46
Bribery	3	2	2	0
Counterfeiting/Forgery	1,034	275	176	13
Vandalism	12,357	2,102	764	542
Drug/Narcotics	6,836	5,958	5,031	826
Drug Equipment	5,656	5,234	1,725	264
Embezzlement	217	104	81	7
Extortion/Blackmail	17	3	4	2
Fraud	3,344	547	276	36
Gambling	2	0	0	0
Kidnapping	196	110	41	1
Pornography	135	52	19	13
Prostitution	11	4	5	0
Forcible Sodomy	102	56	24	6
Sexual Assault w/Object	78	36	14	2
Forcible Fondling	990	422	158	71
Incest	17	7	3	3
Statutory Rape	217	110	56	0
Stolen Property	352	215	128	49
Weapon Law Violation	1,057	795	416	139
Total Group "A"	81,836	35,921	19,592	6,244

Total Offenses - 5 year trend



Total Arrests - 5 year trend



	Arrests	
Group "B" Arrests	Adult	Juvenile
Bad Checks	178	1
Curfew/Vagrancy	6	536
Disorderly Conduct	2,141	564
DUI	12,147	180
Drunkenness	336	15
Family Offense-nonviolent	778	14
Liquor Law Violation	4,691	1,840
Peeping Tom	13	0
Runaways	0	1,442
Trespass	585	114
All Other Offenses	20,116	2,994
Total Group "B"	40,991	7,700