Agency 2009 Crime Report

Moscow Police Department

Population: 24,604 County: Latah

Offense Overview

 Offense total 	1,165
% change from 2008	2.8
# of cleared offenses	400

- Percent cleared 34.3
- Group "A" Crime Rate per 100,000 population 4735.0
- Summary based reporting crime rate per 100,000 population is calculated for other state crime comparisons only. 2357.3

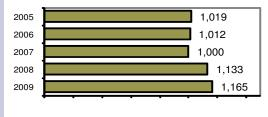
Arrest Overview

 Arrest total 	873
% change from 2008	-0.7
 Adult arrest total 	827
 Juvenile arrest total 	46

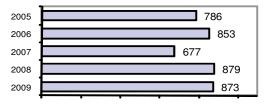
Arrest Rate per 100,000 population 3548.2

		nses	Arre	ests
Group "A" Offenses	# Reported	# Cleared	Adult	Juvenile
Murder	1	1	1	0
Negligent Manslaughter	0	0	0	0
Forcible Rape	12	7	5	0
Robbery	1	0	0	0
Aggravated Assault	13	12	6	0
Burglary	79	21	12	1
Larceny	454	95	85	12
Motor Vehicle Theft	18	0	2	0
Arson	2	2	0	0
Simple Assault	92	75	45	1
Intimidation	4	4	4	0
Bribery	0	0	0	0
Counterfeiting/Forgery	5	2	2	0
Vandalism	266	27	26	1
Drug/Narcotics	77	73	79	3
Drug Equipment	68	65	26	0
Embezzlement	3	2	0	0
Extortion/Blackmail	0	0	0	0
Fraud	52	3	2	0
Gambling	0	0	0	0
Kidnapping	0	0	0	0
Pornography	1	1	0	0
Prostitution	0	0	0	0
Forcible Sodomy	2	2	0	0
Sexual Assault w/Object	5	2	0	0
Forcible Fondling	1	0	0	0
Incest	0	0	0	0
Statutory Rape	0	0	0	0
Stolen Property	2	1	0	0
Weapon Law Violation	7	5	3	0
Total Group "A"	1,165	400	298	18

Total Offenses - 5 year trend



Total Arrests - 5 year trend



	Arrests	
Group "B" Arrests	Adult	Juvenile
Bad Checks	3	0
Curfew/Vagrancy	0	0
Disorderly Conduct	28	0
DUI	127	4
Drunkenness	0	0
Family Offense-nonviolent	0	0
Liquor Law Violation	278	16
Peeping Tom	0	0
Runaways	0	2
Trespass	31	0
All Other Offenses	62	6
Total Group "B"	529	28

Agency 2009 Crime Report

Latah County Sheriff

Population: 11,268 County: Latah

Offense Overview

Offense total	537
• % change from 2008	12.3
• # of cleared offenses	198
 Percent cleared 	36.9

- Group "A" Crime Rate per 100,000 population 4765.7
- Summary based reporting crime rate per 100,000 population is calculated for other state crime comparisons only.

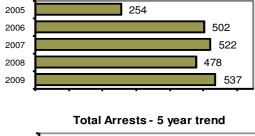
Arrest Overview

 Arrest total 	372
• % change from 2008	25.7
 Adult arrest total 	331
 Juvenile arrest total 	41

Arrest Rate per 100,000 population 3301.4

	Offe	nses	Arre	ests
Group "A" Offenses	# Reported	# Cleared	Adult	Juvenile
Murder	0	0	0	0
Negligent Manslaughter	0	0	0	0
Forcible Rape	3	1	0	1
Robbery	0	0	0	0
Aggravated Assault	9	6	4	1
Burglary	52	5	3	4
Larceny	100	13	5	1
Motor Vehicle Theft	10	1	0	0
Arson	1	0	0	0
Simple Assault	134	78	32	7
Intimidation	3	2	1	0
Bribery	0	0	0	0
Counterfeiting/Forgery	4	0	0	0
Vandalism	88	11	1	3
Drug/Narcotics	41	32	22	2
Drug Equipment	45	41	11	1
Embezzlement	0	0	0	0
Extortion/Blackmail	1	0	0	0
Fraud	24	1	1	0
Gambling	0	0	0	0
Kidnapping	0	0	0	0
Pornography	0	0	0	0
Prostitution	0	0	0	0
Forcible Sodomy	1	0	0	0
Sexual Assault w/Object	0	0	0	0
Forcible Fondling	12	3	1	0
Incest	0	0	0	0
Statutory Rape	1	0	0	0
Stolen Property	3	1	0	0
Weapon Law Violation	5	3	2	0
Total Group "A"	537	198	83	20

Total Offenses - 5 year trend





	Arrests	
Group "B" Arrests	Adult	Juvenile
Bad Checks	1	0
Curfew/Vagrancy	0	0
Disorderly Conduct	0	0
DUI	100	2
Drunkenness	0	0
Family Offense-nonviolent	0	0
Liquor Law Violation	38	11
Peeping Tom	0	0
Runaways	0	3
Trespass	0	0
All Other Offenses	109	5
Total Group "B"	248	21

Agency 2009 Crime Report

Latah County Total

Population: 35,872 County: Latah

Offense Overview	
 Offense total 	1,702
• % change from 2008	5.6
• # of cleared offenses	598
 Percent cleared 	35.1

• Group "A" Crime Rate per 100,000 population 4744.6

 Summary based reporting crime rate per 100,000 population is calculated for other state crime comparisons only. 2104.7

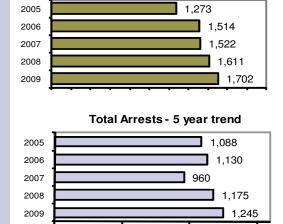
Arrest Overview

 Arrest total 	1,245
% change from 2008	6.0
 Adult arrest total 	1,158
 Juvenile arrest total 	87

• Arrest Rate per 100,000 population 3470.7

	Offe	nses	Arre	ests
Group "A" Offenses	# Reported	# Cleared	Adult	Juvenile
Murder	1	1	1	0
Negligent Manslaughter	0	0	0	0
Forcible Rape	15	8	5	1
Robbery	1	0	0	0
Aggravated Assault	22	18	10	1
Burglary	131	26	15	5
Larceny	554	108	90	13
Motor Vehicle Theft	28	1	2	0
Arson	3	2	0	0
Simple Assault	226	153	77	8
Intimidation	7	6	5	0
Bribery	0	0	0	0
Counterfeiting/Forgery	9	2	2	0
Vandalism	354	38	27	4
Drug/Narcotics	118	105	101	5
Drug Equipment	113	106	37	1
Embezzlement	3	2	0	0
Extortion/Blackmail	1	0	0	0
Fraud	76	4	3	0
Gambling	0	0	0	0
Kidnapping	0	0	0	0
Pornography	1	1	0	0
Prostitution	0	0	0	0
Forcible Sodomy	3	2	0	0
Sexual Assault w/Object	5	2	0	0
Forcible Fondling	13	3	1	0
Incest	0	0	0	0
Statutory Rape	1	0	0	0
Stolen Property	5	2	0	0
Weapon Law Violation	12	8	5	0
Total Group "A"	1,702	598	381	38

Total Offenses - 5 year trend



	Arrests	
Group "B" Arrests	Adult	Juvenile
Bad Checks	4	0
Curfew/Vagrancy	0	0
Disorderly Conduct	28	0
DUI	227	6
Drunkenness	0	0
Family Offense-nonviolent	0	0
Liquor Law Violation	316	27
Peeping Tom	0	0
Runaways	0	5
Trespass	31	0
All Other Offenses	171	11
Total Group "B"	777	49