Agency 2009 Crime Report

Salmon Police Department

Population: 2,975 County: Lemhi

Offense Overview

0"	7.0
 Offense total 	78
% change from 2008	-18.8
# of cleared offenses	31
 Percent cleared 	39.7

- Group "A" Crime Rate per 100,000 population 2621.8
- Summary based reporting crime rate per 100,000 population is calculated for other state crime comparisons only.

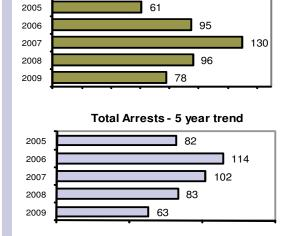
Arrest Overview

 Arrest total 	63
% change from 2008	-24.1
 Adult arrest total 	58
 Juvenile arrest total 	5

• Arrest Rate per 100,000 population 2117.6

	Offe	nses	Arre	ests
Group "A" Offenses	# Reported	# Cleared	Adult	Juvenile
Murder	0	0	0	0
Negligent Manslaughter	0	0	0	0
Forcible Rape	0	0	0	0
Robbery	1	1	1	0
Aggravated Assault	10	7	5	1
Burglary	10	0	0	0
Larceny	23	4	2	0
Motor Vehicle Theft	3	0	0	0
Arson	0	0	0	0
Simple Assault	11	9	10	0
Intimidation	1	0	0	0
Bribery	0	0	0	0
Counterfeiting/Forgery	1	0	0	0
Vandalism	8	2	2	0
Drug/Narcotics	9	7	6	4
Drug Equipment	1	1	0	0
Embezzlement	0	0	0	0
Extortion/Blackmail	0	0	0	0
Fraud	0	0	0	0
Gambling	0	0	0	0
Kidnapping	0	0	0	0
Pornography	0	0	0	0
Prostitution	0	0	0	0
Forcible Sodomy	0	0	0	0
Sexual Assault w/Object	0	0	0	0
Forcible Fondling	0	0	0	0
Incest	0	0	0	0
Statutory Rape	0	0	0	0
Stolen Property	0	0	0	0
Weapon Law Violation	0	0	0	0
Total Group "A"	78	31	26	5

Total Offenses - 5 year trend



	Arrests	
Group "B" Arrests	Adult	Juvenile
Bad Checks	0	0
Curfew/Vagrancy	0	0
Disorderly Conduct	4	0
DUI	22	0
Drunkenness	0	0
Family Offense-nonviolent	0	0
Liquor Law Violation	0	0
Peeping Tom	0	0
Runaways	0	0
Trespass	0	0
All Other Offenses	6	0
Total Group "B"	32	0

Agency 2009 Crime Report

Lemhi County Sheriff

Population: 4,808 County: Lemhi

Offense Overview	
Offense total	35
% change from 2008	-10.3
# of cleared offenses	19
Percent cleared	54.3
 Group "A" Crime Rate 	
per 100,000 population	728.0

 Summary based reporting crime rate per 100,000 population is calculated for other state crime comparisons only.

Arrest Overview

 Arrest total 	37
% change from 2008	0.0
 Adult arrest total 	36
 Juvenile arrest total 	1

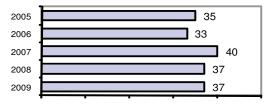
• Arrest Rate per 100,000 population 769.6

		nses	Arre	ests
Group "A" Offenses	# Reported	# Cleared	Adult	Juvenile
Murder	0	0	0	0
Negligent Manslaughter	0	0	0	0
Forcible Rape	0	0	0	0
Robbery	0	0	0	0
Aggravated Assault	1	1	1	0
Burglary	7	1	1	0
Larceny	1	0	0	0
Motor Vehicle Theft	1	1	1	0
Arson	1	1	1	0
Simple Assault	14	13	10	0
Intimidation	0	0	0	0
Bribery	0	0	0	0
Counterfeiting/Forgery	1	0	0	0
Vandalism	4	0	0	0
Drug/Narcotics	2	2	2	0
Drug Equipment	0	0	0	0
Embezzlement	0	0	0	0
Extortion/Blackmail	0	0	0	0
Fraud	2	0	0	0
Gambling	0	0	0	0
Kidnapping	0	0	0	0
Pornography	0	0	0	0
Prostitution	0	0	0	0
Forcible Sodomy	0	0	0	0
Sexual Assault w/Object	0	0	0	0
Forcible Fondling	1	0	0	0
Incest	0	0	0	0
Statutory Rape	0	0	0	0
Stolen Property	0	0	0	0
Weapon Law Violation	0	0	0	0
Total Group "A"	35	19	16	0

Total Offenses - 5 year trend



Total Arrests - 5 year trend



	Arrests		
Group "B" Arrests	Adult	Juvenile	
Bad Checks	0	0	
Curfew/Vagrancy	0	0	
Disorderly Conduct	0	0	
DUI	18	1	
Drunkenness	0	0	
Family Offense-nonviolent	0	0	
Liquor Law Violation	1	0	
Peeping Tom	0	0	
Runaways	0	0	
Trespass	0	0	
All Other Offenses	1	0	
Total Group "B"	20	1	

Agency 2009 Crime Report

Lemhi County Total

Population: 7,783 County: Lemhi

Offense Overview

 Offense total 	113
% change from 2008	-16.3
• # of cleared offenses	50
 Percent cleared 	44.2

- Group "A" Crime Rate per 100,000 population 1451.9
- Summary based reporting crime rate per 100,000 population is calculated for other state crime comparisons only.

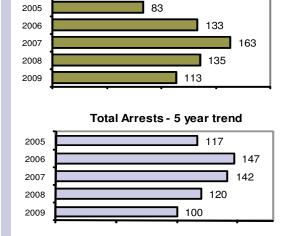
Arrest Overview

 Arrest total 	100
% change from 2008	-16.7
 Adult arrest total 	94
 Juvenile arrest total 	6

Arrest Rate per 100,000 population 1284.9

	Offenses		Arre	ests
Group "A" Offenses	# Reported	# Cleared	Adult	Juvenile
Murder	0	0	0	0
Negligent Manslaughter	0	0	0	0
Forcible Rape	0	0	0	0
Robbery	1	1	1	0
Aggravated Assault	11	8	6	1
Burglary	17	1	1	0
Larceny	24	4	2	0
Motor Vehicle Theft	4	1	1	0
Arson	1	1	1	0
Simple Assault	25	22	20	0
Intimidation	1	0	0	0
Bribery	0	0	0	0
Counterfeiting/Forgery	2	0	0	0
Vandalism	12	2	2	0
Drug/Narcotics	11	9	8	4
Drug Equipment	1	1	0	0
Embezzlement	0	0	0	0
Extortion/Blackmail	0	0	0	0
Fraud	2	0	0	0
Gambling	0	0	0	0
Kidnapping	0	0	0	0
Pornography	0	0	0	0
Prostitution	0	0	0	0
Forcible Sodomy	0	0	0	0
Sexual Assault w/Object	0	0	0	0
Forcible Fondling	1	0	0	0
Incest	0	0	0	0
Statutory Rape	0	0	0	0
Stolen Property	0	0	0	0
Weapon Law Violation	0	0	0	0
Total Group "A"	113	50	42	5

Total Offenses -5 year trend



	Arrests	
Group "B" Arrests	Adult	Juvenile
Bad Checks	0	0
Curfew/Vagrancy	0	0
Disorderly Conduct	4	0
DUI	40	1
Drunkenness	0	0
Family Offense-nonviolent	0	0
Liquor Law Violation	1	0
Peeping Tom	0	0
Runaways	0	0
Trespass	0	0
All Other Offenses	7	0
Total Group "B"	52	1