Agency 2009 Crime Report

Lewiston Police Department

Population: 31,864 County: Nez Perce

Offense Overview

 Offense total 	2,589
% change from 2008	11.2
# of cleared offenses	1,014
 Percent cleared 	39.2

- Group "A" Crime Rate per 100,000 population 8125.2
- Summary based reporting crime rate per 100,000 population is calculated for other state crime comparisons only. 3907.2

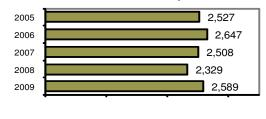
Arrest Overview

 Arrest total 	1,8/1
% change from 2008	6.0
 Adult arrest total 	1,501
 Juvenile arrest total 	370

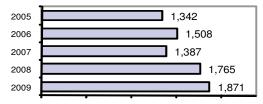
• Arrest Rate per 100,000 population 5871.8

		nses	Arre	ests
Group "A" Offenses	# Reported	# Cleared	Adult	Juvenile
Murder	1	1	1	0
Negligent Manslaughter	0	0	0	0
Forcible Rape	16	5	0	0
Robbery	5	3	2	1
Aggravated Assault	24	16	24	9
Burglary	216	37	44	12
Larceny	922	212	171	63
Motor Vehicle Theft	59	3	1	0
Arson	2	2	0	0
Simple Assault	438	350	188	73
Intimidation	10	10	8	0
Bribery	0	0	0	0
Counterfeiting/Forgery	46	6	3	0
Vandalism	473	106	40	26
Drug/Narcotics	134	117	105	43
Drug Equipment	124	113	42	10
Embezzlement	3	0	0	0
Extortion/Blackmail	0	0	0	0
Fraud	56	6	4	1
Gambling	0	0	0	0
Kidnapping	0	0	0	0
Pornography	2	0	0	0
Prostitution	0	0	0	0
Forcible Sodomy	0	0	0	0
Sexual Assault w/Object	0	0	0	0
Forcible Fondling	24	8	0	2
Incest	0	0	0	0
Statutory Rape	4	1	0	0
Stolen Property	4	1	0	0
Weapon Law Violation	26	17	5	3
Total Group "A"	2,589	1,014	638	243

Total Offenses - 5 year trend



Total Arrests - 5 year trend



	Arrests	
Group "B" Arrests	Adult	Juvenile
Bad Checks	1	0
Curfew/Vagrancy	1	0
Disorderly Conduct	74	4
DUI	228	1
Drunkenness	0	0
Family Offense-nonviolent	30	0
Liquor Law Violation	205	59
Peeping Tom	0	0
Runaways	0	0
Trespass	25	3
All Other Offenses	299	60
Total Group "B"	863	127

Agency 2009 Crime Report

Nez Perce County Sheriff

Population: 7,128 County: Nez Perce

Offense Overview

 Offense total 	183
% change from 2008	-6.6
# of cleared offenses	101
 Percent cleared 	55.2

- Group "A" Crime Rate per 100,000 population 2567.3
- Summary based reporting crime rate per 100,000 population is calculated for other state crime comparisons only.

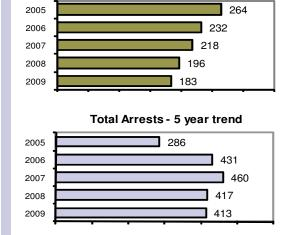
Arrest Overview

 Arrest total 	413
% change from 2008	-1.0
 Adult arrest total 	364
 Juvenile arrest total 	49

Arrest Rate per 100,000 population 5794.1

		nses		ests
Group "A" Offenses	# Reported	# Cleared	Adult	Juvenile
Murder	0	0	0	0
Negligent Manslaughter	0	0	0	0
Forcible Rape	0	0	0	0
Robbery	0	0	0	0
Aggravated Assault	2	2	1	0
Burglary	15	5	3	5
Larceny	62	12	13	3
Motor Vehicle Theft	3	0	0	0
Arson	0	0	0	0
Simple Assault	24	22	17	1
Intimidation	0	0	0	0
Bribery	0	0	0	0
Counterfeiting/Forgery	0	0	0	0
Vandalism	19	4	2	0
Drug/Narcotics	27	27	19	6
Drug Equipment	27	26	14	1
Embezzlement	0	0	0	0
Extortion/Blackmail	0	0	0	0
Fraud	0	0	5	1
Gambling	0	0	0	0
Kidnapping	0	0	0	0
Pornography	0	0	0	0
Prostitution	0	0	0	0
Forcible Sodomy	0	0	0	0
Sexual Assault w/Object	0	0	0	0
Forcible Fondling	1	0	0	0
Incest	0	0	0	0
Statutory Rape	0	0	0	0
Stolen Property	1	1	0	0
Weapon Law Violation	2	2	3	0
Total Group "A"	183	101	77	17

Total Offenses - 5 year trend



	Arrests		
Group "B" Arrests	Adult	Juvenile	
Bad Checks	0	0	
Curfew/Vagrancy	0	0	
Disorderly Conduct	2	0	
DUI	92	0	
Drunkenness	1	0	
Family Offense-nonviolent	5	0	
Liquor Law Violation	77	32	
Peeping Tom	0	0	
Runaways	0	0	
Trespass	4	0	
All Other Offenses	106	0	
Total Group "B"	287	32	

Agency 2009 Crime Report

Nez Perce County Total

Population: 38,992 County: Nez Perce

Offense Overview

 Offense total 	2,772
• % change from 2008	9.8
• # of cleared offenses	1,115
 Percent cleared 	40.2

- Group "A" Crime Rate per 100,000 population 7109.2
- Summary based reporting crime rate per 100,000 population is calculated for other state crime comparisons only. 3403.3

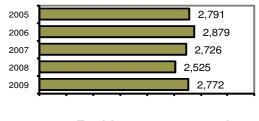
Arrest Overview

 Arrest total 	2,284
% change from 2008	4.7
 Adult arrest total 	1,865
 Juvenile arrest total 	419

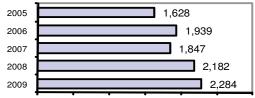
• Arrest Rate per 100,000 population 5857.6

	Offe	nses	Arre	ests
Group "A" Offenses	# Reported	# Cleared	Adult	Juvenile
Murder	1	1	1	0
Negligent Manslaughter	0	0	0	0
Forcible Rape	16	5	0	0
Robbery	5	3	2	1
Aggravated Assault	26	18	25	9
Burglary	231	42	47	17
Larceny	984	224	184	66
Motor Vehicle Theft	62	3	1	0
Arson	2	2	0	0
Simple Assault	462	372	205	74
Intimidation	10	10	8	0
Bribery	0	0	0	0
Counterfeiting/Forgery	46	6	3	0
Vandalism	492	110	42	26
Drug/Narcotics	161	144	124	49
Drug Equipment	151	139	56	11
Embezzlement	3	0	0	0
Extortion/Blackmail	0	0	0	0
Fraud	56	6	9	2
Gambling	0	0	0	0
Kidnapping	0	0	0	0
Pornography	2	0	0	0
Prostitution	0	0	0	0
Forcible Sodomy	0	0	0	0
Sexual Assault w/Object	0	0	0	0
Forcible Fondling	25	8	0	2
Incest	0	0	0	0
Statutory Rape	4	1	0	0
Stolen Property	5	2	0	0
Weapon Law Violation	28	19	8	3
Total Group "A"	2,772	1,115	715	260

Total Offenses - 5 year trend



Total Arrests - 5 year trend



	Arrests	
Group "B" Arrests	Adult	Juvenile
Bad Checks	1	0
Curfew/Vagrancy	1	0
Disorderly Conduct	76	4
DUI	320	1
Drunkenness	1	0
Family Offense-nonviolent	35	0
Liquor Law Violation	282	91
Peeping Tom	0	0
Runaways	0	0
Trespass	29	3
All Other Offenses	405	60
Total Group "B"	1,150	159