Agency 2009 Crime Report

American Falls Police Department

Population: 4,067 County: Power

Offense Overview

 Offense total 	301
% change from 2008	12.7
# of cleared offenses	114
 Percent cleared 	37.9

- Group "A" Crime Rate per 100,000 population 7401.0
- Summary based reporting crime rate per 100,000 population is calculated for other state crime comparisons only. 3024.3

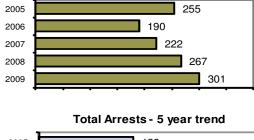
Arrest Overview

 Arrest total 	259
% change from 2008	2.4
 Adult arrest total 	199
 Juvenile arrest total 	60

Arrest Rate per 100,000 population 6368.3

		nses	Arre	ests
Group "A" Offenses	# Reported	# Cleared	Adult	Juvenile
Murder	0	0	0	0
Negligent Manslaughter	0	0	0	0
Forcible Rape	1	1	1	0
Robbery	0	0	0	0
Aggravated Assault	5	4	3	0
Burglary	20	8	3	6
Larceny	96	21	11	6
Motor Vehicle Theft	1	1	0	1
Arson	0	0	0	0
Simple Assault	37	25	17	2
Intimidation	1	0	0	0
Bribery	0	0	0	0
Counterfeiting/Forgery	2	2	3	0
Vandalism	89	12	4	7
Drug/Narcotics	18	18	13	0
Drug Equipment	15	12	6	0
Embezzlement	1	1	0	0
Extortion/Blackmail	0	0	0	0
Fraud	6	2	1	2
Gambling	0	0	0	0
Kidnapping	0	0	0	0
Pornography	0	0	0	0
Prostitution	0	0	0	0
Forcible Sodomy	0	0	0	0
Sexual Assault w/Object	0	0	0	0
Forcible Fondling	6	4	2	1
Incest	0	0	0	0
Statutory Rape	2	2	1	0
Stolen Property	1	1	0	0
Weapon Law Violation	0	0	0	0
Total Group "A"	301	114	65	25

Total Offenses - 5 year trend



2005	139
2006	151
2007	171
2008	253
2009	259
1	

	Arrests	
Group "B" Arrests	Adult	Juvenile
Bad Checks	14	0
Curfew/Vagrancy	0	0
Disorderly Conduct	1	0
DUI	34	0
Drunkenness	0	0
Family Offense-nonviolent	0	0
Liquor Law Violation	17	16
Peeping Tom	0	0
Runaways	0	3
Trespass	1	1
All Other Offenses	67	15
Total Group "B"	134	35

Agency 2009 Crime Report

Power County Sheriff

Population: 3,605 County: Power

Offense Overview

 Offense total 	107
% change from 2008	27.4
# of cleared offenses	46
 Percent cleared 	43.0

- Group "A" Crime Rate per 100,000 population 2968.1
- Summary based reporting crime rate per 100,000 population is calculated for other state crime comparisons only.

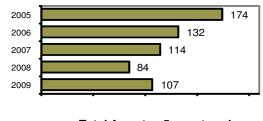
Arrest Overview

 Arrest total 	174
% change from 2008	42.6
 Adult arrest total 	151
 Juvenile arrest total 	23

Arrest Rate per 100,000 population 4826.6

		nses	Arre	ests
Group "A" Offenses	# Reported	# Cleared	Adult	Juvenile
Murder	0	0	0	0
Negligent Manslaughter	0	0	0	0
Forcible Rape	2	0	0	0
Robbery	0	0	0	0
Aggravated Assault	4	4	2	0
Burglary	4	2	1	0
Larceny	31	5	4	6
Motor Vehicle Theft	3	0	0	0
Arson	0	0	0	0
Simple Assault	10	7	3	2
Intimidation	0	0	0	0
Bribery	0	0	0	0
Counterfeiting/Forgery	0	0	0	0
Vandalism	20	2	3	0
Drug/Narcotics	13	11	14	2
Drug Equipment	12	11	5	0
Embezzlement	0	0	0	0
Extortion/Blackmail	0	0	0	0
Fraud	3	1	1	0
Gambling	0	0	0	0
Kidnapping	0	0	0	0
Pornography	0	0	0	0
Prostitution	0	0	0	0
Forcible Sodomy	0	0	0	0
Sexual Assault w/Object	0	0	0	0
Forcible Fondling	4	2	1	0
Incest	0	0	0	0
Statutory Rape	0	0	0	0
Stolen Property	0	0	0	0
Weapon Law Violation	1	1	1	0
Total Group "A"	107	46	35	10

Total Offenses - 5 year trend



Total Arrests - 5 year trend



	Arrests	
Group "B" Arrests	Adult	Juvenile
Bad Checks	0	0
Curfew/Vagrancy	0	0
Disorderly Conduct	0	0
DUI	46	2
Drunkenness	0	0
Family Offense-nonviolent	0	0
Liquor Law Violation	16	6
Peeping Tom	0	0
Runaways	0	0
Trespass	3	1
All Other Offenses	51	4
Total Group "B"	116	13

Agency 2009 Crime Report

Power County Total

Population: 7,672 County: Power

Offense Overview

 Offense total 	408
% change from 2008	16.2
# of cleared offenses	160
 Percent cleared 	39.2

- Group "A" Crime Rate per 100,000 population 5318.0
- Summary based reporting crime rate per 100,000 population is calculated for other state crime comparisons only. 2176.7

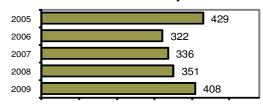
Arrest Overview

 Arrest total 	433
% change from 2008	15.5
 Adult arrest total 	350
 Juvenile arrest total 	83

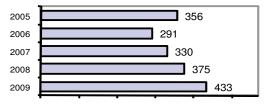
Arrest Rate per 100,000 population 5643.9

	Offe	nses	Arre	ests
Group "A" Offenses	# Reported	# Cleared	Adult	Juvenile
Murder	0	0	0	0
Negligent Manslaughter	0	0	0	0
Forcible Rape	3	1	1	0
Robbery	0	0	0	0
Aggravated Assault	9	8	5	0
Burglary	24	10	4	6
Larceny	127	26	15	12
Motor Vehicle Theft	4	1	0	1
Arson	0	0	0	0
Simple Assault	47	32	20	4
Intimidation	1	0	0	0
Bribery	0	0	0	0
Counterfeiting/Forgery	2	2	3	0
Vandalism	109	14	7	7
Drug/Narcotics	31	29	27	2
Drug Equipment	27	23	11	0
Embezzlement	1	1	0	0
Extortion/Blackmail	0	0	0	0
Fraud	9	3	2	2
Gambling	0	0	0	0
Kidnapping	0	0	0	0
Pornography	0	0	0	0
Prostitution	0	0	0	0
Forcible Sodomy	0	0	0	0
Sexual Assault w/Object	0	0	0	0
Forcible Fondling	10	6	3	1
Incest	0	0	0	0
Statutory Rape	2	2	1	0
Stolen Property	1	1	0	0
Weapon Law Violation	1	1	1	0
Total Group "A"	408	160	100	35

Total Offenses - 5 year trend



Total Arrests - 5 year trend



	Arrests	
Group "B" Arrests	Adult	Juvenile
Bad Checks	14	0
Curfew/Vagrancy	0	0
Disorderly Conduct	1	0
DUI	80	2
Drunkenness	0	0
Family Offense-nonviolent	0	0
Liquor Law Violation	33	22
Peeping Tom	0	0
Runaways	0	3
Trespass	4	2
All Other Offenses	118	19
Total Group "B"	250	48