# **Kellogg Police Department**

Population: 2,208 County: Shoshone

### Offense Overview

<ul> <li>Offense total</li> </ul>	146
<ul><li>% change from 2008</li></ul>	-23.6
<ul><li># of cleared offenses</li></ul>	59
<ul> <li>Percent cleared</li> </ul>	40.4

- Group "A" Crime Rate per 100,000 population 6612.3
- Summary based reporting crime rate per 100,000 population is calculated for other state crime comparisons only.

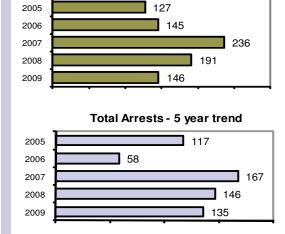
#### **Arrest Overview**

135
-7.5
106
29

Arrest Rate per 100,000 population 6114.1

	Offenses		Arrests	
Group "A" Offenses	# Reported	# Cleared	Adult	Juvenile
Murder	0	0	0	0
Negligent Manslaughter	0	0	0	0
Forcible Rape	1	0	0	0
Robbery	0	0	0	0
Aggravated Assault	2	1	1	0
Burglary	9	1	1	1
Larceny	38	8	5	0
Motor Vehicle Theft	5	2	2	0
Arson	1	0	0	0
Simple Assault	35	20	12	2
Intimidation	5	5	6	0
Bribery	0	0	0	0
Counterfeiting/Forgery	0	0	0	0
Vandalism	24	5	0	5
Drug/Narcotics	6	6	2	0
Drug Equipment	7	7	7	1
Embezzlement	2	0	0	0
Extortion/Blackmail	0	0	0	0
Fraud	7	1	1	0
Gambling	0	0	0	0
Kidnapping	0	0	0	0
Pornography	0	0	0	0
Prostitution	0	0	0	0
Forcible Sodomy	0	0	0	0
Sexual Assault w/Object	0	0	0	0
Forcible Fondling	0	0	0	0
Incest	0	0	0	0
Statutory Rape	1	0	1	0
Stolen Property	2	2	1	2
Weapon Law Violation	1	1	0	0
Total Group "A"	146	59	39	11

#### Total Offenses - 5 year trend



	Arrests		
Group "B" Arrests	Adult	Juvenile	
Bad Checks	0	0	
Curfew/Vagrancy	0	0	
Disorderly Conduct	7	0	
DUI	10	0	
Drunkenness	2	0	
Family Offense-nonviolent	0	0	
Liquor Law Violation	19	8	
Peeping Tom	0	0	
Runaways	0	5	
Trespass	5	0	
All Other Offenses	24	5	
Total Group "B"	67	18	

# **Osburn Police Department**

Population: 1,373 County: Shoshone

### Offense Overview

<ul> <li>Offense total</li> </ul>	48
<ul><li>% change from 2008</li></ul>	65.5
<ul><li># of cleared offenses</li></ul>	18
<ul> <li>Percent cleared</li> </ul>	37.5

- Group "A" Crime Rate per 100,000 population 3496.0
- Summary based reporting crime rate per 100,000 population is calculated for other state crime comparisons only. 1675.2

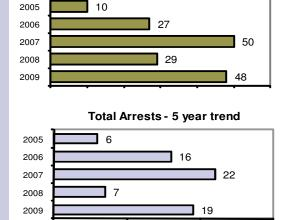
#### **Arrest Overview**

<ul> <li>Arrest total</li> </ul>	19
<ul><li>% change from 2008</li></ul>	171.4
<ul> <li>Adult arrest total</li> </ul>	14
<ul> <li>Juvenile arrest total</li> </ul>	5

Arrest Rate per 100,000 population 1383.8

	Offenses		Offenses Arrests	
Group "A" Offenses	# Reported	# Cleared	Adult	Juvenile
Murder	0	0	0	0
Negligent Manslaughter	0	0	0	0
Forcible Rape	0	0	0	0
Robbery	0	0	0	0
Aggravated Assault	0	0	0	0
Burglary	8	3	2	2
Larceny	13	3	2	1
Motor Vehicle Theft	2	0	0	0
Arson	0	0	0	0
Simple Assault	9	6	2	0
Intimidation	0	0	0	0
Bribery	0	0	0	0
Counterfeiting/Forgery	2	0	0	0
Vandalism	9	1	0	2
Drug/Narcotics	2	2	0	0
Drug Equipment	3	3	4	0
Embezzlement	0	0	0	0
Extortion/Blackmail	0	0	0	0
Fraud	0	0	0	0
Gambling	0	0	0	0
Kidnapping	0	0	0	0
Pornography	0	0	0	0
Prostitution	0	0	0	0
Forcible Sodomy	0	0	0	0
Sexual Assault w/Object	0	0	0	0
Forcible Fondling	0	0	0	0
Incest	0	0	0	0
Statutory Rape	0	0	0	0
Stolen Property	0	0	0	0
Weapon Law Violation	0	0	0	0
Total Group "A"	48	18	10	5

#### Total Offenses - 5 year trend



	Arrests		
Group "B" Arrests	Adult	Juvenile	
Bad Checks	0	0	
Curfew/Vagrancy	0	0	
Disorderly Conduct	0	0	
DUI	0	0	
Drunkenness	0	0	
Family Offense-nonviolent	0	0	
Liquor Law Violation	0	0	
Peeping Tom	0	0	
Runaways	0	0	
Trespass	0	0	
All Other Offenses	4	0	
Total Group "B"	4	0	

# **Pinehurst Police Department**

Population: 1,582 County: Shoshone

### Offense Overview

<ul> <li>Offense total</li> </ul>	35
• % change from 2008	6.1
• # of cleared offenses	8
<ul> <li>Percent cleared</li> </ul>	22.9

- Group "A" Crime Rate per 100,000 population 2212.4
- Summary based reporting crime rate per 100,000 population is calculated for other state crime comparisons only.

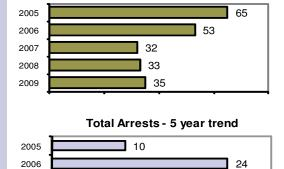
#### **Arrest Overview**

<ul> <li>Arrest total</li> </ul>	13
<ul><li>% change from 2008</li></ul>	85.7
<ul> <li>Adult arrest total</li> </ul>	10
<ul> <li>Juvenile arrest total</li> </ul>	3

• Arrest Rate per 100,000 population 821.7

	Offenses		Arrests	
Group "A" Offenses	# Reported	# Cleared	Adult	Juvenile
Murder	0	0	0	0
Negligent Manslaughter	0	0	0	0
Forcible Rape	1	0	0	0
Robbery	1	0	0	0
Aggravated Assault	0	0	0	0
Burglary	6	1	0	1
Larceny	8	3	2	1
Motor Vehicle Theft	2	0	0	0
Arson	0	0	0	0
Simple Assault	4	1	1	0
Intimidation	2	2	1	0
Bribery	0	0	0	0
Counterfeiting/Forgery	0	0	0	0
Vandalism	8	1	0	0
Drug/Narcotics	0	0	0	0
Drug Equipment	0	0	0	0
Embezzlement	0	0	0	0
Extortion/Blackmail	0	0	0	0
Fraud	3	0	0	0
Gambling	0	0	0	0
Kidnapping	0	0	0	0
Pornography	0	0	0	0
Prostitution	0	0	0	0
Forcible Sodomy	0	0	0	0
Sexual Assault w/Object	0	0	0	0
Forcible Fondling	0	0	0	0
Incest	0	0	0	0
Statutory Rape	0	0	0	0
Stolen Property	0	0	0	0
Weapon Law Violation	0	0	0	0
Total Group "A"	35	8	4	2

#### Total Offenses - 5 year trend



24

	Arrests		
Group "B" Arrests	Adult	Juvenile	
Bad Checks	0	0	
Curfew/Vagrancy	0	0	
Disorderly Conduct	0	1	
DUI	2	0	
Drunkenness	0	0	
Family Offense-nonviolent	0	0	
Liquor Law Violation	0	0	
Peeping Tom	0	0	
Runaways	0	0	
Trespass	0	0	
All Other Offenses	4	0	
Total Group "B"	6	1	

7

2007

2008 2009

# **Shoshone County Sheriff**

Population: 7,610 County: Shoshone

### Offense Overview

<ul> <li>Offense total</li> </ul>	436
<ul><li>% change from 2008</li></ul>	105.7
<ul><li># of cleared offenses</li></ul>	182
<ul> <li>Percent cleared</li> </ul>	41.7

- Group "A" Crime Rate per 100,000 population 5729.3
- Summary based reporting crime rate per 100,000 population is calculated for other state crime comparisons only.

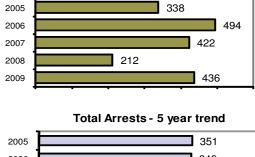
#### **Arrest Overview**

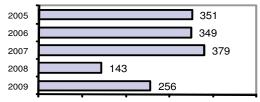
<ul> <li>Arrest total</li> </ul>	256
<ul><li>% change from 2008</li></ul>	79.0
<ul> <li>Adult arrest total</li> </ul>	230
<ul> <li>Juvenile arrest total</li> </ul>	26

• Arrest Rate per 100,000 population 3364.0

	Offenses		Arrests	
Group "A" Offenses	# Reported	# Cleared	Adult	Juvenile
Murder	0	0	0	0
Negligent Manslaughter	0	0	0	0
Forcible Rape	5	4	4	0
Robbery	0	0	0	0
Aggravated Assault	20	13	7	1
Burglary	31	3	3	0
Larceny	103	17	8	4
Motor Vehicle Theft	14	2	1	0
Arson	1	0	0	0
Simple Assault	100	68	32	1
Intimidation	14	11	4	0
Bribery	0	0	0	0
Counterfeiting/Forgery	1	0	0	0
Vandalism	57	6	4	0
Drug/Narcotics	32	22	18	0
Drug Equipment	31	28	12	1
Embezzlement	0	0	0	0
Extortion/Blackmail	0	0	0	0
Fraud	6	1	0	0
Gambling	0	0	0	0
Kidnapping	2	0	0	0
Pornography	5	1	1	0
Prostitution	0	0	0	0
Forcible Sodomy	1	1	1	0
Sexual Assault w/Object	0	0	0	0
Forcible Fondling	10	4	0	0
Incest	0	0	0	0
Statutory Rape	2	0	0	0
Stolen Property	0	0	0	0
Weapon Law Violation	1	1	0	0
Total Group "A"	436	182	95	7

#### Total Offenses - 5 year trend





	Arrests		
Group "B" Arrests	Adult	Juvenile	
Bad Checks	2	0	
Curfew/Vagrancy	0	0	
Disorderly Conduct	7	0	
DUI	51	0	
Drunkenness	3	0	
Family Offense-nonviolent	1	0	
Liquor Law Violation	25	9	
Peeping Tom	0	0	
Runaways	0	1	
Trespass	3	1	
All Other Offenses	43	8	
Total Group "B"	135	19	

# **Shoshone County Total**

Population: 12,773 County: Shoshone

#### Offense Overview

<ul> <li>Offense total</li> </ul>	665
<ul><li>% change from 2008</li></ul>	43.0
<ul><li># of cleared offenses</li></ul>	267

- Percent cleared 40.2
- Group "A" Crime Rate per 100,000 population 5206.3
- Summary based reporting crime rate per 100,000 population is calculated for other state crime comparisons only. 2121.7

### **Arrest Overview**

2005

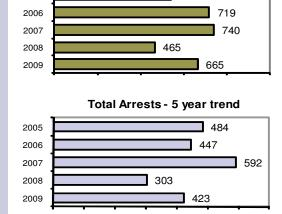
<ul> <li>Arrest total</li> </ul>	423
<ul><li>% change from 2008</li></ul>	39.6
<ul> <li>Adult arrest total</li> </ul>	360
- luvenile arrest total	63

Arrest Rate per 100,000 population 3311.7

	Offenses			ests
Group "A" Offenses	# Reported	# Cleared	Adult	Juvenile
Murder	0	0	0	0
Negligent Manslaughter	0	0	0	0
Forcible Rape	7	4	4	0
Robbery	1	0	0	0
Aggravated Assault	22	14	8	1
Burglary	54	8	6	4
Larceny	162	31	17	6
Motor Vehicle Theft	23	4	3	0
Arson	2	0	0	0
Simple Assault	148	95	47	3
Intimidation	21	18	11	0
Bribery	0	0	0	0
Counterfeiting/Forgery	3	0	0	0
Vandalism	98	13	4	7
Drug/Narcotics	40	30	20	0
Drug Equipment	41	38	23	2
Embezzlement	2	0	0	0
Extortion/Blackmail	0	0	0	0
Fraud	16	2	1	0
Gambling	0	0	0	0
Kidnapping	2	0	0	0
Pornography	5	1	1	0
Prostitution	0	0	0	0
Forcible Sodomy	1	1	1	0
Sexual Assault w/Object	0	0	0	0
Forcible Fondling	10	4	0	0
Incest	0	0	0	0
Statutory Rape	3	0	1	0
Stolen Property	2	2	1	2
Weapon Law Violation	2	2	0	0
Total Group "A"	665	267	148	25

#### Total Offenses - 5 year trend

540



	Arrests		
Group "B" Arrests	Adult	Juvenile	
Bad Checks	2	0	
Curfew/Vagrancy	0	0	
Disorderly Conduct	14	1	
DUI	63	0	
Drunkenness	5	0	
Family Offense-nonviolent	1	0	
Liquor Law Violation	44	17	
Peeping Tom	0	0	
Runaways	0	6	
Trespass	8	1	
All Other Offenses	75	13	
Total Group "B"	212	38	