Buhl Police Department

Population: 4,088 County: Twin Falls

Offense Overview

 Offense total 	280
% change from 2008	-10.0
# of cleared offenses	100
 Percent cleared 	35.7

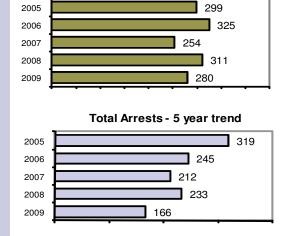
- Group "A" Crime Rate per 100,000 population 6849.3
- Summary based reporting crime rate per 100,000 population is calculated for other state crime comparisons only. 2813.1

Arrest Overview

 Arrest total 	166
% change from 2008	-28.8
 Adult arrest total 	101
 Juvenile arrest total 	65

Arrest Rate per 100,000 population 4060.7

	Offe	nses	Arre	ests
Group "A" Offenses	# Reported	# Cleared	Adult	Juvenile
Murder	0	0	0	0
Negligent Manslaughter	0	0	0	0
Forcible Rape	5	1	1	0
Robbery	0	0	0	0
Aggravated Assault	10	9	3	1
Burglary	24	3	0	8
Larceny	69	10	4	4
Motor Vehicle Theft	7	3	0	2
Arson	0	0	0	0
Simple Assault	32	24	13	1
Intimidation	3	1	0	0
Bribery	0	0	0	0
Counterfeiting/Forgery	5	2	3	0
Vandalism	75	6	0	8
Drug/Narcotics	15	15	9	0
Drug Equipment	17	15	4	3
Embezzlement	0	0	0	0
Extortion/Blackmail	0	0	0	0
Fraud	6	2	0	1
Gambling	0	0	0	0
Kidnapping	2	1	0	0
Pornography	1	1	0	1
Prostitution	0	0	0	0
Forcible Sodomy	0	0	0	0
Sexual Assault w/Object	0	0	0	0
Forcible Fondling	4	4	1	3
Incest	0	0	0	0
Statutory Rape	0	0	0	0
Stolen Property	0	0	0	0
Weapon Law Violation	5	3	2	0
Total Group "A"	280	100	40	32



	Arrests	
Group "B" Arrests	Adult	Juvenile
Bad Checks	0	0
Curfew/Vagrancy	0	0
Disorderly Conduct	1	0
DUI	16	0
Drunkenness	0	0
Family Offense-nonviolent	0	0
Liquor Law Violation	6	8
Peeping Tom	0	0
Runaways	0	16
Trespass	1	1
All Other Offenses	37	8
Total Group "B"	61	33

Filer Police Department

Population: 2,189 County: Twin Falls

Offense Overview

 Offense total 	38
% change from 2008	123.5
# of cleared offenses	21
 Percent cleared 	55.3

- Group "A" Crime Rate per 100,000 population 1736.0
- Summary based reporting crime rate per 100,000 population is calculated for other state crime comparisons only.

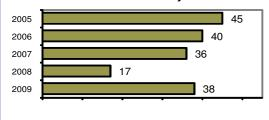
Arrest Overview

 Arrest total 	66
% change from 2008	200.0
 Adult arrest total 	47
 Juvenile arrest total 	19

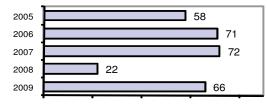
• Arrest Rate per 100,000 population 3015.1

	Offe	nses	Arre	ests
Group "A" Offenses	# Reported	# Cleared	Adult	Juvenile
Murder	0	0	0	0
Negligent Manslaughter	0	0	0	0
Forcible Rape	0	0	0	0
Robbery	0	0	0	0
Aggravated Assault	2	2	0	0
Burglary	2	0	0	0
Larceny	11	3	2	1
Motor Vehicle Theft	1	0	0	0
Arson	0	0	0	0
Simple Assault	7	6	5	1
Intimidation	1	1	0	1
Bribery	0	0	0	0
Counterfeiting/Forgery	1	0	0	0
Vandalism	5	2	2	0
Drug/Narcotics	3	3	2	0
Drug Equipment	2	2	1	0
Embezzlement	0	0	0	0
Extortion/Blackmail	0	0	0	0
Fraud	0	0	0	0
Gambling	0	0	0	0
Kidnapping	0	0	0	0
Pornography	0	0	0	0
Prostitution	0	0	0	0
Forcible Sodomy	0	0	0	0
Sexual Assault w/Object	0	0	0	0
Forcible Fondling	1	0	0	0
Incest	0	0	0	0
Statutory Rape	0	0	0	0
Stolen Property	1	1	1	0
Weapon Law Violation	1	1	1	0
Total Group "A"	38	21	14	3

Total Offenses - 5 year trend



Total Arrests - 5 year trend



	Arrests		
Group "B" Arrests	Adult	Juvenile	
Bad Checks	0	0	
Curfew/Vagrancy	0	10	
Disorderly Conduct	0	0	
DUI	13	1	
Drunkenness	0	0	
Family Offense-nonviolent	0	0	
Liquor Law Violation	9	0	
Peeping Tom	0	0	
Runaways	0	0	
Trespass	0	2	
All Other Offenses	11	3	
Total Group "B"	33	16	

Kimberly Police Department

Population: 3,213 County: Twin Falls

Offense Overview

 Offense total 	144
% change from 2008	51.6
# of cleared offenses	87
 Percent cleared 	60.4

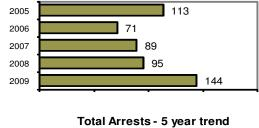
- Group "A" Crime Rate per 100,000 population 4481.8
- Summary based reporting crime rate per 100,000 population is calculated for other state crime comparisons only. 2085.3

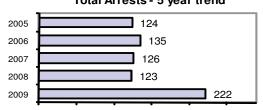
Arrest Overview

 Arrest total 	222
% change from 2008	80.5
 Adult arrest total 	147
 Juvenile arrest total 	75

Arrest Rate per 100,000 population 6909.4

		nses		ests
Group "A" Offenses	# Reported	# Cleared	Adult	Juvenile
Murder	0	0	0	0
Negligent Manslaughter	0	0	0	0
Forcible Rape	2	2	1	0
Robbery	0	0	0	0
Aggravated Assault	4	3	1	2
Burglary	13	3	1	2
Larceny	42	19	5	11
Motor Vehicle Theft	5	3	2	2
Arson	1	1	0	0
Simple Assault	21	19	10	4
Intimidation	0	0	0	0
Bribery	1	1	1	0
Counterfeiting/Forgery	0	0	0	0
Vandalism	23	6	0	0
Drug/Narcotics	12	12	7	5
Drug Equipment	11	11	2	1
Embezzlement	0	0	0	0
Extortion/Blackmail	0	0	0	0
Fraud	0	0	1	0
Gambling	0	0	0	0
Kidnapping	0	0	0	0
Pornography	0	0	0	0
Prostitution	0	0	0	0
Forcible Sodomy	0	0	0	0
Sexual Assault w/Object	0	0	0	0
Forcible Fondling	4	3	1	2
Incest	0	0	0	0
Statutory Rape	0	0	0	0
Stolen Property	4	3	0	3
Weapon Law Violation	1	1	0	0
Total Group "A"	144	87	32	32





	Arrests	
Group "B" Arrests	Adult	Juvenile
Bad Checks	4	0
Curfew/Vagrancy	0	0
Disorderly Conduct	2	2
DUI	23	0
Drunkenness	0	0
Family Offense-nonviolent	0	0
Liquor Law Violation	9	6
Peeping Tom	0	0
Runaways	0	4
Trespass	2	1
All Other Offenses	75	30
Total Group "B"	115	43

Twin Falls Police Department

Population: 43,095 County: Twin Falls

Offense Overview

 Offense total 	3,704
% change from 2008	-5.8
# of cleared offenses	1,777
 Percent cleared 	48.0

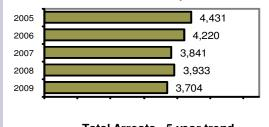
- Group "A" Crime Rate per 100,000 population 8595.0
- Summary based reporting crime rate per 100,000 population is calculated for other state crime comparisons only. 3610.6

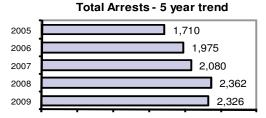
Arrest Overview

 Arrest total 	2,326
% change from 2008	-1.5
 Adult arrest total 	1,969
 Juvenile arrest total 	357

Arrest Rate per 100,000 population 5397.4

	Offe	nses	Arre	ests
Group "A" Offenses	# Reported	# Cleared	Adult	Juvenile
Murder	0	0	0	0
Negligent Manslaughter	0	0	0	0
Forcible Rape	25	15	5	0
Robbery	5	2	0	0
Aggravated Assault	125	89	45	6
Burglary	232	31	13	5
Larceny	1,110	406	256	143
Motor Vehicle Theft	47	3	1	0
Arson	12	0	0	0
Simple Assault	556	425	107	8
Intimidation	81	50	4	1
Bribery	0	0	0	0
Counterfeiting/Forgery	58	26	14	0
Vandalism	588	76	26	9
Drug/Narcotics	373	327	308	20
Drug Equipment	207	184	73	11
Embezzlement	1	0	0	0
Extortion/Blackmail	0	0	0	0
Fraud	79	17	9	2
Gambling	0	0	0	0
Kidnapping	18	13	0	0
Pornography	18	7	3	0
Prostitution	0	0	0	0
Forcible Sodomy	0	0	0	0
Sexual Assault w/Object	3	2	2	0
Forcible Fondling	85	47	20	4
Incest	0	0	0	0
Statutory Rape	13	8	2	0
Stolen Property	21	15	14	0
Weapon Law Violation	47	34	19	3
Total Group "A"	3,704	1,777	921	212





	Arrests		
Group "B" Arrests	Adult	Juvenile	
Bad Checks	10	0	
Curfew/Vagrancy	0	8	
Disorderly Conduct	18	9	
DUI	408	3	
Drunkenness	3	0	
Family Offense-nonviolent	17	0	
Liquor Law Violation	88	28	
Peeping Tom	0	0	
Runaways	0	47	
Trespass	11	2	
All Other Offenses	493	48	
Total Group "B"	1,048	145	

Twin Falls County Sheriff

Population: 22,585 County: Twin Falls

Offense Overview

 Offense total 	685
% change from 2008	-4.6
# of cleared offenses	352
 Percent cleared 	51.4

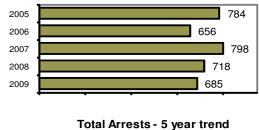
- Group "A" Crime Rate per 100,000 population 3033.0
- Summary based reporting crime rate per 100,000 population is calculated for other state crime comparisons only. 1093.6

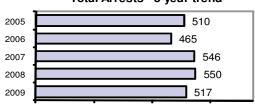
Arrest Overview

 Arrest total 	517
% change from 2008	-6.0
 Adult arrest total 	459
 Juvenile arrest total 	58

Arrest Rate per 100,000 population 2289.1

	Offe	nses	Arre	ests
Group "A" Offenses	# Reported	# Cleared	Adult	Juvenile
Murder	0	0	0	0
Negligent Manslaughter	1	1	1	0
Forcible Rape	4	2	2	0
Robbery	1	0	0	0
Aggravated Assault	32	23	15	0
Burglary	85	8	9	1
Larceny	109	11	9	2
Motor Vehicle Theft	15	3	1	1
Arson	1	1	0	4
Simple Assault	94	73	48	3
Intimidation	12	7	3	0
Bribery	0	0	0	0
Counterfeiting/Forgery	6	3	2	0
Vandalism	68	11	5	16
Drug/Narcotics	92	85	40	2
Drug Equipment	86	83	42	3
Embezzlement	0	0	0	0
Extortion/Blackmail	0	0	0	0
Fraud	13	0	0	0
Gambling	0	0	0	0
Kidnapping	2	2	0	0
Pornography	0	0	0	0
Prostitution	0	0	0	0
Forcible Sodomy	0	0	0	0
Sexual Assault w/Object	0	0	0	0
Forcible Fondling	40	18	6	2
Incest	0	0	0	0
Statutory Rape	4	3	2	0
Stolen Property	5	5	2	0
Weapon Law Violation	15	13	6	0
Total Group "A"	685	352	193	34





	Arrests		
Group "B" Arrests	Adult	Juvenile	
Bad Checks	1	0	
Curfew/Vagrancy	0	0	
Disorderly Conduct	3	0	
DUI	80	1	
Drunkenness	0	0	
Family Offense-nonviolent	4	0	
Liquor Law Violation	60	11	
Peeping Tom	0	0	
Runaways	0	2 2	
Trespass	12	2	
All Other Offenses	106	8	
Total Group "B"	266	24	

Twin Falls County Total

Population: 75,170 County: Twin Falls

Offense Overview

 Offense total 	4,851
% change from 2008	-4.4
• # of cleared offenses	2,337
 Percent cleared 	48.2

- Group "A" Crime Rate per 100,000 population 6453.4
- Summary based reporting crime rate per 100,000 population is calculated for other state crime comparisons only. 2662.0

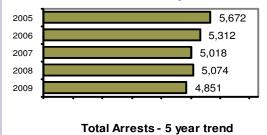
Arrest Overview

 Arrest total 	3,297
% change from 2008	0.2
 Adult arrest total 	2,723
 Juvenile arrest total 	574

• Arrest Rate per 100,000 population 4386.1

	Offe	nses	Arre	ests
Group "A" Offenses	# Reported	# Cleared	Adult	Juvenile
Murder	0	0	0	0
Negligent Manslaughter	1	1	1	0
Forcible Rape	36	20	9	0
Robbery	6	2	0	0
Aggravated Assault	173	126	64	9
Burglary	356	45	23	16
Larceny	1,341	449	276	161
Motor Vehicle Theft	75	12	4	5
Arson	14	2	0	4
Simple Assault	710	547	183	17
Intimidation	97	59	7	2
Bribery	1	1	1	0
Counterfeiting/Forgery	70	31	19	0
Vandalism	759	101	33	33
Drug/Narcotics	495	442	366	27
Drug Equipment	323	295	122	18
Embezzlement	1	0	0	0
Extortion/Blackmail	0	0	0	0
Fraud	98	19	10	3
Gambling	0	0	0	0
Kidnapping	22	16	0	0
Pornography	19	8	3	1
Prostitution	0	0	0	0
Forcible Sodomy	0	0	0	0
Sexual Assault w/Object	3	2	2	0
Forcible Fondling	134	72	28	11
Incest	0	0	0	0
Statutory Rape	17	11	4	0
Stolen Property	31	24	17	3
Weapon Law Violation	69	52	28	3
Total Group "A"	4,851	2,337	1,200	313

Total Offenses - 5 year trend



2005 2,721 2006 2,891 2007 3,036 2008 3,290 2009 3,297

	Arrests		
Group "B" Arrests	Adult	Juvenile	
Bad Checks	15	0	
Curfew/Vagrancy	0	18	
Disorderly Conduct	24	11	
DUI	540	5	
Drunkenness	3	0	
Family Offense-nonviolent	21	0	
Liquor Law Violation	172	53	
Peeping Tom	0	0	
Runaways	0	69	
Trespass	26	8	
All Other Offenses	722	97	
Total Group "B"	1,523	261	