# Agency 2009 Crime Report

# **Weiser Police Department**

Population: 5,275 County: Washington

#### Offense Overview

<ul> <li>Offense total</li> </ul>	207
<ul><li>% change from 2008</li></ul>	-10.4
• # of cleared offenses	123
<ul> <li>Percent cleared</li> </ul>	59.4

- Group "A" Crime Rate per 100,000 population 3924.2
- Summary based reporting crime rate per 100,000 population is calculated for other state crime comparisons only. 1630.3

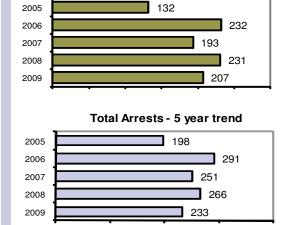
## **Arrest Overview**

233
-12.4
168
65

Arrest Rate per 100,000 population 4417.1

	Offe	nses	Arre	ests
Group "A" Offenses	# Reported	# Cleared	Adult	Juvenile
Murder	0	0	0	0
Negligent Manslaughter	0	0	0	0
Forcible Rape	1	1	1	0
Robbery	0	0	0	0
Aggravated Assault	0	0	0	0
Burglary	33	13	4	5
Larceny	38	15	7	15
Motor Vehicle Theft	13	1	2	0
Arson	1	1	0	3
Simple Assault	65	62	40	15
Intimidation	0	0	0	0
Bribery	0	0	0	0
Counterfeiting/Forgery	7	1	1	0
Vandalism	24	6	4	4
Drug/Narcotics	8	8	6	4
Drug Equipment	7	6	2	0
Embezzlement	0	0	0	0
Extortion/Blackmail	0	0	0	0
Fraud	2	1	0	0
Gambling	0	0	0	0
Kidnapping	0	0	0	0
Pornography	1	1	0	0
Prostitution	0	0	0	0
Forcible Sodomy	0	0	0	0
Sexual Assault w/Object	0	0	0	0
Forcible Fondling	2	2	2	0
Incest	0	0	0	0
Statutory Rape	2	2	2	0
Stolen Property	1	1	1	0
Weapon Law Violation	2	2	2	0
Total Group "A"	207	123	74	46

#### Total Offenses - 5 year trend



	Arrests	
Group "B" Arrests	Adult	Juvenile
Bad Checks	0	0
Curfew/Vagrancy	0	5
Disorderly Conduct	29	2
DUI	26	0
Drunkenness	5	0
Family Offense-nonviolent	0	0
Liquor Law Violation	6	6
Peeping Tom	0	0
Runaways	0	0
Trespass	3	0
All Other Offenses	25	6
Total Group "B"	94	19

# Agency 2009 Crime Report

# **Washington County Sheriff**

Population: 4,915 County: Washington

## Offense Overview

<ul> <li>Offense total</li> </ul>	95
<ul><li>% change from 2008</li></ul>	53.2
<ul><li># of cleared offenses</li></ul>	73
<ul> <li>Percent cleared</li> </ul>	76.8

- Group "A" Crime Rate per 100,000 population 1932.9
- Summary based reporting crime rate per 100,000 population is calculated for other state crime comparisons only.

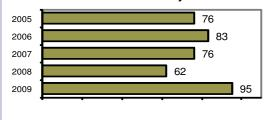
### **Arrest Overview**

<ul> <li>Arrest total</li> </ul>	309
<ul><li>% change from 2008</li></ul>	44.4
<ul> <li>Adult arrest total</li> </ul>	276
<ul> <li>Juvenile arrest total</li> </ul>	33

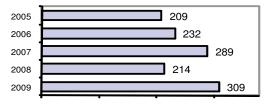
Arrest Rate per 100,000 population 6286.9

	Offenses		Arrests	
Group "A" Offenses	# Reported	# Cleared	Adult	Juvenile
Murder	0	0	0	0
Negligent Manslaughter	0	0	0	0
Forcible Rape	1	1	1	0
Robbery	0	0	0	0
Aggravated Assault	7	6	4	1
Burglary	13	3	3	0
Larceny	16	10	11	4
Motor Vehicle Theft	2	2	2	0
Arson	0	0	0	0
Simple Assault	12	12	9	0
Intimidation	0	0	0	0
Bribery	0	0	0	0
Counterfeiting/Forgery	0	0	0	0
Vandalism	6	2	0	1
Drug/Narcotics	15	15	13	0
Drug Equipment	17	17	5	1
Embezzlement	0	0	0	0
Extortion/Blackmail	0	0	0	0
Fraud	3	2	2	0
Gambling	0	0	0	0
Kidnapping	0	0	0	0
Pornography	0	0	0	0
Prostitution	0	0	0	0
Forcible Sodomy	0	0	0	0
Sexual Assault w/Object	0	0	0	0
Forcible Fondling	3	3	1	1
Incest	0	0	0	0
Statutory Rape	0	0	0	0
Stolen Property	0	0	0	0
Weapon Law Violation	0	0	0	0
Total Group "A"	95	73	51	8

#### Total Offenses - 5 year trend



## Total Arrests - 5 year trend



	Arrests	
Group "B" Arrests	Adult	Juvenile
Bad Checks	0	0
Curfew/Vagrancy	0	0
Disorderly Conduct	7	0
DUI	30	0
Drunkenness	0	0
Family Offense-nonviolent	0	0
Liquor Law Violation	25	11
Peeping Tom	0	0
Runaways	0	0
Trespass	4	0
All Other Offenses	159	14
Total Group "B"	225	25

# Agency 2009 Crime Report

# **Washington County Total**

Population: 10,190 County: Washington

## Offense Overview

<ul> <li>Offense total</li> </ul>	302
<ul><li>% change from 2008</li></ul>	3.1
<ul><li># of cleared offenses</li></ul>	196
<ul> <li>Percent cleared</li> </ul>	64.9

- Group "A" Crime Rate per 100,000 population 2963.7
- Summary based reporting crime rate per 100,000 population is calculated for other state crime comparisons only. 1226.7

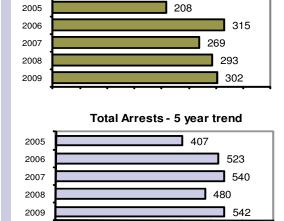
#### **Arrest Overview**

<ul> <li>Arrest total</li> </ul>	542
<ul><li>% change from 2008</li></ul>	12.9
<ul> <li>Adult arrest total</li> </ul>	444
<ul> <li>Juvenile arrest total</li> </ul>	98

Arrest Rate per 100,000 population 5318.9

		nses	Arre	ests
Group "A" Offenses	# Reported	# Cleared	Adult	Juvenile
Murder	0	0	0	0
Negligent Manslaughter	0	0	0	0
Forcible Rape	2	2	2	0
Robbery	0	0	0	0
Aggravated Assault	7	6	4	1
Burglary	46	16	7	5
Larceny	54	25	18	19
Motor Vehicle Theft	15	3	4	0
Arson	1	1	0	3
Simple Assault	77	74	49	15
Intimidation	0	0	0	0
Bribery	0	0	0	0
Counterfeiting/Forgery	7	1	1	0
Vandalism	30	8	4	5
Drug/Narcotics	23	23	19	4
Drug Equipment	24	23	7	1
Embezzlement	0	0	0	0
Extortion/Blackmail	0	0	0	0
Fraud	5	3	2	0
Gambling	0	0	0	0
Kidnapping	0	0	0	0
Pornography	1	1	0	0
Prostitution	0	0	0	0
Forcible Sodomy	0	0	0	0
Sexual Assault w/Object	0	0	0	0
Forcible Fondling	5	5	3	1
Incest	0	0	0	0
Statutory Rape	2	2	2	0
Stolen Property	1	1	1	0
Weapon Law Violation	2	2	2	0
Total Group "A"	302	196	125	54

#### Total Offenses - 5 year trend



	Arrests	
Group "B" Arrests	Adult	Juvenile
Bad Checks	0	0
Curfew/Vagrancy	0	5
Disorderly Conduct	36	2
DUI	56	0
Drunkenness	5	0
Family Offense-nonviolent	0	0
Liquor Law Violation	31	17
Peeping Tom	0	0
Runaways	0	0
Trespass	7	0
All Other Offenses	184	20
Total Group "B"	319	44