CHUBBUCK POLICE DEPARTMENT

Population: County: 12,745 Bannock

Offense Overview

 Offense total 	1,221
% change from 2009	-1.1
• # of cleared offenses	538
 Percent cleared 	44.1

- Group "A" Crime Rate per 100,000 population 9580.2
- Summary based reporting crime rate per 100,000 population is calculated for other state crime comparisons only.

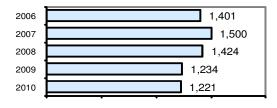
Arrest Overview

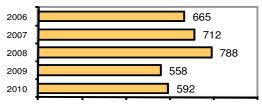
 Arrest total 	592
% change from 2009	6.1
 Adult arrest total 	407
 Juvenile arrest total 	185

Arrest Rate per 100,000 population 4645.0

	Offenses		Arre	ests
Group "A" Offenses	# Reported	# Cleared	Adult	Juvenile
Murder	0	0	0	0
Negligent Manslaughter	0	0	0	0
Forcible Rape	4	3	2	0
Robbery	8	5	4	0
Aggravated Assault	34	23	5	0
Burglary	44	6	11	1
Larceny	449	161	97	97
Motor Vehicle Theft	17	4	2	0
Arson	1	0	0	0
Simple Assault	254	176	53	7
Intimidation	45	7	1	0
Bribery	0	0	0	0
Counterfeiting/Forgery	5	0	2	0
Vandalism	154	24	6	9
Drug/Narcotics	54	51	33	14
Drug Equipment	58	55	15	4
Embezzlement	10	8	4	0
Extortion/Blackmail	0	0	0	0
Fraud	33	9	6	1
Gambling	0	0	0	0
Kidnapping	0	0	0	0
Pornography	3	0	0	0
Prostitution	0	0	0	0
Forcible Sodomy	0	0	0	0
Sexual Assault w/Object	0	0	0	0
Forcible Fondling	2	0	0	0
Incest	0	0	0	0
Statutory Rape	1	1	1	0
Stolen Property	3	3	4	0
Weapon Law Violation	42	2	0	0
Total Group "A"	1,221	538	246	133

Total Offenses - 5 year trend





	Arrests		
Group "B" Arrests	Adult	Juvenile	
Bad Checks	0	0	
Curfew/Vagrancy	0	9	
Disorderly Conduct	16	11	
DUI	55	2	
Drunkenness	0	0	
Family Offense-nonviolent	5	0	
Liquor Law Violation	23	9	
Peeping Tom	0	0	
Runaways	0	18	
Trespass	4	0	
All Other Offenses	58	3	
Total Group "B"	161	52	

Agency/County Information

page 93

2010 Crime In Idaho

POCATELLO POLICE DEPARTMENT

Population: County:

54,912 Bannock

Offense Overview

26
2.4
313
0.1

- Group "A" Crime Rate per 100,000 population 8242.3
- Summary based reporting crime rate per 100,000 population is calculated for other state crime comparisons only.

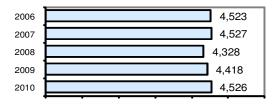
Arrest Overview

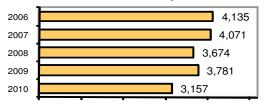
 Arrest total 	3,157
% change from 2009	-16.5
 Adult arrest total 	2,302
 Juvenile arrest total 	855

Arrest Rate per 100,000 population 5749.2

	Offenses		Arre	ests
Group "A" Offenses	# Reported	# Cleared	Adult	Juvenile
Murder	1	1	1	0
Negligent Manslaughter	0	0	0	0
Forcible Rape	24	5	2	0
Robbery	6	2	7	0
Aggravated Assault	101	60	36	2
Burglary	293	20	15	4
Larceny	1,369	290	156	78
Motor Vehicle Theft	68	12	5	1
Arson	5	0	0	0
Simple Assault	1,103	812	289	80
Intimidation	23	14	11	0
Bribery	0	0	0	0
Counterfeiting/Forgery	50	17	19	1
Vandalism	863	110	49	35
Drug/Narcotics	221	194	134	41
Drug Equipment	199	187	60	21
Embezzlement	9	5	4	0
Extortion/Blackmail	0	0	0	0
Fraud	84	19	10	1
Gambling	0	0	0	0
Kidnapping	2	1	2	0
Pornography	2	1	0	1
Prostitution	0	0	0	0
Forcible Sodomy	2	0	0	0
Sexual Assault w/Object	0	0	0	0
Forcible Fondling	27	19	3	4
Incest	0	0	0	0
Statutory Rape	5	4	2	0
Stolen Property	17	12	24	6
Weapon Law Violation	52	28	7	12
Total Group "A"	4,526	1,813	836	287

Total Offenses - 5 year trend





·			
	Arrests		
Group "B" Arrests	Adult	Juvenile	
Bad Checks	4	0	
Curfew/Vagrancy	0	40	
Disorderly Conduct	159	149	
DUI	305	4	
Drunkenness	7	0	
Family Offense-nonviolent	38	0	
Liquor Law Violation	141	55	
Peeping Tom	0	0	
Runaways	0	68	
Trespass	63	6	
All Other Offenses	749	246	
Total Group "B"	1,466	568	

Agency/County Information

page 94

BANNOCK COUNTY SHERIFF

Population: 15,261 County: Bannock

Partial year January - April

Offense Overview

• Oliense lotai	100
% change from 2009	-60.9
# of cleared offenses	79
 Percent cleared 	47.6

- Group "A" Crime Rate per 100,000 population 1087.7
- Summary based reporting crime rate per 100,000 population is calculated for other state crime comparisons only.


Arrest Overview

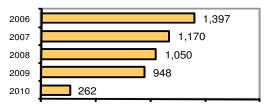
 Arrest total 	262
% change from 2009	-72.4
 Adult arrest total 	218
 Juvenile arrest total 	44

Arrest Rate per 100,000 population 1716.8

	Offenses		Arre	ests
Group "A" Offenses	# Reported	# Cleared	Adult	Juvenile
Murder	0	0	0	0
Negligent Manslaughter	0	0	0	0
Forcible Rape	0	0	0	0
Robbery	0	0	0	0
Aggravated Assault	4	4	1	0
Burglary	14	0	1	0
Larceny	54	7	1	4
Motor Vehicle Theft	3	0	0	0
Arson	0	0	0	0
Simple Assault	25	22	6	4
Intimidation	0	0	0	0
Bribery	0	0	0	0
Counterfeiting/Forgery	0	0	0	0
Vandalism	15	1	0	2
Drug/Narcotics	23	21	23	2
Drug Equipment	25	23	6	2
Embezzlement	0	0	0	0
Extortion/Blackmail	0	0	0	0
Fraud	1	0	0	0
Gambling	0	0	0	0
Kidnapping	0	0	0	0
Pornography	0	0	0	0
Prostitution	0	0	0	0
Forcible Sodomy	0	0	0	0
Sexual Assault w/Object	0	0	0	0
Forcible Fondling	0	0	0	0
Incest	0	0	0	0
Statutory Rape	0	0	0	0
Stolen Property	1	1	1	1
Weapon Law Violation	1	0	0	0
Total Group "A"	166	79	39	15

Total Offenses - 5 year trend





	Arrests		
Group "B" Arrests	Adult	Juvenile	
Bad Checks	0	0	
Curfew/Vagrancy	0	0	
Disorderly Conduct	4	2	
DUI	17	0	
Drunkenness	0	0	
Family Offense-nonviolent	0	0	
Liquor Law Violation	5	3	
Peeping Tom	0	0	
Runaways	0	0	
Trespass	0	0	
All Other Offenses	153	24	
Total Group "B"	179	29	

page 95

BANNOCK COUNTY TOTAL

Population: County:

82,918

Bannock

Offense Overview

 Offense total 5,913 • % change from 2009 -2.7 • # of cleared offenses 2,430 • Percent cleared 41.1

• Group "A" Crime Rate per 100,000 population 7131.1

• Summary based reporting crime rate per 100,000 population is calculated for other state crime comparisons only. 3013.8

Arrest Overview

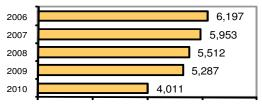
 Arrest total 	4,011
% change from 2009	-24.1
 Adult arrest total 	2,927
 Juvenile arrest total 	1,084

 Arrest Rate per 100,000 population 4837.3

	Offenses		Arrests	
Group "A" Offenses	# Reported	# Cleared	Adult	Juvenile
Murder	1	1	1	0
Negligent Manslaughter	0	0	0	0
Forcible Rape	28	8	4	0
Robbery	14	7	11	0
Aggravated Assault	139	87	42	2
Burglary	351	26	27	5
Larceny	1,872	458	254	179
Motor Vehicle Theft	88	16	7	1
Arson	6	0	0	0
Simple Assault	1,382	1,010	348	91
Intimidation	68	21	12	0
Bribery	0	0	0	0
Counterfeiting/Forgery	55	17	21	1
Vandalism	1,032	135	55	46
Drug/Narcotics	298	266	190	57
Drug Equipment	282	265	81	27
Embezzlement	19	13	8	0
Extortion/Blackmail	0	0	0	0
Fraud	118	28	16	2
Gambling	0	0	0	0
Kidnapping	2	1	2	0
Pornography	5	1	0	1
Prostitution	0	0	0	0
Forcible Sodomy	2	0	0	0
Sexual Assault w/Object	0	0	0	0
Forcible Fondling	29	19	3	4
Incest	0	0	0	0
Statutory Rape	6	5	3	0
Stolen Property	21	16	29	7
Weapon Law Violation	95	30	7	12
Total Group "A"	5,913	2,430	1,121	435

Total Offenses - 5 year trend





	Arrests		
Group "B" Arrests	Adult	Juvenile	
Bad Checks	4	0	
Curfew/Vagrancy	0	49	
Disorderly Conduct	179	162	
DUI	377	6	
Drunkenness	7	0	
Family Offense-nonviolent	43	0	
Liquor Law Violation	169	67	
Peeping Tom	0	0	
Runaways	0	86	
Trespass	67	6	
All Other Offenses	960	273	
Total Group "B"	1,806	649	