AGENCY 2010 CRIME REPORT

MONTPELIER POLICE DEPARTMENT

Population: 2,302

County: Bear Lake

Offense Overview

 Offense total 	189
% change from 2009	11.8
# of cleared offenses	94
 Percent cleared 	49.7

- Group "A" Crime Rate per 100,000 population 8210.3
- · Summary based reporting crime rate per 100,000 population is calculated for other state crime comparisons only. 2954.0

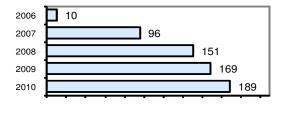
Arrest Overview

 Arrest total 	161
% change from 2009	120.5
 Adult arrest total 	98
 Juvenile arrest total 	63

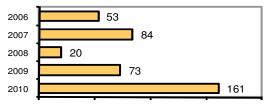
 Arrest Rate per 100,000 population 6993.9

	Offenses		Arrests	
Group "A" Offenses	# Reported	# Cleared	Adult	Juvenile
Murder	0	0	0	0
Negligent Manslaughter	0	0	0	0
Forcible Rape	2	2	2	0
Robbery	0	0	0	0
Aggravated Assault	6	5	4	1
Burglary	19	6	4	9
Larceny	39	11	7	7
Motor Vehicle Theft	2	2	1	1
Arson	0	0	0	0
Simple Assault	30	25	13	5
Intimidation	8	5	2	0
Bribery	0	0	0	0
Counterfeiting/Forgery	2	2	1	0
Vandalism	47	5	2	1
Drug/Narcotics	11	11	6	3
Drug Equipment	7	7	2	0
Embezzlement	0	0	0	0
Extortion/Blackmail	0	0	0	0
Fraud	1	1	1	0
Gambling	0	0	0	0
Kidnapping	1	1	0	0
Pornography	0	0	0	0
Prostitution	0	0	0	0
Forcible Sodomy	0	0	0	0
Sexual Assault w/Object	0	0	0	0
Forcible Fondling	9	7	3	2
Incest	0	0	0	0
Statutory Rape	2	2	0	0
Stolen Property	0	0	0	0
Weapon Law Violation	3	2	1	1
Total Group "A"	189	94	49	30

Total Offenses - 5 year trend



Total Arrests - 5 year trend



	Arrests		
Group "B" Arrests	Adult	Juvenile	
Bad Checks	6	0	
Curfew/Vagrancy	0	0	
Disorderly Conduct	4	0	
DUI	18	0	
Drunkenness	0	0	
Family Offense-nonviolent	0	0	
Liquor Law Violation	5	6	
Peeping Tom	0	0	
Runaways	0	1	
Trespass	4	13	
All Other Offenses	12	13	
Total Group "B"	49	33	

page 97

AGENCY 2010 CRIME REPORT

BEAR LAKE COUNTY SHERIFF

Population: 3,388 County: Bear Lake

Offense Overview

 Offense total 	75
% change from 2009	97.4
• # of cleared offenses	9
 Percent cleared 	12.0

- Group "A" Crime Rate per 100,000 population 2213.7
- Summary based reporting crime rate per 100,000 population is calculated for other state crime comparisons only.

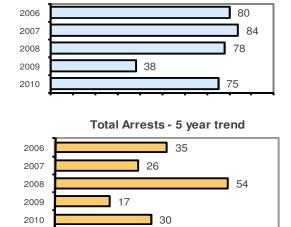
Arrest Overview

 Arrest total 	30
% change from 2009	76.5
 Adult arrest total 	28
 Juvenile arrest total 	2

Arrest Rate per 100,000 population 885.5

	Offenses		Arrests	
Group "A" Offenses	# Reported	# Cleared	Adult	Juvenile
Murder	0	0	0	0
Negligent Manslaughter	0	0	0	0
Forcible Rape	0	0	0	0
Robbery	0	0	0	0
Aggravated Assault	1	1	1	0
Burglary	6	0	0	0
Larceny	31	2	2	0
Motor Vehicle Theft	2	0	0	0
Arson	0	0	0	0
Simple Assault	7	3	2	0
Intimidation	3	0	0	0
Bribery	0	0	0	0
Counterfeiting/Forgery	0	0	0	0
Vandalism	15	2	2	0
Drug/Narcotics	0	0	0	0
Drug Equipment	1	1	1	0
Embezzlement	0	0	0	0
Extortion/Blackmail	0	0	0	0
Fraud	6	0	0	0
Gambling	0	0	0	0
Kidnapping	0	0	0	0
Pornography	0	0	0	0
Prostitution	0	0	0	0
Forcible Sodomy	0	0	0	0
Sexual Assault w/Object	0	0	0	0
Forcible Fondling	1	0	0	0
Incest	0	0	0	0
Statutory Rape	1	0	0	0
Stolen Property	0	0	0	0
Weapon Law Violation	1	0	0	0
Total Group "A"	75	9	8	0

Total Offenses - 5 year trend



	Arrests		
Group "B" Arrests	Adult	Juvenile	
Bad Checks	0	0	
Curfew/Vagrancy	0	0	
Disorderly Conduct	3	0	
DUI	9	0	
Drunkenness	0	0	
Family Offense-nonviolent	0	0	
Liquor Law Violation	0	1	
Peeping Tom	0	0	
Runaways	0	0	
Trespass	2	1	
All Other Offenses	6	0	
Total Group "B"	20	2	

Agency/County Information

page 98

AGENCY 2010 CRIME REPORT

BEAR LAKE COUNTY TOTAL

Population: 5,690 County: Bear Lake

-	-		_			
/ Y+1		ıse	<i>(</i> 1)	mr	VΛ	NA
OI.		136	\mathbf{v}		VIC	٧v

 Offense total 	264
% change from 2009	27.5
# of cleared offenses	103
 Percent cleared 	39.0

- Group "A" Crime Rate per 100,000 population 4639.7
- Summary based reporting crime rate per 100,000 population is calculated for other state crime comparisons only.

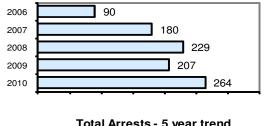
Arrest Overview

 Arrest total 	191
% change from 2009	112.2
 Adult arrest total 	126
 Juvenile arrest total 	65

Arrest Rate per 100,000 population 3356.8

	Offenses		Arrests	
Group "A" Offenses	# Reported	# Cleared	Adult	Juvenile
Murder	0	0	0	0
Negligent Manslaughter	0	0	0	0
Forcible Rape	2	2	2	0
Robbery	0	0	0	0
Aggravated Assault	7	6	5	1
Burglary	25	6	4	9
Larceny	70	13	9	7
Motor Vehicle Theft	4	2	1	1
Arson	0	0	0	0
Simple Assault	37	28	15	5
Intimidation	11	5	2	0
Bribery	0	0	0	0
Counterfeiting/Forgery	2	2	1	0
Vandalism	62	7	4	1
Drug/Narcotics	11	11	6	3
Drug Equipment	8	8	3	0
Embezzlement	0	0	0	0
Extortion/Blackmail	0	0	0	0
Fraud	7	1	1	0
Gambling	0	0	0	0
Kidnapping	1	1	0	0
Pornography	0	0	0	0
Prostitution	0	0	0	0
Forcible Sodomy	0	0	0	0
Sexual Assault w/Object	0	0	0	0
Forcible Fondling	10	7	3	2
Incest	0	0	0	0
Statutory Rape	3	2	0	0
Stolen Property	0	0	0	0
Weapon Law Violation	4	2	1	1
Total Group "A"	264	103	57	30

Total Offenses - 5 year trend



Total Arrests - 5 year trend			
2006	88		
2007	110		
2008	74		
2009	90		
2010	191		

	Arrests	
Group "B" Arrests	Adult	Juvenile
Bad Checks	6	0
Curfew/Vagrancy	0	0
Disorderly Conduct	7	0
DUI	27	0
Drunkenness	0	0
Family Offense-nonviolent	0	0
Liquor Law Violation	5	7
Peeping Tom	0	0
Runaways	0	1
Trespass	6	14
All Other Offenses	18	13
Total Group "B"	69	35

Agency/County Information

page 99