AGENCY 2010 CRIME REPORT

ST. MARIES POLICE DEPARTMENT

Population: County:

2,593 Benewah

Offense Overview

Offense total	84
% change from 2009	-26.3
# of cleared offenses	55
 Percent cleared 	65.5

- Group "A" Crime Rate per 100,000 population 3239.5
- Summary based reporting crime rate per 100,000 population is calculated for other state crime comparisons only.
 694.2

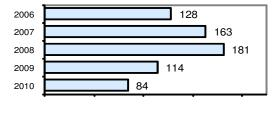
Arrest Overview

 Arrest total 	114
% change from 2009	-40.3
 Adult arrest total 	102
 Juvenile arrest total 	12

Arrest Rate per 100,000 population 4396.5

	Offenses			ests
Group "A" Offenses	# Reported	# Cleared	Adult	Juvenile
Murder	0	0	0	0
Negligent Manslaughter	0	0	0	0
Forcible Rape	1	0	0	0
Robbery	0	0	0	0
Aggravated Assault	4	4	6	0
Burglary	7	2	1	2
Larceny	5	1	1	0
Motor Vehicle Theft	1	1	0	0
Arson	0	0	0	0
Simple Assault	17	14	12	0
Intimidation	4	0	0	0
Bribery	0	0	0	0
Counterfeiting/Forgery	1	0	0	0
Vandalism	6	4	2	0
Drug/Narcotics	12	10	13	0
Drug Equipment	19	17	9	2
Embezzlement	1	0	0	0
Extortion/Blackmail	0	0	0	0
Fraud	4	0	0	0
Gambling	0	0	0	0
Kidnapping	0	0	0	0
Pornography	0	0	0	0
Prostitution	0	0	0	0
Forcible Sodomy	0	0	0	0
Sexual Assault w/Object	0	0	0	0
Forcible Fondling	1	1	1	0
Incest	0	0	0	0
Statutory Rape	0	0	0	0
Stolen Property	0	0	0	0
Weapon Law Violation	1	1	1	0
Total Group "A"	84	55	46	4

Total Offenses - 5 year trend



Total Arrests - 5 year trend



	Arrests		
Group "B" Arrests	Adult	Juvenile	
Bad Checks	0	0	
Curfew/Vagrancy	0	0	
Disorderly Conduct	2	0	
DUI	31	0	
Drunkenness	0	0	
Family Offense-nonviolent	0	0	
Liquor Law Violation	12	5	
Peeping Tom	0	0	
Runaways	0	0	
Trespass	0	0	
All Other Offenses	11	3	
Total Group "B"	56	8	

Agency/County Information

page 100

AGENCY 2010 CRIME REPORT

BENEWAH COUNTY SHERIFF

Population:
County: B

6,634 Benewah

Offense Overview

Oliense lotai	108
% change from 2009	-23.9
# of cleared offenses	79
 Percent cleared 	0.0

- Group "A" Crime Rate per 100,000 population 1628.0
- Summary based reporting crime rate per 100,000 population is calculated for other state crime comparisons only.

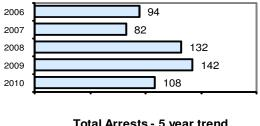
Arrest Overview

 Arrest total 	208
% change from 2009	-26.0
 Adult arrest total 	180
 Juvenile arrest total 	28

Arrest Rate per 100,000 population 3135.4

	Offenses		Arre	ests
Group "A" Offenses	# Reported	# Cleared	Adult	Juvenile
Murder	0	0	0	0
Negligent Manslaughter	0	0	0	0
Forcible Rape	0	0	0	0
Robbery	0	0	0	0
Aggravated Assault	4	4	4	0
Burglary	10	6	4	1
Larceny	19	6	6	1
Motor Vehicle Theft	4	2	1	0
Arson	0	0	0	0
Simple Assault	19	14	11	0
Intimidation	0	0	0	0
Bribery	0	0	0	0
Counterfeiting/Forgery	0	0	0	0
Vandalism	6	4	4	0
Drug/Narcotics	18	17	9	3
Drug Equipment	13	12	9	1
Embezzlement	0	0	0	0
Extortion/Blackmail	0	0	0	0
Fraud	0	0	0	0
Gambling	0	0	0	0
Kidnapping	0	0	0	0
Pornography	0	0	0	0
Prostitution	0	0	0	0
Forcible Sodomy	0	0	0	0
Sexual Assault w/Object	0	0	0	0
Forcible Fondling	11	10	3	0
Incest	0	0	0	0
Statutory Rape	0	0	0	0
Stolen Property	0	0	0	0
Weapon Law Violation	4	4	4	0
Total Group "A"	108	79	55	6

Total Offenses - 5 year trend



	Total Arrests - 5 year trend
2006	175
2007	221
2008	260
2009	281
2010	208
1	

	Arrests		
Group "B" Arrests	Adult	Juvenile	
Bad Checks	1	0	
Curfew/Vagrancy	0	0	
Disorderly Conduct	1	0	
DUI	27	1	
Drunkenness	2	0	
Family Offense-nonviolent	3	0	
Liquor Law Violation	10	2	
Peeping Tom	0	0	
Runaways	0	0	
Trespass	4	0	
All Other Offenses	77	19	
Total Group "B"	125	22	

Agency/County Information

page 101

2010 Crime In Idaho

AGENCY 2010 CRIME REPORT

BENEWAH COUNTY TOTAL

Population: County:

9,227

ounty: Benewah

Offense Overview

 Offense total 	192
% change from 2009	-25.0
# of cleared offenses	134
 Percent cleared 	69.8

- Group "A" Crime Rate per 100,000 population 2080.8
- Summary based reporting crime rate per 100,000 population is calculated for other state crime comparisons only.

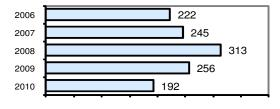
Arrest Overview

 Arrest total 	322
% change from 2009	-31.8
 Adult arrest total 	282
 Juvenile arrest total 	40

Arrest Rate per 100,000 population 3489.8

	Offenses		Arre	ests
Group "A" Offenses	# Reported	# Cleared	Adult	Juvenile
Murder	0	0	0	0
Negligent Manslaughter	0	0	0	0
Forcible Rape	1	0	0	0
Robbery	0	0	0	0
Aggravated Assault	8	8	10	0
Burglary	17	8	5	3
Larceny	24	7	7	1
Motor Vehicle Theft	5	3	1	0
Arson	0	0	0	0
Simple Assault	36	28	23	0
Intimidation	4	0	0	0
Bribery	0	0	0	0
Counterfeiting/Forgery	1	0	0	0
Vandalism	12	8	6	0
Drug/Narcotics	30	27	22	3
Drug Equipment	32	29	18	3
Embezzlement	1	0	0	0
Extortion/Blackmail	0	0	0	0
Fraud	4	0	0	0
Gambling	0	0	0	0
Kidnapping	0	0	0	0
Pornography	0	0	0	0
Prostitution	0	0	0	0
Forcible Sodomy	0	0	0	0
Sexual Assault w/Object	0	0	0	0
Forcible Fondling	12	11	4	0
Incest	0	0	0	0
Statutory Rape	0	0	0	0
Stolen Property	0	0	0	0
Weapon Law Violation	5	5	5	0
Total Group "A"	192	134	101	10

Total Offenses - 5 year trend



Total Arrests - 5 year trend



	Arrests	
Group "B" Arrests	Adult	Juvenile
Bad Checks	1	0
Curfew/Vagrancy	0	0
Disorderly Conduct	3	0
DUI	58	1
Drunkenness	2	0
Family Offense-nonviolent	3	0
Liquor Law Violation	22	7
Peeping Tom	0	0
Runaways	0	0
Trespass	4	0
All Other Offenses	88	22
Total Group "B"	181	30

Agency/County Information

page 102