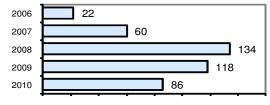
BELLEVUE MARSHAL

Population: County:

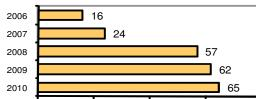
2,259 Blaine

			Offenses		Arrests	
		Group "A" Offenses	# Reported	# Cleared	Adult	Juvenile
		Murder	0	0	0	0
Offense Overview		Negligent Manslaughter	0	0	0	0
 Offense total 	86	Forcible Rape	0	0	0	0
 % change from 2009 	-27.1	Robbery	0	0	0	0
 # of cleared offenses 	30	Aggravated Assault	4	2	2	0
 Percent cleared 	34.9	Burglary	14	0	0	0
		Larceny	20	2	2	0
 Group "A" Crime Rate 		Motor Vehicle Theft	1	0	0	0
per 100,000 population	3807.0	Arson	0	0	0	0
		Simple Assault	5	3	3	0
 Summary based reporting 	g	Intimidation	2	0	0	0
crime rate per 100,000		Bribery	0	0	0	0
population is calculated		Counterfeiting/Forgery	5	2	0	1
for other state crime		Vandalism	9	1	0	0
comparisons only.	1726.4	Drug/Narcotics	6	6	7	0
		Drug Equipment	9	7	2	0
		Embezzlement	2	1	0	0
		Extortion/Blackmail	0	0	0	0
Arrest Overview		Fraud	2	0	0	0
 Arrest total 	65	Gambling	0	0	0	0
 % change from 2009 	4.8	Kidnapping	0	0	0	0
 Adult arrest total 	57	Pornography	0	0	0	0
 Juvenile arrest total 	8	Prostitution	0	0	0	0
		Forcible Sodomy	0	0	0	0
 Arrest Rate per 		Sexual Assault w/Object	0	0	0	0
100,000 population	2877.4	Forcible Fondling	1	1	1	0
		Incest	0	0	0	0
		Statutory Rape	1	1	0	0
		Stolen Property	1	0	0	0
		Weapon Law Violation	4	4	0	1
		Total Group "A"	86	30	17	2

Total Offenses - 5 year trend



Total Arrests - 5 year trend



Agency/County Information

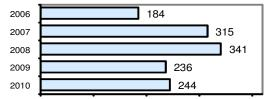
	Arrests		
Group "B" Arrests	Adult	Juvenile	
Bad Checks	0	0	
Curfew/Vagrancy	0	0	
Disorderly Conduct	0	0	
DUI	33	1	
Drunkenness	0	0	
Family Offense-nonviolent	0	0	
Liquor Law Violation	0	4	
Peeping Tom	0	0	
Runaways	0	0	
Trespass	2	0	
All Other Offenses	5	1	
Total Group "B"	40	6	

HAILEY POLICE DEPARTMENT

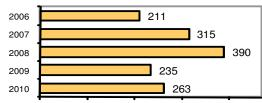
Population: 8,242 County: Blaine

			Offe	nses	Arre	ests
		Group "A" Offenses	# Reported	# Cleared	Adult	Juvenile
		Murder	0	0	0	0
Offense Overview		Negligent Manslaughter	0	0	0	0
 Offense total 	244	Forcible Rape	2	1	1	0
 % change from 2009 	3.4	Robbery	0	0	0	0
 # of cleared offenses 	165	Aggravated Assault	34	33	17	10
 Percent cleared 	67.6	Burglary	65	33	10	23
		Larceny	33	19	4	8
 Group "A" Crime Rate 		Motor Vehicle Theft	6	2	2	0
per 100,000 population	2960.4	Arson	2	0	0	0
		Simple Assault	13	12	9	1
 Summary based reportir 	ıg	Intimidation	6	5	5	0
crime rate per 100,000		Bribery	0	0	0	0
population is calculated		Counterfeiting/Forgery	1	1	2	0
for other state crime		Vandalism	31	9	4	2
comparisons only.	1722.9	Drug/Narcotics	18	18	8	8
		Drug Equipment	20	20	5	2
		Embezzlement	0	0	0	0
		Extortion/Blackmail	0	0	0	3
Arrest Overview		Fraud	4	3	2	1
 Arrest total 	263	Gambling	0	0	0	0
 % change from 2009 	11.9	Kidnapping	0	0	0	0
 Adult arrest total 	178	Pornography	0	0	0	0
 Juvenile arrest total 	85	Prostitution	0	0	0	0
		Forcible Sodomy	0	0	0	0
 Arrest Rate per 		Sexual Assault w/Object	0	0	0	0
100,000 population	3191.0	Forcible Fondling	1	1	1	0
		Incest	0	0	0	0
		Statutory Rape	0	0	0	0
		Stolen Property	4	4	0	3
		Weapon Law Violation	4	4	0	2
		Total Group "A"	244	165	70	63

Total Offenses - 5 year trend



Total Arrests - 5 year trend



Agency/County Information

	Arrests		
Group "B" Arrests	Adult	Juvenile	
Bad Checks	4	0	
Curfew/Vagrancy	0	0	
Disorderly Conduct	3	3	
DUI	47	0	
Drunkenness	1	0	
Family Offense-nonviolent	2	0	
Liquor Law Violation	14	3	
Peeping Tom	0	0	
Runaways	0	0	
Trespass	3	0	
All Other Offenses	34	16	
Total Group "B"	108	22	

KETCHUM POLICE DEPARTMENT

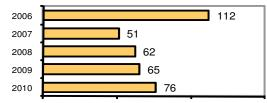
Population: 3,401 County: Blaine

			Offe	nses	Arre	ests
		Group "A" Offenses	# Reported	# Cleared	Adult	Juvenile
		Murder	0	0	0	0
Offense Overview		Negligent Manslaughter	0	0	0	0
 Offense total 	192	Forcible Rape	1	0	0	0
 % change from 2009 	30.6	Robbery	0	0	0	0
 # of cleared offenses 	46	Aggravated Assault	12	8	4	0
 Percent cleared 	24.0	Burglary	15	6	4	2
		Larceny	88	7	4	0
 Group "A" Crime Rate 		Motor Vehicle Theft	3	0	0	0
per 100,000 population	5645.4	Arson	0	0	0	0
		Simple Assault	9	6	2	0
 Summary based reportir 	ıg	Intimidation	4	4	1	1
crime rate per 100,000		Bribery	0	0	0	0
population is calculated		Counterfeiting/Forgery	2	1	0	0
for other state crime		Vandalism	37	3	1	0
comparisons only.	3499.0	Drug/Narcotics	3	3	1	0
		Drug Equipment	5	5	2	0
		Embezzlement	0	0	0	0
		Extortion/Blackmail	0	0	0	0
Arrest Overview		Fraud	9	2	0	0
 Arrest total 	76	Gambling	0	0	0	0
 % change from 2009 	16.9	Kidnapping	0	0	0	0
 Adult arrest total 	72	Pornography	0	0	0	0
 Juvenile arrest total 	4	Prostitution	0	0	0	0
		Forcible Sodomy	0	0	0	0
 Arrest Rate per 		Sexual Assault w/Object	1	0	0	0
100,000 population	2234.6	Forcible Fondling	0	0	0	0
		Incest	0	0	0	0
		Statutory Rape	0	0	0	0
		Stolen Property	2	0	0	0
		Weapon Law Violation	1	1	0	0
		Total Group "A"	192	46	19	3

Total Offenses - 5 year trend



Total Arrests - 5 year trend



Agency/County Information

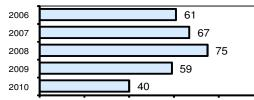
	Arrests		
Group "B" Arrests	Adult Juven		
Bad Checks	0	0	
Curfew/Vagrancy	0	0	
Disorderly Conduct	8	0	
DUI	32	0	
Drunkenness	0	0	
Family Offense-nonviolent	0	0	
Liquor Law Violation	7	1	
Peeping Tom	0	0	
Runaways	0	0	
Trespass	2	0	
All Other Offenses	4	0	
Total Group "B"	53	1	

SUN VALLEY POLICE DEPARTMENT

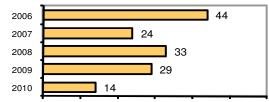
Population: 1,483

SUN VALLEY POLICE DEPARTMENT County: Blaine						
				nses	Arre	ests
		Group "A" Offenses	# Reported	# Cleared	Adult	Juvenile
		Murder	0	0	0	0
Offense Overview		Negligent Manslaughter	0	0	0	0
 Offense total 	40	Forcible Rape	0	0	0	0
 % change from 2009 	-32.2	Robbery	0	0	0	0
 # of cleared offenses 	7	Aggravated Assault	3	2	1	0
 Percent cleared 	17.5	Burglary	4	0	0	0
		Larceny	10	0	0	0
 Group "A" Crime Rate 		Motor Vehicle Theft	0	0	0	0
per 100,000 population	2697.2	Arson	0	0	0	0
		Simple Assault	8	5	1	0
 Summary based reportir 	ng	Intimidation	0	0	0	0
crime rate per 100,000		Bribery	0	0	0	0
population is calculated		Counterfeiting/Forgery	0	0	0	0
for other state crime		Vandalism	8	0	0	0
comparisons only.	1146.3	Drug/Narcotics	0	0	0	0
		Drug Equipment	0	0	0	0
		Embezzlement	0	0	0	0
		Extortion/Blackmail	0	0	0	0
Arrest Overview		Fraud	5	0	0	0
 Arrest total 	14	Gambling	0	0	0	0
 % change from 2009 	-51.7	Kidnapping	0	0	0	0
 Adult arrest total 	13	Pornography	0	0	0	0
 Juvenile arrest total 	1	Prostitution	0	0	0	0
		Forcible Sodomy	0	0	0	0
 Arrest Rate per 		Sexual Assault w/Object	0	0	0	0
100,000 population	944.0	Forcible Fondling	0	0	0	0
		Incest	0	0	0	0
		Statutory Rape	0	0	0	0
		Stolen Property	2	0	0	0
		Weapon Law Violation	0	0	0	0
		Total Group "A"	40	7	2	0

Total Offenses - 5 year trend



Total Arrests - 5 year trend



Agency/County Information

	Arrests			
Group "B" Arrests	Adult	Juvenile		
Bad Checks	0	0		
Curfew/Vagrancy	0	0		
Disorderly Conduct	0	0		
DUI	5	0		
Drunkenness	0	0		
Family Offense-nonviolent	0	0		
Liquor Law Violation	4	1		
Peeping Tom	0	0		
Runaways	0	0		
Trespass	0	0		
All Other Offenses	2	0		
Total Group "B"	11	1		

page 111

2010 Crime In Idaho

BLAINE COUNTY SHERIFF

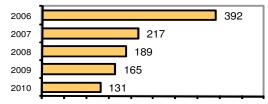
Population: 7,200 County: Blaine

					•	
			Offenses			ests
		Group "A" Offenses	# Reported	# Cleared	Adult	Juvenile
		Murder	0	0	0	0
Offense Overview		Negligent Manslaughter	0	0	0	0
 Offense total 	99	Forcible Rape	0	0	0	0
 % change from 2009 	-22.7	Robbery	0	0	0	0
 # of cleared offenses 	54	Aggravated Assault	4	4	4	1
 Percent cleared 	54.5	Burglary	11	2	1	0
		Larceny	15	2	1	0
 Group "A" Crime Rate 		Motor Vehicle Theft	1	0	0	0
per 100,000 population	1375.0	Arson	2	0	0	0
		Simple Assault	11	8	5	0
 Summary based reporting 	g	Intimidation	6	2	1	1
crime rate per 100,000		Bribery	0	0	0	0
population is calculated		Counterfeiting/Forgery	1	1	0	0
for other state crime		Vandalism	16	6	1	3
comparisons only.	458.3	Drug/Narcotics	18	18	9	2
		Drug Equipment	7	7	0	0
		Embezzlement	0	0	0	0
		Extortion/Blackmail	0	0	0	0
Arrest Overview		Fraud	4	1	0	0
 Arrest total 	131	Gambling	0	0	0	0
 % change from 2009 	-20.6	Kidnapping	0	0	0	0
 Adult arrest total 	120	Pornography	0	0	0	0
 Juvenile arrest total 	11	Prostitution	0	0	0	0
		Forcible Sodomy	0	0	0	0
 Arrest Rate per 		Sexual Assault w/Object	0	0	0	0
100,000 population	1819.4	Forcible Fondling	1	1	0	0
		Incest	0	0	0	0
		Statutory Rape	0	0	0	0
		Stolen Property	1	1	1	0
		Weapon Law Violation	1	1	0	0
		Total Group "A"	99	54	23	7

Total Offenses - 5 year trend



Total Arrests - 5 year trend

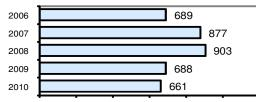


Agency/County Information

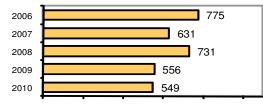
	Arrests		
Group "B" Arrests	Adult	Juvenile	
Bad Checks	0	0	
Curfew/Vagrancy	0	0	
Disorderly Conduct	0	0	
DUI	35	2	
Drunkenness	0	0	
Family Offense-nonviolent	0	0	
Liquor Law Violation	3	2	
Peeping Tom	0	0	
Runaways	0	0	
Trespass	0	0	
All Other Offenses	59	0	
Total Group "B"	97	4	

				Popu	lation:	22,585
BLAINE CO	JUNI	IY TOTAL		Coι	inty:	Blaine
			Offe	nses	Arre	ests
		Group "A" Offenses	# Reported	# Cleared	Adult	Juvenile
		Murder	0	0	0	0
Offense Overview		Negligent Manslaughter	0	0	0	0
 Offense total 	661	Forcible Rape	3	1	1	0
 % change from 2009 	-3.9	Robbery	0	0	0	0
 # of cleared offenses 	302	Aggravated Assault	57	49	28	11
 Percent cleared 	45.7	Burglary	109	41	15	25
		Larceny	166	30	11	8
 Group "A" Crime Rate 		Motor Vehicle Theft	11	2	2	0
per 100,000 population	2926.7	Arson	4	0	0	0
		Simple Assault	46	34	20	1
 Summary based reportir 	ng	Intimidation	18	11	7	2
crime rate per 100,000		Bribery	0	0	0	0
population is calculated		Counterfeiting/Forgery	9	5	2	1
for other state crime		Vandalism	101	19	6	5
comparisons only.	1549.7	Drug/Narcotics	45	45	25	10
		Drug Equipment	41	39	9	2
		Embezzlement	2	1	0	0
		Extortion/Blackmail	0	0	0	3
Arrest Overview		Fraud	24	6	2	1
 Arrest total 	549	Gambling	0	0	0	0
 % change from 2009 	-1.3	Kidnapping	0	0	0	0
 Adult arrest total 	440	Pornography	0	0	0	0
 Juvenile arrest total 	109	Prostitution	0	0	0	0
		Forcible Sodomy	0	0	0	0
 Arrest Rate per 		Sexual Assault w/Object	1	0	0	0
100,000 population	2430.8	Forcible Fondling	3	3	2	0
		Incest	0	0	0	0
		Statutory Rape	1	1	0	0
		Stolen Property	10	5	1	3
		Weapon Law Violation	10	10	0	3
		Total Group "A"	661	302	131	75

Total Offenses - 5 year trend



Total Arrests - 5 year trend



Agency/County Information

	Arrests		
Group "B" Arrests	Adult	Juvenile	
Bad Checks	4	0	
Curfew/Vagrancy	0	0	
Disorderly Conduct	11	3	
DUI	152	3	
Drunkenness	1	0	
Family Offense-nonviolent	2	0	
Liquor Law Violation	28	11	
Peeping Tom	0	0	
Runaways	0	0	
Trespass	7	0	
All Other Offenses	104	17	
Total Group "B"	309	34	

page 113