AGENCY 2010 CRIME REPORT

IDAHO CITY POLICE DEPARTMENT

N/A

0.0

Population: County:

Boise

Incomplete Reporting

()ttpnea	Overview
Oliciise	Over view

• Percent cleared

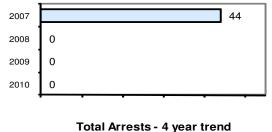
- Offense total
 % change from 2009
 # of cleared offenses
 0
- Group "A" Crime Rate per 100,000 population 0.0
- Summary based reporting crime rate per 100,000 population is calculated for other state crime comparisons only.

Arrest Overview

- Arrest total
 % change from 2009
 N/A
 Adult arrest total
 Juvenile arrest total
 0
- Arrest Rate per 100,000 population 0.0

	Offenses		Arre	ests
Group "A" Offenses	# Reported	# Cleared	Adult	Juvenile
Murder	0	0	0	0
Negligent Manslaughter	0	0	0	0
Forcible Rape	0	0	0	0
Robbery	0	0	0	0
Aggravated Assault	0	0	0	0
Burglary	0	0	0	0
Larceny	0	0	0	0
Motor Vehicle Theft	0	0	0	0
Arson	0	0	0	0
Simple Assault	0	0	0	0
Intimidation	0	0	0	0
Bribery	0	0	0	0
Counterfeiting/Forgery	0	0	0	0
Vandalism	0	0	0	0
Drug/Narcotics	0	0	0	0
Drug Equipment	0	0	0	0
Embezzlement	0	0	0	0
Extortion/Blackmail	0	0	0	0
Fraud	0	0	0	0
Gambling	0	0	0	0
Kidnapping	0	0	0	0
Pornography	0	0	0	0
Prostitution	0	0	0	0
Forcible Sodomy	0	0	0	0
Sexual Assault w/Object	0	0	0	0
Forcible Fondling	0	0	0	0
Incest	0	0	0	0
Statutory Rape	0	0	0	0
Stolen Property	0	0	0	0
Weapon Law Violation	0	0	0	0
Total Group "A"	0	0	0	0

Total Offenses - 4 year trend



_	
2007	26
2008	0
2009	0
2010	0
-	

	Arrests	
Group "B" Arrests	Adult	Juvenile
Bad Checks	0	0
Curfew/Vagrancy	0	0
Disorderly Conduct	0	0
DUI	0	0
Drunkenness	0	0
Family Offense-nonviolent	0	0
Liquor Law Violation	0	0
Peeping Tom	0	0
Runaways	0	0
Trespass	0	0
All Other Offenses	0	0
Total Group "B"	0	0

AGENCY 2010 CRIME REPORT

BOISE COUNTY SHERIFF

0.0

0.0

Population: County:

Boise

Incomplete Reporting

Offense Overview	
 Offense total 	0
% change from 2009	N/A
# of cleared offenses	0
 Percent cleared 	N/A
Group "A" Crime Rate per 100,000 population	0.0
Summary based reporting orime rate per 100 000	

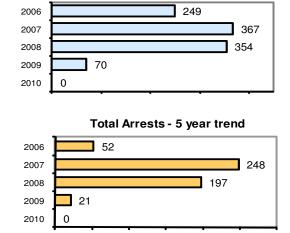
•	Summary based reporting
	crime rate per 100,000
	population is calculated
	for other state crime
	comparisons only.

Arrest Overview

, a	
 Arrest total 	0
% change from 2009	N/A
 Adult arrest total 	0
 Juvenile arrest total 	0
Arrest Rate per	
100,000 population	0.0

	Offenses		Arre	ests
Group "A" Offenses	# Reported	# Cleared	Adult	Juvenile
Murder	0	0	0	0
Negligent Manslaughter	0	0	0	0
Forcible Rape	0	0	0	0
Robbery	0	0	0	0
Aggravated Assault	0	0	0	0
Burglary	0	0	0	0
Larceny	0	0	0	0
Motor Vehicle Theft	0	0	0	0
Arson	0	0	0	0
Simple Assault	0	0	0	0
Intimidation	0	0	0	0
Bribery	0	0	0	0
Counterfeiting/Forgery	0	0	0	0
Vandalism	0	0	0	0
Drug/Narcotics	0	0	0	0
Drug Equipment	0	0	0	0
Embezzlement	0	0	0	0
Extortion/Blackmail	0	0	0	0
Fraud	0	0	0	0
Gambling	0	0	0	0
Kidnapping	0	0	0	0
Pornography	0	0	0	0
Prostitution	0	0	0	0
Forcible Sodomy	0	0	0	0
Sexual Assault w/Object	0	0	0	0
Forcible Fondling	0	0	0	0
Incest	0	0	0	0
Statutory Rape	0	0	0	0
Stolen Property	0	0	0	0
Weapon Law Violation	0	0	0	0
Total Group "A"	0	0	0	0

Total Offenses - 5 year trend



	Arrests	
Group "B" Arrests	Adult	Juvenile
Bad Checks	0	0
Curfew/Vagrancy	0	0
Disorderly Conduct	0	0
DUI	0	0
Drunkenness	0	0
Family Offense-nonviolent	0	0
Liquor Law Violation	0	0
Peeping Tom	0	0
Runaways	0	0
Trespass	0	0
All Other Offenses	0	0
Total Group "B"	0	0

Agency/County Information

page 115

AGENCY 2010 CRIME REPORT

BOISE COUNTY TOTAL

0.0

Population:

County:

Boise

Incomplete Reporting

Offense Overview	
 Offense total 	0
% change from 2009	N/A
# of cleared offenses	0
 Percent cleared 	N/A
· Craup "A" Crima Data	

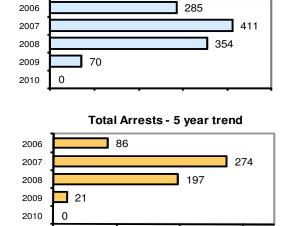
- Group "A" Crime Rate per 100,000 population 0.0
- Summary based reporting crime rate per 100,000 population is calculated for other state crime comparisons only.

Arrest Overview

 Arrest total 	0
% change from 2009	N/A
 Adult arrest total 	0
 Juvenile arrest total 	0
 Arrest Rate per 	
100,000 population	0.0

	Offenses		Arrests	
Group "A" Offenses	# Reported	# Cleared	Adult	Juvenile
Murder				
Negligent Manslaughter				
Forcible Rape				
Robbery				
Aggravated Assault				
Burglary				
Larceny				
Motor Vehicle Theft				
Arson				
Simple Assault				
Intimidation				
Bribery				
Counterfeiting/Forgery				
Vandalism				
Drug/Narcotics				
Drug Equipment				
Embezzlement				
Extortion/Blackmail				
Fraud				
Gambling				
Kidnapping				
Pornography				
Prostitution				
Forcible Sodomy				
Sexual Assault w/Object				
Forcible Fondling				
Incest				
Statutory Rape				
Stolen Property				
Weapon Law Violation				
Total Group "A"	0	0	0	0

Total Offenses - 5 year trend



	Arrests		
Group "B" Arrests	Adult	Juvenile	
Bad Checks			
Curfew/Vagrancy			
Disorderly Conduct			
DUI			
Drunkenness			
Family Offense-nonviolent			
Liquor Law Violation			
Peeping Tom			
Runaways			
Trespass			
All Other Offenses			
Total Group "B"	0	0	

Agency/County Information

page 116