## PONDERAY POLICE DEPARTMENT

Population: County:

733 Bonner

### Offense Overview

146
39.0
33
22.6

- Group "A" Crime Rate per 100,000 population 19918.1
- Summary based reporting crime rate per 100,000 population is calculated for other state crime comparisons only.

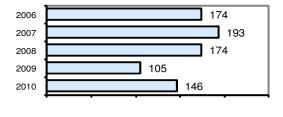
#### **Arrest Overview**

<ul> <li>Arrest total</li> </ul>	106
<ul><li>% change from 2009</li></ul>	29.3
<ul> <li>Adult arrest total</li> </ul>	102
<ul> <li>Juvenile arrest total</li> </ul>	4

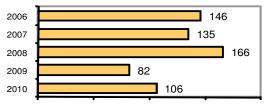
Arrest Rate per 100,000 population 14461.1

	Offenses			ests
Group "A" Offenses	# Reported	# Cleared	Adult	Juvenile
Murder	0	0	0	0
Negligent Manslaughter	0	0	0	0
Forcible Rape	0	0	0	0
Robbery	0	0	0	0
Aggravated Assault	2	2	3	0
Burglary	7	1	1	0
Larceny	76	13	11	0
Motor Vehicle Theft	2	1	0	0
Arson	0	0	0	0
Simple Assault	12	7	6	0
Intimidation	19	4	0	0
Bribery	0	0	0	0
Counterfeiting/Forgery	2	1	0	0
Vandalism	15	0	0	0
Drug/Narcotics	4	2	1	0
Drug Equipment	2	2	4	0
Embezzlement	0	0	0	0
Extortion/Blackmail	0	0	0	0
Fraud	4	0	0	0
Gambling	0	0	0	0
Kidnapping	0	0	0	0
Pornography	0	0	0	0
Prostitution	0	0	0	0
Forcible Sodomy	0	0	0	0
Sexual Assault w/Object	0	0	0	0
Forcible Fondling	0	0	0	0
Incest	0	0	0	0
Statutory Rape	1	0	0	0
Stolen Property	0	0	0	0
Weapon Law Violation	0	0	0	0
Total Group "A"	146	33	26	0

### Total Offenses - 5 year trend



### Total Arrests - 5 year trend



	Arrests		
Group "B" Arrests	Adult	Juvenile	
Bad Checks	0	0	
Curfew/Vagrancy	0	0	
Disorderly Conduct	2	0	
DUI	14	0	
Drunkenness	0	0	
Family Offense-nonviolent	3	0	
Liquor Law Violation	5	4	
Peeping Tom	0	0	
Runaways	0	0	
Trespass	0	0	
All Other Offenses	52	0	
Total Group "B"	76	4	

Agency/County Information

page 117

### PRIEST RIVER POLICE DEPARTMENT

Population: County: 1,978 Bonner

#### Offense Overview

<ul> <li>Offense total</li> </ul>	102
<ul><li>% change from 2009</li></ul>	-17.7
• # of cleared offenses	63
<ul> <li>Percent cleared</li> </ul>	61.8

- Group "A" Crime Rate per 100,000 population 5156.7
- Summary based reporting crime rate per 100,000 population is calculated for other state crime comparisons only. 1820.0

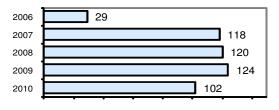
#### **Arrest Overview**

<ul> <li>Arrest total</li> </ul>	157
<ul><li>% change from 2009</li></ul>	-6.5
<ul> <li>Adult arrest total</li> </ul>	114
<ul> <li>Juvenile arrest total</li> </ul>	43

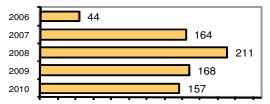
Arrest Rate per 100,000 population 7937.3

	Offenses		Arre	ests
Group "A" Offenses	# Reported	# Cleared	Adult	Juvenile
Murder	0	0	0	0
Negligent Manslaughter	0	0	0	0
Forcible Rape	2	2	2	0
Robbery	0	0	0	0
Aggravated Assault	0	0	0	0
Burglary	11	3	1	0
Larceny	22	7	3	2
Motor Vehicle Theft	1	0	0	0
Arson	0	0	0	0
Simple Assault	21	20	11	6
Intimidation	8	5	0	0
Bribery	0	0	0	0
Counterfeiting/Forgery	1	0	0	0
Vandalism	11	5	0	7
Drug/Narcotics	10	10	4	8
Drug Equipment	7	6	4	3
Embezzlement	0	0	0	0
Extortion/Blackmail	0	0	0	0
Fraud	3	1	0	0
Gambling	0	0	0	0
Kidnapping	0	0	0	0
Pornography	0	0	0	0
Prostitution	0	0	0	0
Forcible Sodomy	0	0	0	0
Sexual Assault w/Object	0	0	0	0
Forcible Fondling	3	2	2	0
Incest	0	0	0	0
Statutory Rape	0	0	0	0
Stolen Property	0	0	2	0
Weapon Law Violation	2	2	2	0
Total Group "A"	102	63	31	26

### Total Offenses - 4 year trend



### Total Arrests - 4 year trend



	Arrests		
Group "B" Arrests	Adult	Juvenile	
Bad Checks	0	0	
Curfew/Vagrancy	0	0	
Disorderly Conduct	1	0	
DUI	20	0	
Drunkenness	0	1	
Family Offense-nonviolent	0	0	
Liquor Law Violation	0	6	
Peeping Tom	0	0	
Runaways	0	1	
Trespass	0	0	
All Other Offenses	62	9	
Total Group "B"	83	17	

Agency/County Information

page 118

2010 Crime In Idaho

## SANDPOINT POLICE DEPARTMENT

Population: County: 8,503 Bonner

#### Offense Overview

<ul> <li>Offense total</li> </ul>	645
<ul><li>% change from 2009</li></ul>	3.9
<ul><li># of cleared offenses</li></ul>	316
<ul> <li>Percent cleared</li> </ul>	49.0

- Group "A" Crime Rate per 100,000 population 7585.6
- Summary based reporting crime rate per 100,000 population is calculated for other state crime comparisons only. 2869.6

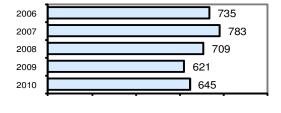
#### **Arrest Overview**

<ul> <li>Arrest total</li> </ul>	717
<ul><li>% change from 2009</li></ul>	-12.7
<ul> <li>Adult arrest total</li> </ul>	581
<ul> <li>Juvenile arrest total</li> </ul>	136

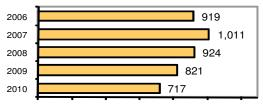
Arrest Rate per 100,000 population 8432.3

	Offenses			ests
Group "A" Offenses	# Reported	# Cleared	Adult	Juvenile
Murder	0	0	0	0
Negligent Manslaughter	0	0	0	0
Forcible Rape	3	2	0	0
Robbery	1	0	0	0
Aggravated Assault	8	6	6	0
Burglary	34	8	2	2
Larceny	187	39	20	16
Motor Vehicle Theft	9	0	0	0
Arson	2	0	0	0
Simple Assault	142	99	36	13
Intimidation	1	1	1	0
Bribery	0	0	0	0
Counterfeiting/Forgery	1	0	0	0
Vandalism	92	14	4	2
Drug/Narcotics	81	80	67	28
Drug Equipment	58	58	20	8
Embezzlement	0	0	0	0
Extortion/Blackmail	0	0	0	0
Fraud	12	1	0	0
Gambling	0	0	0	0
Kidnapping	0	0	0	0
Pornography	0	0	0	0
Prostitution	0	0	0	0
Forcible Sodomy	0	0	0	0
Sexual Assault w/Object	0	0	0	0
Forcible Fondling	6	2	2	0
Incest	0	0	0	0
Statutory Rape	1	0	0	0
Stolen Property	1	0	0	4
Weapon Law Violation	6	6	3	1
Total Group "A"	645	316	161	74

### Total Offenses - 5 year trend



### Total Arrests - 5 year trend



•			
	Arrests		
Group "B" Arrests	Adult	Juvenile	
Bad Checks	0	0	
Curfew/Vagrancy	0	1	
Disorderly Conduct	6	1	
DUI	101	2	
Drunkenness	2	0	
Family Offense-nonviolent	2	0	
Liquor Law Violation	54	19	
Peeping Tom	0	0	
Runaways	0	0	
Trespass	0	0	
All Other Offenses	255	39	
Total Group "B"	420	62	

Agency/County Information

page 119

2010 Crime In Idaho

# **BONNER COUNTY SHERIFF**

Population: 30,487 County: Bonner

#### Offense Overview

<ul> <li>Offense total</li> </ul>	1,090
<ul><li>% change from 2009</li></ul>	13.9
• # of cleared offenses	354
<ul> <li>Percent cleared</li> </ul>	32.5

- Group "A" Crime Rate per 100,000 population 3575.3
- Summary based reporting crime rate per 100,000 population is calculated for other state crime comparisons only.

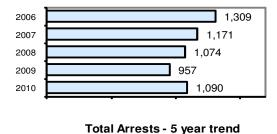
#### **Arrest Overview**

<ul> <li>Arrest total</li> </ul>	1,080
<ul><li>% change from 2009</li></ul>	0.3
<ul> <li>Adult arrest total</li> </ul>	1,001
<ul> <li>Juvenile arrest total</li> </ul>	79

Arrest Rate per 100,000 population 3542.5

	Offenses		Arrests	
Group "A" Offenses	# Reported	# Cleared	Adult	Juvenile
Murder	1	1	0	0
Negligent Manslaughter	0	0	0	0
Forcible Rape	5	0	0	0
Robbery	1	0	0	0
Aggravated Assault	30	22	8	0
Burglary	151	8	3	1
Larceny	240	30	2	12
Motor Vehicle Theft	46	5	1	0
Arson	4	0	0	0
Simple Assault	192	123	21	7
Intimidation	40	3	0	0
Bribery	0	0	0	0
Counterfeiting/Forgery	5	1	0	0
Vandalism	127	14	5	1
Drug/Narcotics	78	70	17	0
Drug Equipment	65	60	7	2
Embezzlement	0	0	0	0
Extortion/Blackmail	0	0	0	0
Fraud	45	2	0	0
Gambling	0	0	0	0
Kidnapping	0	0	0	0
Pornography	0	0	0	0
Prostitution	0	0	0	0
Forcible Sodomy	0	0	0	0
Sexual Assault w/Object	0	0	0	0
Forcible Fondling	26	5	1	0
Incest	1	0	0	0
Statutory Rape	1	0	0	0
Stolen Property	1	1	3	1
Weapon Law Violation	31	9	1	0
Total Group "A"	1,090	354	69	24

### Total Offenses - 5 year trend



	<b>*</b>
2006	1,158
2007	1,029
2008	1,138
2009	1,077
2010	1,080

	Arrests		
Group "B" Arrests	Adult	Juvenile	
Bad Checks	0	1	
Curfew/Vagrancy	1	0	
Disorderly Conduct	7	0	
DUI	129	1	
Drunkenness	9	0	
Family Offense-nonviolent	9	0	
Liquor Law Violation	43	10	
Peeping Tom	0	0	
Runaways	0	0	
Trespass	0	0	
All Other Offenses	734	43	
Total Group "B"	932	55	

Agency/County Information

page 120

## **BONNER COUNTY TOTAL**

Population: County: 41,701 Bonner

#### Offense Overview

<ul> <li>Offense total</li> </ul>	1,983
% change from 2009	9.7
• # of cleared offenses	766
<ul> <li>Percent cleared</li> </ul>	38.6

- Group "A" Crime Rate per 100,000 population 4755.3
- Summary based reporting crime rate per 100,000 population is calculated for other state crime comparisons only. 2026.3

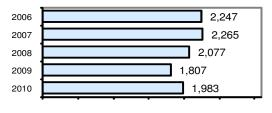
#### **Arrest Overview**

2,060
-4.1
1,798
262

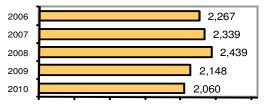
Arrest Rate per 100,000 population 4939.9

	Offenses		Arrests	
Group "A" Offenses	# Reported	# Cleared	Adult	Juvenile
Murder	1	1	0	0
Negligent Manslaughter	0	0	0	0
Forcible Rape	10	4	2	0
Robbery	2	0	0	0
Aggravated Assault	40	30	17	0
Burglary	203	20	7	3
Larceny	525	89	36	30
Motor Vehicle Theft	58	6	1	0
Arson	6	0	0	0
Simple Assault	367	249	74	26
Intimidation	68	13	1	0
Bribery	0	0	0	0
Counterfeiting/Forgery	9	2	0	0
Vandalism	245	33	9	10
Drug/Narcotics	173	162	89	36
Drug Equipment	132	126	35	13
Embezzlement	0	0	0	0
Extortion/Blackmail	0	0	0	0
Fraud	64	4	0	0
Gambling	0	0	0	0
Kidnapping	0	0	0	0
Pornography	0	0	0	0
Prostitution	0	0	0	0
Forcible Sodomy	0	0	0	0
Sexual Assault w/Object	0	0	0	0
Forcible Fondling	35	9	5	0
Incest	1	0	0	0
Statutory Rape	3	0	0	0
Stolen Property	2	1	5	5
Weapon Law Violation	39	17	6	1
Total Group "A"	1,983	766	287	124

### Total Offenses - 5 year trend



### Total Arrests - 5 year trend



	Arrests		
Group "B" Arrests	Adult	Juvenile	
Bad Checks	0	1	
Curfew/Vagrancy	1	1	
Disorderly Conduct	16	1	
DUI	264	3	
Drunkenness	11	1	
Family Offense-nonviolent	14	0	
Liquor Law Violation	102	39	
Peeping Tom	0	0	
Runaways	0	1	
Trespass	0	0	
All Other Offenses	1,103	91	
Total Group "B"	1,511	138	

Agency/County Information

page 121

2010 Crime In Idaho