AGENCY 2010 CRIME REPORT

BONNERS FERRY POLICE DEPARTMENT

Population: 2,550 County: Boundary

 Offense total 	97
% change from 2009	-26.0
# of cleared offenses	79
 Percent cleared 	81.4

- Group "A" Crime Rate per 100,000 population 3803.9
- Summary based reporting crime rate per 100,000 population is calculated for other state crime comparisons only.

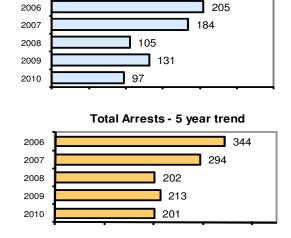
Arrest Overview

 Arrest total 	201
% change from 2009	-5.6
 Adult arrest total 	175
 Juvenile arrest total 	26

Arrest Rate per 100,000 population 7882.4

	Offenses		Arre	ests
Group "A" Offenses	# Reported	# Cleared	Adult	Juvenile
Murder	0	0	0	0
Negligent Manslaughter	0	0	0	0
Forcible Rape	1	1	0	0
Robbery	1	1	1	0
Aggravated Assault	2	2	1	1
Burglary	6	1	1	0
Larceny	14	5	4	3
Motor Vehicle Theft	1	0	0	0
Arson	0	0	0	0
Simple Assault	13	13	10	2
Intimidation	3	3	3	0
Bribery	0	0	0	0
Counterfeiting/Forgery	2	2	2	0
Vandalism	4	1	1	0
Drug/Narcotics	27	27	27	5
Drug Equipment	21	21	4	0
Embezzlement	0	0	0	0
Extortion/Blackmail	0	0	0	0
Fraud	1	1	1	0
Gambling	0	0	0	0
Kidnapping	0	0	0	0
Pornography	0	0	0	0
Prostitution	0	0	0	0
Forcible Sodomy	0	0	0	0
Sexual Assault w/Object	0	0	0	0
Forcible Fondling	0	0	0	0
Incest	0	0	0	0
Statutory Rape	0	0	0	0
Stolen Property	0	0	0	0
Weapon Law Violation	1	1	1	0
Total Group "A"	97	79	56	11

Total Offenses - 5 year trend



	Arrests		
Group "B" Arrests	Adult	Juvenile	
Bad Checks	2	0	
Curfew/Vagrancy	0	1	
Disorderly Conduct	5	0	
DUI	65	1	
Drunkenness	1	0	
Family Offense-nonviolent	0	0	
Liquor Law Violation	4	1	
Peeping Tom	0	0	
Runaways	0	0	
Trespass	1	0	
All Other Offenses	41	12	
Total Group "B"	119	15	

Agency/County Information

page 125

2010 Crime In Idaho

AGENCY 2010 CRIME REPORT

BOUNDARY COUNTY SHERIFF

100

Population: 8,467 County: Boundary

Offense Overview

• Oliense lotai	193
% change from 2009	-6.8
# of cleared offenses	94

• Percent cleared 48.7

• Group "A" Crime Rate per 100,000 population 2279.4

 Summary based reporting crime rate per 100,000 population is calculated for other state crime comparisons only.

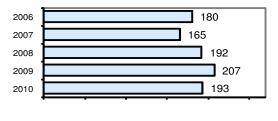
Arrest Overview

 Arrest total 	138
% change from 2009	-16.4
 Adult arrest total 	115
 Juvenile arrest total 	23

Arrest Rate per 100,000 population 1629.9

	Offenses			ests
Group "A" Offenses	# Reported	# Cleared	Adult	Juvenile
Murder	0	0	0	0
Negligent Manslaughter	0	0	0	0
Forcible Rape	0	0	0	0
Robbery	1	1	1	0
Aggravated Assault	6	5	3	0
Burglary	29	6	3	1
Larceny	52	3	0	0
Motor Vehicle Theft	6	2	0	1
Arson	0	0	0	0
Simple Assault	40	36	10	0
Intimidation	4	4	2	0
Bribery	0	0	0	0
Counterfeiting/Forgery	0	0	0	0
Vandalism	23	5	0	5
Drug/Narcotics	18	18	18	2
Drug Equipment	7	7	6	0
Embezzlement	0	0	0	0
Extortion/Blackmail	0	0	0	0
Fraud	3	3	1	0
Gambling	0	0	0	0
Kidnapping	0	0	0	0
Pornography	0	0	0	0
Prostitution	0	0	0	0
Forcible Sodomy	0	0	0	0
Sexual Assault w/Object	0	0	0	0
Forcible Fondling	2	2	0	0
Incest	0	0	0	0
Statutory Rape	1	1	0	0
Stolen Property	1	1	1	0
Weapon Law Violation	0	0	0	0
Total Group "A"	193	94	45	9

Total Offenses - 5 year trend



	Arrests	
Group "B" Arrests	Adult	Juvenile
Bad Checks	1	0
Curfew/Vagrancy	0	0
Disorderly Conduct	1	0
DUI	24	0
Drunkenness	0	0
Family Offense-nonviolent	1	0
Liquor Law Violation	1	0
Peeping Tom	0	0
Runaways	0	10
Trespass	1	0
All Other Offenses	41	4
Total Group "B"	70	14

Agency/County Information

page 126

AGENCY 2010 CRIME REPORT

BOUNDARY COUNTY TOTAL

Population: 11,017 County: Boundary

~~~	_	
Offense		rview

Offense total 290
% change from 2009 -14.2
# of cleared offenses 173
Percent cleared 59.7

• Group "A" Crime Rate per 100,000 population 2632.3

 Summary based reporting crime rate per 100,000 population is calculated for other state crime comparisons only.

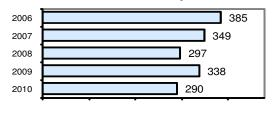
#### **Arrest Overview**

Arrest total 339
% change from 2009
Adult arrest total 290
Juvenile arrest total 49

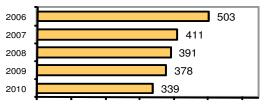
Arrest Rate per 100,000 population 3077.1

	Offenses		Arre	ests
Group "A" Offenses	# Reported	# Cleared	Adult	Juvenile
Murder	0	0	0	0
Negligent Manslaughter	0	0	0	0
Forcible Rape	1	1	0	0
Robbery	2	2	2	0
Aggravated Assault	8	7	4	1
Burglary	35	7	4	1
Larceny	66	8	4	3
Motor Vehicle Theft	7	2	0	1
Arson	0	0	0	0
Simple Assault	53	49	20	2
Intimidation	7	7	5	0
Bribery	0	0	0	0
Counterfeiting/Forgery	2	2	2	0
Vandalism	27	6	1	5
Drug/Narcotics	45	45	45	7
Drug Equipment	28	28	10	0
Embezzlement	0	0	0	0
Extortion/Blackmail	0	0	0	0
Fraud	4	4	2	0
Gambling	0	0	0	0
Kidnapping	0	0	0	0
Pornography	0	0	0	0
Prostitution	0	0	0	0
Forcible Sodomy	0	0	0	0
Sexual Assault w/Object	0	0	0	0
Forcible Fondling	2	2	0	0
Incest	0	0	0	0
Statutory Rape	1	1	0	0
Stolen Property	1	1	1	0
Weapon Law Violation	1	1	1	0
Total Group "A"	290	173	101	20

## Total Offenses - 5 year trend



#### Total Arrests - 5 year trend



	Arrests		
Group "B" Arrests	Adult	Juvenile	
Bad Checks	3	0	
Curfew/Vagrancy	0	1	
Disorderly Conduct	6	0	
DUI	89	1	
Drunkenness	1	0	
Family Offense-nonviolent	1	0	
Liquor Law Violation	5	1	
Peeping Tom	0	0	
Runaways	0	10	
Trespass	2	0	
All Other Offenses	82	16	
Total Group "B"	189	29	

Agency/County Information

page 127

2010 Crime In Idaho