CALDWELL POLICE DEPARTMENT

Population: County: 45,089 Canyon

CALDWELL I OLICE DEI ART.

Offense Overview	
 Offense total 	3,362
% change from 2009	5.9
# of cleared offenses	1,899
 Percent cleared 	56.5

- Group "A" Crime Rate per 100,000 population 7456.4
- Summary based reporting crime rate per 100,000 population is calculated for other state crime comparisons only. 2969.7

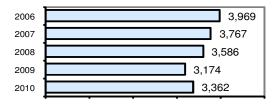
Arrest Overview

 Arrest total 	2,671
% change from 2009	15.4
 Adult arrest total 	2,112
 Juvenile arrest total 	559

Arrest Rate per 100,000 population 5923.8

	Offe	nses	Arre	ests
Group "A" Offenses	# Reported	# Cleared	Adult	Juvenile
Murder	0	0	0	0
Negligent Manslaughter	0	0	0	0
Forcible Rape	16	13	3	0
Robbery	14	5	3	0
Aggravated Assault	123	104	37	5
Burglary	275	38	9	3
Larceny	847	277	182	78
Motor Vehicle Theft	57	10	2	2
Arson	7	1	0	0
Simple Assault	491	441	208	37
Intimidation	11	9	0	0
Bribery	0	0	0	0
Counterfeiting/Forgery	43	24	13	0
Vandalism	495	119	34	18
Drug/Narcotics	337	331	264	68
Drug Equipment	361	358	118	15
Embezzlement	5	4	0	0
Extortion/Blackmail	0	0	0	0
Fraud	111	23	6	1
Gambling	0	0	0	0
Kidnapping	3	1	0	0
Pornography	6	3	0	0
Prostitution	1	0	0	0
Forcible Sodomy	0	0	0	0
Sexual Assault w/Object	2	1	0	0
Forcible Fondling	36	31	2	6
Incest	2	2	0	0
Statutory Rape	4	4	1	0
Stolen Property	20	10	2	1
Weapon Law Violation	95	90	55	19
Total Group "A"	3,362	1,899	939	253

Total Offenses - 5 year trend





	Arrests		
Group "B" Arrests	Adult	Juvenile	
Bad Checks	1	0	
Curfew/Vagrancy	1	45	
Disorderly Conduct	219	17	
DUI	173	1	
Drunkenness	0	1	
Family Offense-nonviolent	93	4	
Liquor Law Violation	178	61	
Peeping Tom	0	0	
Runaways	0	40	
Trespass	9	0	
All Other Offenses	499	137	
Total Group "B"	1,173	306	

Agency/County Information

page 130

NAMPA POLICE DEPARTMENT

Population: 84,179 County: Canyon

Offense Overview

 Offense total 	5,617
% change from 2009	6.0
# of cleared offenses	2,414
 Percent cleared 	43.0

- Group "A" Crime Rate per 100,000 population 6672.7
- Summary based reporting crime rate per 100,000 population is calculated for other state crime comparisons only.
 3132.6

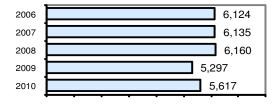
Arrest Overview

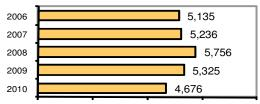
 Arrest total 	4,676
% change from 2009	-12.2
 Adult arrest total 	3,542
 Juvenile arrest total 	1,134

Arrest Rate per 100,000 population 5554.8

	Offenses		Arre	ests
Group "A" Offenses	# Reported	# Cleared	Adult	Juvenile
Murder	2	2	2	0
Negligent Manslaughter	1	0	0	0
Forcible Rape	51	33	0	0
Robbery	17	4	3	0
Aggravated Assault	205	160	56	8
Burglary	454	91	49	33
Larceny	1,755	493	347	215
Motor Vehicle Theft	130	31	7	12
Arson	23	4	0	7
Simple Assault	842	648	335	105
Intimidation	12	9	0	2
Bribery	0	0	0	0
Counterfeiting/Forgery	51	10	10	0
Vandalism	740	150	51	49
Drug/Narcotics	340	287	235	67
Drug Equipment	301	279	96	24
Embezzlement	12	4	0	0
Extortion/Blackmail	2	1	0	0
Fraud	395	34	3	1
Gambling	0	0	0	0
Kidnapping	17	14	1	0
Pornography	9	4	0	0
Prostitution	0	0	0	0
Forcible Sodomy	5	1	0	0
Sexual Assault w/Object	5	2	0	0
Forcible Fondling	115	66	11	5
Incest	1	1	0	0
Statutory Rape	3	2	0	0
Stolen Property	25	7	2	2
Weapon Law Violation	104	77	48	26
Total Group "A"	5,617	2,414	1,256	556

Total Offenses - 5 year trend





	Arrests		
Group "B" Arrests	Adult Juvenil		
Bad Checks	3	0	
Curfew/Vagrancy	0	87	
Disorderly Conduct	228	83	
DUI	587	7	
Drunkenness	26	0	
Family Offense-nonviolent	145	3	
Liquor Law Violation	203	80	
Peeping Tom	0	0	
Runaways	0	151	
Trespass	21	10	
All Other Offenses	1,073	157	
Total Group "B"	2,286	578	

PARMA POLICE DEPARTMENT

Population: 1,884 County: Canyon

Offense	Overview
- Offens	o total

Offense total	82
% change from 2009	-27.4
• # of cleared offenses	55
 Percent cleared 	67.1

- Group "A" Crime Rate per 100,000 population 4352.4
- Summary based reporting crime rate per 100,000 population is calculated for other state crime comparisons only.

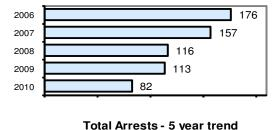
Arrest Overview

 Arrest total 	99
% change from 2009	-2.0
Adult arrest total	90
 Juvenile arrest total 	9

Arrest Rate per 100,000 population 5254.8

	Offe	nses		ests
Group "A" Offenses	# Reported	# Cleared	Adult	Juvenile
Murder	0	0	0	0
Negligent Manslaughter	0	0	0	0
Forcible Rape	1	0	0	0
Robbery	1	1	1	0
Aggravated Assault	2	2	2	0
Burglary	7	1	1	0
Larceny	14	4	2	2
Motor Vehicle Theft	1	0	0	0
Arson	0	0	0	0
Simple Assault	6	6	4	2
Intimidation	0	0	0	0
Bribery	0	0	0	0
Counterfeiting/Forgery	0	0	0	0
Vandalism	9	2	0	2
Drug/Narcotics	16	16	17	1
Drug Equipment	19	19	9	0
Embezzlement	0	0	0	0
Extortion/Blackmail	0	0	0	0
Fraud	2	2	2	0
Gambling	0	0	0	0
Kidnapping	0	0	0	0
Pornography	0	0	0	0
Prostitution	0	0	0	0
Forcible Sodomy	0	0	0	0
Sexual Assault w/Object	0	0	0	0
Forcible Fondling	4	2	0	0
Incest	0	0	0	0
Statutory Rape	0	0	0	0
Stolen Property	0	0	0	0
Weapon Law Violation	0	0	0	0
Total Group "A"	82	55	38	7

Total Offenses - 5 year trend



	Total / El Total
2006	82
2007	126
2008	135
2009	101
2010	99

	Arrests	
Group "B" Arrests	Adult	Juvenile
Bad Checks	0	0
Curfew/Vagrancy	0	0
Disorderly Conduct	7	0
DUI	32	0
Drunkenness	0	0
Family Offense-nonviolent	1	0
Liquor Law Violation	10	1
Peeping Tom	2	0
Runaways	0	1
Trespass	0	0
All Other Offenses	0	0
Total Group "B"	52	2

WILDER POLICE DEPARTMENT

Population: County: 1,482 Canyon

Offense Overview

71
-24.5
42
59.2

- Group "A" Crime Rate per 100,000 population 4790.8
- Summary based reporting crime rate per 100,000 population is calculated for other state crime comparisons only.

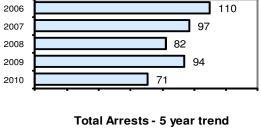
Arrest Overview

 Arrest total 	89
• % change from 2009	-29.9
 Adult arrest total 	71
 Juvenile arrest total 	18

Arrest Rate per 100,000 population 6005.4

	Offenses			
Group "A" Offenses	# Reported	# Cleared	Adult	Juvenile
Murder	0	0	0	0
Negligent Manslaughter	0	0	0	0
Forcible Rape	0	0	0	0
Robbery	0	0	0	0
Aggravated Assault	2	2	0	0
Burglary	5	0	0	0
Larceny	17	1	1	0
Motor Vehicle Theft	0	0	0	0
Arson	0	0	0	0
Simple Assault	10	9	5	3
Intimidation	1	1	0	0
Bribery	0	0	0	0
Counterfeiting/Forgery	1	0	0	0
Vandalism	5	3	1	3
Drug/Narcotics	12	10	10	0
Drug Equipment	13	13	6	0
Embezzlement	0	0	0	0
Extortion/Blackmail	0	0	0	0
Fraud	3	1	0	0
Gambling	0	0	0	0
Kidnapping	1	1	0	0
Pornography	0	0	0	0
Prostitution	0	0	0	0
Forcible Sodomy	0	0	0	0
Sexual Assault w/Object	0	0	0	0
Forcible Fondling	0	0	0	0
Incest	0	0	0	0
Statutory Rape	0	0	0	0
Stolen Property	0	0	0	0
Weapon Law Violation	1	1	0	1
Total Group "A"	71	42	23	7

Total Offenses - 5 year trend



	•
2006	75
2007	99
2008	111
2009	127
2010	89

	Arrests	
Group "B" Arrests	Adult	Juvenile
Bad Checks	0	0
Curfew/Vagrancy	0	5
Disorderly Conduct	5	0
DUI	24	0
Drunkenness	0	0
Family Offense-nonviolent	5	0
Liquor Law Violation	4	1
Peeping Tom	0	0
Runaways	0	1
Trespass	1	0
All Other Offenses	9	4
Total Group "B"	48	11

Agency/County Information

page 133

CANYON COUNTY SHERIFF

Population: 59,631 County: Canyon

Offense Overview

 Offense total 	1,442
% change from 2009	4.7
• # of cleared offenses	529
 Percent cleared 	36.7

- Group "A" Crime Rate per 100,000 population 2418.2
- Summary based reporting crime rate per 100,000 population is calculated for other state crime comparisons only.

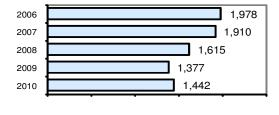
Arrest Overview

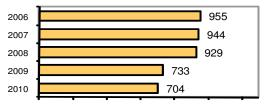
 Arrest total 	704
% change from 2009	-4.0
 Adult arrest total 	601
 Juvenile arrest total 	103

Arrest Rate per 100,000 population 1180.6

	Offenses		Arrests	
Group "A" Offenses	# Reported	# Cleared	Adult	Juvenile
Murder	1	1	1	0
Negligent Manslaughter	0	0	0	0
Forcible Rape	9	1	0	0
Robbery	1	0	1	0
Aggravated Assault	50	37	16	5
Burglary	216	24	4	4
Larceny	340	48	33	4
Motor Vehicle Theft	40	9	0	0
Arson	2	0	0	0
Simple Assault	243	181	73	14
Intimidation	7	2	1	0
Bribery	0	0	0	0
Counterfeiting/Forgery	15	4	0	0
Vandalism	202	32	6	1
Drug/Narcotics	97	75	77	9
Drug Equipment	90	71	21	4
Embezzlement	0	0	0	0
Extortion/Blackmail	0	0	0	0
Fraud	68	6	0	0
Gambling	0	0	0	0
Kidnapping	2	1	1	0
Pornography	2	0	0	0
Prostitution	0	0	0	0
Forcible Sodomy	3	0	0	0
Sexual Assault w/Object	3	3	0	0
Forcible Fondling	42	26	4	6
Incest	0	0	0	0
Statutory Rape	4	4	0	0
Stolen Property	1	0	2	0
Weapon Law Violation	4	4	3	0
Total Group "A"	1,442	529	243	47

Total Offenses - 5 year trend





	Arrests	
Group "B" Arrests	Adult	Juvenile
Bad Checks	0	0
Curfew/Vagrancy	0	4
Disorderly Conduct	25	1
DUI	155	0
Drunkenness	1	0
Family Offense-nonviolent	17	0
Liquor Law Violation	19	17
Peeping Tom	0	0
Runaways	0	8
Trespass	4	2
All Other Offenses	137	24
Total Group "B"	358	56

Agency/County Information

page 134

CANYON COUNTY TOTAL

Population: 192,265 County: Canyon

Offense Overview

 Offense total 	10,574
• % change from 2009	5.2
• # of cleared offenses	4,939
 Percent cleared 	46.7

- Group "A" Crime Rate per 100,000 population 5499.7
- Summary based reporting crime rate per 100,000 population is calculated for other state crime comparisons only. 2436.7

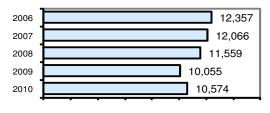
Arrest Overview

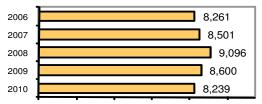
 Arrest total 	8,239
% change from 2009	-4.2
 Adult arrest total 	6,416
 Juvenile arrest total 	1,823

Arrest Rate per 100,000 population 4285.2

	Offenses		Arrests	
Group "A" Offenses	# Reported	# Cleared	Adult	Juvenile
Murder	3	3	3	0
Negligent Manslaughter	1	0	0	0
Forcible Rape	77	47	3	0
Robbery	33	10	8	0
Aggravated Assault	382	305	111	18
Burglary	957	154	63	40
Larceny	2,973	823	565	299
Motor Vehicle Theft	228	50	9	14
Arson	32	5	0	7
Simple Assault	1,592	1,285	625	161
Intimidation	31	21	1	2
Bribery	0	0	0	0
Counterfeiting/Forgery	110	38	23	0
Vandalism	1,451	306	92	73
Drug/Narcotics	802	719	603	145
Drug Equipment	784	740	250	43
Embezzlement	17	8	0	0
Extortion/Blackmail	2	1	0	0
Fraud	579	66	11	2
Gambling	0	0	0	0
Kidnapping	23	17	2	0
Pornography	17	7	0	0
Prostitution	1	0	0	0
Forcible Sodomy	8	1	0	0
Sexual Assault w/Object	10	6	0	0
Forcible Fondling	197	125	17	17
Incest	3	3	0	0
Statutory Rape	11	10	1	0
Stolen Property	46	17	6	3
Weapon Law Violation	204	172	106	46
Total Group "A"	10,574	4,939	2,499	870

Total Offenses - 5 year trend





	Arrests		
Group "B" Arrests	Adult	Juvenile	
Bad Checks	4	0	
Curfew/Vagrancy	1	141	
Disorderly Conduct	484	101	
DUI	971	8	
Drunkenness	27	1	
Family Offense-nonviolent	261	7	
Liquor Law Violation	414	160	
Peeping Tom	2	0	
Runaways	0	201	
Trespass	35	12	
All Other Offenses	1,718	322	
Total Group "B"	3,917	953	

page 135