AGENCY 2010 CRIME REPORT

SODA SPRINGS POLICE DEPARTMEN

Population: County:

3,062 Caribou

Offense Overview	
 Offense total 	108
% change from 2009	16.1
• # of cleared offenses	84
Percent cleared	77.8
Group "A" Crime Rate per 100,000 population	3527.1
Summary based reporting	g

crime rate per 100,000 population is calculated for other state crime comparisons only. 783.8

Arrest Overview

2006

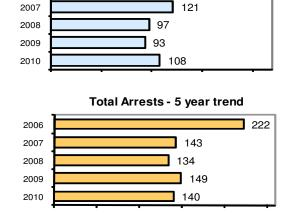
 Arrest total 	140
% change from 2009	-6.0
 Adult arrest total 	116
 Juvenile arrest total 	24

 Arrest Rate per 100,000 population 4572.2

	Offe	nses	Arre	ests
Group "A" Offenses	# Reported	# Cleared	Adult	Juvenile
Murder	0	0	0	0
Negligent Manslaughter	0	0	0	0
Forcible Rape	0	0	0	0
Robbery	0	0	0	0
Aggravated Assault	1	0	0	0
Burglary	3	2	2	0
Larceny	20	7	5	7
Motor Vehicle Theft	0	0	0	0
Arson	0	0	0	0
Simple Assault	13	12	7	3
Intimidation	0	0	0	0
Bribery	0	0	0	0
Counterfeiting/Forgery	0	0	0	0
Vandalism	6	1	1	0
Drug/Narcotics	36	35	42	3
Drug Equipment	27	26	9	1
Embezzlement	0	0	0	0
Extortion/Blackmail	0	0	0	0
Fraud	1	0	0	0
Gambling	0	0	0	0
Kidnapping	0	0	0	0
Pornography	0	0	0	0
Prostitution	0	0	0	0
Forcible Sodomy	0	0	0	0
Sexual Assault w/Object	0	0	0	0
Forcible Fondling	0	0	1	0
Incest	0	0	0	0
Statutory Rape	0	0	0	0
Stolen Property	0	0	0	0
Weapon Law Violation	1	1	1	0
Total Group "A"	108	84	68	14

Total Offenses - 5 year trend

164



	Ar	rests
Group "B" Arrests	Adult	Juvenile
Bad Checks	0	0
Curfew/Vagrancy	0	0
Disorderly Conduct	6	0
DUI	12	1
Drunkenness	0	0
Family Offense-nonviolent	0	0
Liquor Law Violation	8	5
Peeping Tom	0	0
Runaways	0	4
Trespass	4	0
All Other Offenses	18	0
Total Group "B"	48	10

Agency/County Information

page 136

AGENCY 2010 CRIME REPORT

CARIBOU COUNTY SHERIFF

3,787 Population: County: Caribou

Offense Overview

 Offense total 	58
% change from 2009	-15.9
# of cleared offenses	23
 Percent cleared 	39.7

- Group "A" Crime Rate per 100,000 population 1531.6
- Summary based reporting crime rate per 100,000 population is calculated for other state crime comparisons only. 396.1

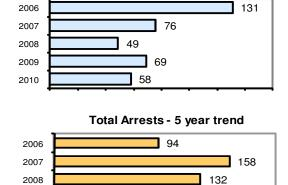
Arrest Overview

 Arrest total 	51
% change from 2009	-53.2
 Adult arrest total 	38
 Juvenile arrest total 	13

• Arrest Rate per 100,000 population 1346.7

		enses	Arre	ests
Group "A" Offenses	# Reported	# Cleared	Adult	Juvenile
Murder	0	0	0	0
Negligent Manslaughter	0	0	0	0
Forcible Rape	1	0	0	0
Robbery	0	0	0	0
Aggravated Assault	1	0	0	0
Burglary	8	0	0	0
Larceny	5	1	1	0
Motor Vehicle Theft	0	0	0	0
Arson	0	0	0	0
Simple Assault	0	0	0	0
Intimidation	1	0	0	0
Bribery	0	0	0	0
Counterfeiting/Forgery	0	0	0	0
Vandalism	15	0	0	0
Drug/Narcotics	12	11	15	1
Drug Equipment	11	10	1	0
Embezzlement	0	0	0	0
Extortion/Blackmail	0	0	0	0
Fraud	1	0	0	0
Gambling	0	0	0	0
Kidnapping	0	0	0	0
Pornography	0	0	0	0
Prostitution	0	0	0	0
Forcible Sodomy	0	0	0	0
Sexual Assault w/Object	0	0	0	0
Forcible Fondling	2	0	0	0
Incest	0	0	0	0
Statutory Rape	0	0	0	0
Stolen Property	0	0	0	0
Weapon Law Violation	1	1	0	2
Total Group "A"	58	23	17	3

Total Offenses - 5 year trend



109

_
F
F L
F
F
lτ
1
Ť
_ '

	Ar	rests
Group "B" Arrests	Adult	Juvenile
Bad Checks	0	0
Curfew/Vagrancy	0	0
Disorderly Conduct	0	0
DUI	10	0
Drunkenness	0	0
Family Offense-nonviolent	0	0
Liquor Law Violation	6	9
Peeping Tom	0	0
Runaways	0	1
Trespass	0	0
All Other Offenses	5	0
Total Group "B"	21	10

Agency/County Information

51

2009

2010

page 137

AGENCY 2010 CRIME REPORT

CARIBOU COUNTY TOTAL

Population: 6,849 County: Caribou

Offense	Overview
 Offens 	e total

Offense total	166
• % change from 2009	2.5
# of cleared offenses	107
 Percent cleared 	64.5

- Group "A" Crime Rate per 100,000 population 2423.7
- Summary based reporting crime rate per 100,000 population is calculated for other state crime comparisons only.

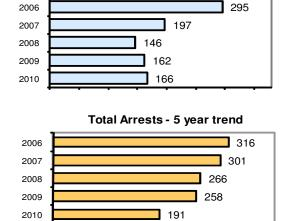
Arrest Overview

 Arrest total 	191
• % change from 2009	-26.0
 Adult arrest total 	154
 Juvenile arrest total 	37

Arrest Rate per 100,000 population 2788.7

	Offenses		Arrests	
Group "A" Offenses	# Reported	# Cleared	Adult	Juvenile
Murder	0	0	0	0
Negligent Manslaughter	0	0	0	0
Forcible Rape	1	0	0	0
Robbery	0	0	0	0
Aggravated Assault	2	0	0	0
Burglary	11	2	2	0
Larceny	25	8	6	7
Motor Vehicle Theft	0	0	0	0
Arson	0	0	0	0
Simple Assault	13	12	7	3
Intimidation	1	0	0	0
Bribery	0	0	0	0
Counterfeiting/Forgery	0	0	0	0
Vandalism	21	1	1	0
Drug/Narcotics	48	46	57	4
Drug Equipment	38	36	10	1
Embezzlement	0	0	0	0
Extortion/Blackmail	0	0	0	0
Fraud	2	0	0	0
Gambling	0	0	0	0
Kidnapping	0	0	0	0
Pornography	0	0	0	0
Prostitution	0	0	0	0
Forcible Sodomy	0	0	0	0
Sexual Assault w/Object	0	0	0	0
Forcible Fondling	2	0	1	0
Incest	0	0	0	0
Statutory Rape	0	0	0	0
Stolen Property	0	0	0	0
Weapon Law Violation	2	2	1	2
Total Group "A"	166	107	85	17

Total Offenses - 5 year trend



	Arrests		
Group "B" Arrests	Adult	Juvenile	
Bad Checks	0	0	
Curfew/Vagrancy	0	0	
Disorderly Conduct	6	0	
DUI	22	1	
Drunkenness	0	0	
Family Offense-nonviolent	0	0	
Liquor Law Violation	14	14	
Peeping Tom	0	0	
Runaways	0	5	
Trespass	4	0	
All Other Offenses	23	0	
Total Group "B"	69	20	