CRIMES AGAINST PERSONS

Statewide Profile

Data counts represent the number of victims within a reported incident.

Offenses Reported 18,245 Change from 2009 -5.5% Rate per 100,000* 1173.9 Total Arrests 7,579

Crimes Against Persons in 2010 Gender Comparison

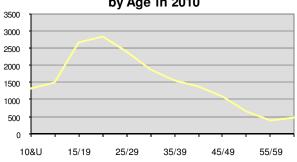


24.6% of victims of crimes against persons were under 18 years of age.

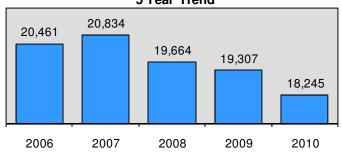
Most frequent month of crime occurrence was July; least frequent was November.

Crimes Against Persons by	Category
(
<u>Offenses</u>	<u>Distribution</u>
Murder	0.1
Negligent Manslaughter	.01
Forcible Rape	2.8
Forcible Sodomy	0.4
Sexual Assault w/Object	0.3
Forcible Fondling	5.2
Aggravated Assault	13.8
Simple Assault	68.3
Intimidation	6.9
Kidnapping	1.1
Incest	.09
\Statutory Rape	1.1 /

Victims of Crimes Against Persons by Age in 2010



Total Crimes Against Persons 5 Year Trend



2010 CRIMES AGAINST PERSONS

Victims by Age and Gender

		Neg. Man-	Forc.	Forcible	Sex. Asslt.	Forc.		Agg.	Simple	Intimi-		Stat.	
Age	Murder	Slaughter	Rape	Sodomy	w/Object	Fondle	Kidnap	Assault		dation	Incest		Total
10 & Under													
Male	1	0	1	17	2	131	8	73	380	24	2	0	639
Female	0	0	13	3	14	309	25	49	258	12	0	0	683
11/12													
Male	o	0	0	3	0	21	3	37	273	8	0	0	345
Female	0	0	9	2	0	62	1	22	133	7	1	7	244
13/14				_	J				.00			-	
Male	o	0	2	1	0	17	3	44	280	9	2	2	360
Female		0	61	4	6	132	7	21	245	16	1	54	547
15		U	01	4	0	102	,	21	243	10	'	34	347
Male	0	0	0	3	1	8	0	23	164	11		3	215
Female		0	32	2	3	81	3	8	141	21	2 2	44	337
	U	U	32		3	81	3	8	141	21		44	337
16									400				
Male .	0	0	1	4	0	10	4	53	182	10	0	2	266
Female	0	0	41	4	0	53	2	20	152	14	2	45	333
17													
Male	0	0	1	1	1	6	1	27	148	6	0	4	195
Female	0	0	51	1	2	26	2	18	152	15	1	31	299
18/19													
Male	0	0	1	0	0	10	4	86	282	22	0	0	405
Female	0	0	49	2	6	16	12	73	424	39	1	0	622
20/24													
Male	2	0	0	7	0	4	3	230	810	52	0	0	1,108
Female	2	0	75	3	8	18	26	199	1,274	120	1	0	1,726
25/29	_								.,			-	1,120
Male	2	0	0	2	0	1	5	203	771	55	0	0	1,039
Female		0	51	3	7	5	27	212	948	104	0	0	1,357
30/34		0	- 31	3	,	J		212	340	104	-	- 0	1,007
Male	0	0	0	0	0	1	4	146	570	32	1	0	754
Female	2	0	42	2	2	6	15	153	807	105	6	0	
		U	42	2	2	6	15	153	807	105	0	U	1,134
35/39						_		101	404	40	_		000
Male	0	0	0	0	0	2	4	124	484	49	0	0	663
Female	1	0	22	2	2	5	7	124	641	86	0	0	890
40/44													
Male	2	0	0	1	0	0	3	109	444	42	0	0	601
Female	0	0	20	3	0	4	9	90	573	84	0	0	783
45/49													
Male	2	0	0	1	0	1	2	92	370	47	0	0	515
Female	0	0	14	3	1	1	10	65	402	63	0	0	559
50/54													
Male	0	0	0	1	0	2	0	46	223	28	0	0	300
Female	0	0	2	0	0	5	1	38	248	41	0	0	335
55/59		J			J								
Male	0	0	0	0	0	0	1	31	146	27	0	0	205
Female		0	8	2	0	2	2	15	131	28	0	0	188
60/Over	U	U	- 3		0			13	101			0	100
Male	o	0	0	1	0	0	0	32	170	30	0	0	233
		0	6									I .	
Female	4	0	ь	2	1	5	2	24	150	35	0	0	229
Unk Age													
Male .	1	1	0	0	0	4		8	21	0	0	0	35
Female	2	1	0	0	0	2	1	4	16	1	0	0	27
Total													
Male	10	1	6	42	4	218		1,364	5,718	452	7	11	7,878
Female	11	1	496	38	52	732	152	1,135	6,695	791	9	181	10,293

Note: chart does not reflect 74 victim counts due to "gender unknown".

Victim Injury by Type

Up to five different types of injuries can be entered for each victim.

			Severe	Other			
Offense	Broken Bones	Internal	Lacerations	Major	Loss of Teeth	Unconscious	Minor
Forcible Rape	2	19	1	5	0	4	108
Forcible Sodomy	0	2	1	3	0	0	17
Sexual Assault w/Object	0	3	0	1	0	0	13
Forcible Fondling	1	17	0	4	0	0	66
Aggravated Assault	158	197	250	334	32	99	531
Kidnapping/Abduction	0	4	1	8	0	0	47
Total	161	242	253	355	32	103	782

Type of Weapon Used in Commission of Crime

Up to three different types of injuries can be entered for each offense.

	Hand	Rifle/	Other	Firearm		Blunt			Fire/			
Offense	Gun	Shotgun	Firearm	(unk type)	Knife	Object	Vehicle	Personal	Explosive	Drug	Asphyx.	Other
Murder	12	0	0	0	4	0	1	3	0	0	0	0
Neg. Manslaughter	0	0	0	0	0	0	0	2	0	0	0	0
Forcible Rape	1	0	0	1	4	0	0	463	0	1	1	6
Forcible Sodomy	0	0	0	0	0	0	0	76	0	0	0	1
Sexual Assault w/Obj	0	0	0	1	2	0	0	44	0	0	0	5
Forcible Fondling	0	0	0	0	0	0	0	674	0	0	0	13
Aggravated Assault	152	52	29	56	385	260	143	774	10	14	121	188
Kidnapping/Abduction	7	1	0	3	8	1	4	94	0	0	0	6
Total	172	53	29	61	403	261	148	2,130	10	15	122	219

Idaho Victims by Race/Ethnicity

			American					
			Indian/				Non	
Offense	White	Black	Alaskan Native	Asian	Unk	Hispanic	Hispanic	Unk
Murder	20	0	1	0	0	1	20	0
Negligent Manslaughter	2	0	0	0	0	0	2	0
Forcible Rape	451	6	5	3	37	33	421	48
Forcible Sodomy	75	0	0	0	5	3	70	7
Sexual Assault w/Object	48	1	2	3	2	0	52	4
Forcible Fondling	850	12	5	1	89	99	747	111
Aggravated Assault	2,272	46	32	14	146	285	2,035	190
Simple Assault	11,237	171	221	56	771	1,091	10,415	950
Intimidation	1,134	10	7	6	99	78	1,039	139
Kidnapping/Abduction	183	2	2	1	9	22	161	14
Incest	16	0	0	0	0	5	11	0
Statutory Rape	168	7	4	1	12	25	152	15
Total	16,456	255	279	85	1,170	1,642	15,125	1,478

Relationship of Victim to Offender (s) by Offense

Count represents the victim's relationship to single or multiple offenders within each incident.

Relationship	Murder	Neg. Man- Slaughter	Forc. Rape	Forcible Sodomy	Sex. Asslt. w/Object	Forc. Fondle	Kidnap	Agg. Asslt.	Simple Asslt.	Intimi- dation	Incest	Stat. Rape
Spouse	5	0	11	0	1	1	21	298	1,886	83	0	0
Common-law Spouse	1	0	4	1	0	0	4	58	285	3	0	2
Parent	1	0	0	0	0	1	3	80	605	23	0	0
Sibling	0	0	10	3	3	80	0	92	411	20	8	0
Child	2	1	9	3	7	159	21	122	708	20	3	0
Grandparent	0	0	0	0	0	0	0	2	23	1	0	0
Grandchild	0	0	0	1	0	31	7	4	18	0	0	0
In-Law	0	0	2	0	0	6	1	17	93	15	0	0
Stepparent	0	0	1	0	0	6	0	13	105	5	0	0
Stepchild	1	1	7	3	0	49	0	15	139	8	0	1
Stepsibling	0	0	3	2	1	30	1	1	16	1	0	0
Other Family	0	0	6	14	3	103	8	42	217	16	1	1
Acquaintance	4	0	200	21	24	277	44	612	3,183	438	0	54
Friend	0	0	60	6	6	63	3	98	415	41	0	15
Neighbor	0	0	4	0	1	20	7	89	206	50	0	3
Babysittee	1	0	1	1	0	13	0	7	17	0	0	1
Boy/Girlfriend	2	0	64	6	2	53	41	393	2,020	142	0	84
Child of Boy/Girlfriend	1	0	2	2	1	25	0	18	59	2	0	2
Homosexual Relation	0	0	0	1	0	1	1	5	39	4	0	0
Ex-Spouse	0	0	12	2	0	1	29	34	252	93	0	0
Employee	0	0	0	1	0	3	2	4	26	4	0	1
Employer	0	0	0	0	0	0	0	1	13	7	0	0
Otherw ise Know n	2	0	19	6	7	60	17	277	1,251	164	0	6
Unknow n	1	0	73	11	11	69	18	378	734	133	0	20
Stranger	1	0	32	4	1	18	17	477	1,241	128	0	2
Victim is Offender	0	0	0	0	0	0	0	153	1,938	28	4	0

Relational Category

3.8%

Intimate Partner Violence down 2009 2010 6,183 5,950

Data counts indicate those relationships in which two individuals now have or have had an intimate relationship with one another.

Intimate Pa	rtner Violence	
Victim Type	Reported	Distribution
Spouse	2,307	38.8
Boy/Girlfriend	2,809	47.2
Common-law Spouse	358	6.0
Ex-Spouse	425	7.1
Homosexual Relation	51	0.9

Violence Against Children down 10.0% 2009 2010 1,659 1,493

Data counts indicate those relationships in which the offender is identified as having a parental, guardian, or caretaker role with the victim.

Violence Ag	gainst Children	
Victim Type	Reported	<u>Distribution</u>
Child	1,055	70.7
Stepchild	224	15.0
Child of Boy/Girlfriend	112	7.5
Grandchild	61	4.1
Babysittee	41	2.7

Family Violence up 2009 <u>2010</u> 7.4% 1,951 2,096

Data counts indicate those relationships in which the victim and the offender are related by blood or marriage. Excluded are those relationships listed in another category.

Depended Division	\
Victim Type Reported Distribution Parent 713 34.0 Sibling 627 29.9 Other Family 411 19.6 In-Law 134 6.4 Stepparent 130 6.2 Stepsibling 55 2.6 Grandparent 26 1.2	

Other Relational Violence down 2009 2010 3.0% 6.195 6,009

Data counts indicate those relationships that are not classified under the other categories listed above.

Other Rela	tional Violenc	e
Victim Type Acquaintance Friend Neighbor Employee/Employer	Reported 4,860 707 380 62	Distribution 80.9 11.8 6.3 1.0
		/

Murder

Definition - The willful killing of one human being by another -

Murder	
Offenses Reported	23
Change from 2009	-25.8%
Change from 2009 Rate per 100,000*	1.5
Total Arrests	16,

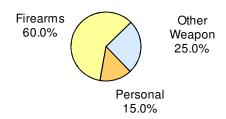
The classification of this offense is based solely on police investigation as opposed to the determination of a court, medical examiner, coroner, jury, or other judicial body. Deaths caused by negligence, suicide, accident, or justifiable homicide are not included in the offense of murder. Attempts and assaults to murder are classified as aggravated assaults and not as murder.

Relationship of Victim to 0	Offender(s)
Acquaintance	16.7%
Family Relationship	25.0%
(excluding relationships identified in another	category)
Intimate Partner	33.3%
Stranger	4.2%

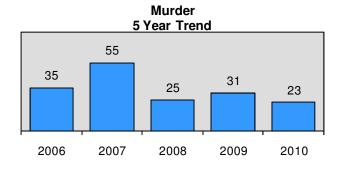
78.3% of murder incidents occurred at a residence.

0% of murder arrestees were juveniles.

Murder Incidents by Type of Weapons Used in 2010



Arrestee Information						
	Ad	lult	Juvenile			
Race		Female	Male	Female		
White	13	2	0	0		
Black	0	0	0	0		
Indian	0	0	0	0		
Asian	0	0	0	0		
Unknown	1	0	0	0		
Ethnicity						
Non Hispanic	9	2	0	0		
Hispanic	4	0	0	0		
\Unknown	1	0	0	0 /		
		•		' /		



Forcible Sex Offenses

Definition

Any sexual act directed against another person, forcible and/or against that person's will; or not forcible or against the person's will where the victim is incapable of giving consent -

Forcible Sex Offenses

Officers Deposited	1 505
Offenses Reported	1,595
Change from 2009	-8.1%
Rate per 100,000*	102.6
Total Arrests	376

32.2% of forcible sex offense arrestees were juveniles.

Relationship of Victim to Offender(s)

Family Relationship	31.1%
(excluding relationships identified in another category)	
Acquaintance	29.9%
Otherwise Known	5.3%
Friend	7.7%
Intimate Partner	9.2%

Forcible Sex Offenses Category

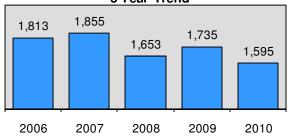
Offenses	Distribution
Forcible Rape	31.5
Forcible Sodomy	5.0
Sexual Assault w/Object	3.5
Forcible Fondling	60.0

30.7% of victims of forcible sex offenses were 10 years of age or younger.

Arrestee Information

	A	Adult		Juvenile	
Race	Male	Female	Male	Female	
White	232	7	110	4	
Black	6	0	0	0	
Indian	1	3	0	0	
Asian	0	0	1	0	
Unknown	6	0	5	1	
Ethnicity Non Hispanic Hispanic Unknown	189 48 8	10 0 0	96 12 8	4 0 1	
		='			

Total Forcible Sex Offenses 5 Year Trend



2010 FOR CIBLE SEX OFFENSES

Forcible Rape

Definition

- The carnal knowledge of a person, forcible and/or against that person's will; or not forcible or against the person's will where the victim is incapable of giving consent

Forcible Rape

Offenses Reported
Change from 2009
Rate per 100,000*
32.3
Total Arrests
114

Attempts to rape are included in this category. Statutory rape (without force) is not included, having a classification of its own.

Victims of Forcible Rape by Age in 2010

42.2% of rape victims were under 18 years of age.

35/39

45/49

55/59

25/29

10&U

15/19

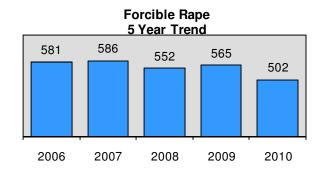
Arrestee Information Adult Juvenile Female Male Female Race Male White 82 1 21 0 Black 4 0 0 0 Indian 1 0 0 0 Asian 0 0 0 0 Unknown 4 0 1 0 Ethnicity Non Hispanic 69 20 0 1 Hispanic 18 0 1 0 Unknown 4 0 1 0

Relationship of Victim to Offender(s) Acquaintance 38.5% Otherwise Known 3.7%

Otherwise Known
Intimate Partner
Friend
Family Relationship
(excluding relationships identified in another category)

3.7%
17.5%
17.5%
7.3%

19.3% of forcible 75.7% of rapes rape arrestees occurred at a were juveniles. residence.



2010 IDAHO GROUP "A" CRIME

Forcible Sodomy

Definition - The oral or anal sexual intercourse with another person, forcible and/or against that person's will; or not forcible or against the person's will where the victim is incapable of giving consent -

Forcible Sodomy

Offenses Reported	80
Change from 2009	-21.6%
Rate per 100,000*	5.1
Total Arrests	12,

50.0% of forcible sodomy offense arrestees were juveniles.

Relationship of Victim to	Offender(s)
Family Relationship	29.5%
Acquaintance	23.9%
Intimate Partner	11.4%
Friend	6.8%
Stranger	4.5%

Arrestee Information					
	Α	Adult		venile `	
Race White	Male	Female	_	Female	
Black	5 0	0	6 0	0	
Indian Asian	0	0	0	0 0	
Unknown	1	0	0	0	
Ethnicity Non Hispanic Hispanic Unknown	5 0 1	0 0 0	6 0 0	0 0 0	

25.0% of forcible sodomy victims were under 10 years old.

Sexual Assault with an Object

Definition - To use an object or instrument (anything other than the offender's genitalia) to unlawfully penetrate the genital or anal opening of the body of another person, forcible and/or against that person's will; or not forcible or against the person's will where the victim is incapable of giving consent -

Sexual Assault w/Object

Offenses Reported	56
Change from 2009	-28.2%
Rate per 100,000*	3.6
Total Arrests	14)

42.9% of sexual assault with an object arrestees were juveniles.

Relationship of Victim to	Offender(s)
Family Relationship	20.6%
Acquaintance Intimate Partner	35.3%
Intimate Partner	4.4%
(Friend	8.8%

Arrestee I	nformation
------------	------------

	Α	dult	Ju	enile/
Race White Black Indian Asian Unknown	Male 7 1 0 0	Female 0 0 0 0 0 0 0	Male 5 0 0 0 0	Female 1 0 0 0 0 0 0
Ethnicity Non Hispanic Hispanic Unknown	7 1 0	0 0 0	5 0 0	1 0 0

51.8% of sexual assault with an object victims were under 18 years old.

^{*} Adjusted population base: 1,554,255.

2010 FOR CIBLE SEX OFFENSES

Forcible Fondling

Definition - The touching of the private body parts of another person for the purpose of sexual gratification, forcible and/or against that person's will; or not forcible or against the person's will where the victim is incapable of giving consent -

Forcible Fondling

Offenses Reported	957
Change from 2009	-3.3%
Rate per 100,000*	61.6
Total Arrests	236
1	

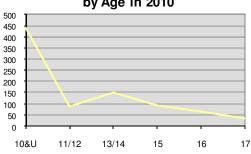
This offense is an element of forcible rape, forcible sodomy, and sexual assault with an object; therefore, only reported when it is the sole forcible sex offense committed against a victim.

Relationship of Victim to C	Offender(s)
Family Relationship	43.7%
Acquaintance	25.9%
Otherwise Known	5.6%
Friend	5.9%
Boy/girlfriend	5.0%

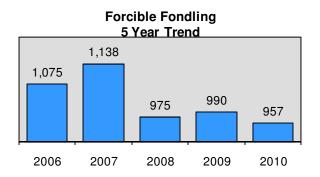
46.0% of forcible fondling victims were 10 years of age or younger.

36.9% of forcible fondling arrestees were juveniles.

Juvenile Victims of Forcible Fondling by Age in 2010



Arrestee Information				
	А	Adult		enile '
Race White Black Indian Asian Unknown	Male 138 1 0 0	Female 6 0 3 0 0	Male 78 0 0 1 4	Female 3 0 0 0 1
Ethnicity Non Hispanic Hispanic Unknown	108 29 3	9 0 0	65 11 7	3 0 1



Aggravated Assault

Definition

- An unlawful attack by one person upon another wherein the offender uses a weapon or displays it in a threatening manner, or the victim suffers obvious severe or aggravated bodily injury involving apparent broken bones, loss of teeth, possible internal injury, severe laceration, or loss of consciousness -

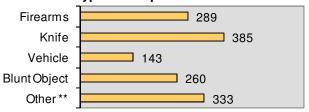
Aggravated Assault

Offenses Reported 2,510
Change from 2009 -10.5%
Rate per 100,000* 161.5
Total Arrests 1,178

52.3% of aggravated assault incidents occurred at a residence.

Arrestee Information					
	Α	Adult		venile \	
Race White Black Indian Asian Unknown	Male 824 30 19 3 14	Female 152 0 1 1 3	Male 88 3 1 0 7	Female 30 0 2 0 0 0	
Ethnicity Non Hispanic Hispanic Unknown	711 142 37	136 15 6	72 19 8	28 4 0	

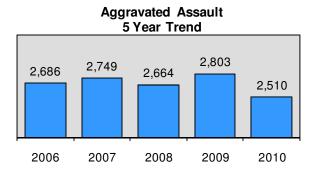
Aggravated Assault Incidents by Type of Weapons Used in 2010



It is not necessary that a victim sustain an injury from an aggravated assault when the weapon used has the potential to cause serious personal injury. Attempted murders are included in this category.

18.6%
24.0%
14.5%
8.4%
11.8%
)

11.1% of aggravated assault arrestees were juveniles.



^{*} Adjusted population base: 1,554,255. **Other excludes personal (hand, fist, feet, etc.) weapon.

Simple Assault

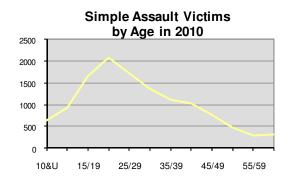
Definition

- An unlawful physical attack by one person upon another where neither the offender displays a weapon, nor the victim suffers obvious severe or aggravated bodily injury involving apparent broken bones, loss of teeth, possible internal injury, severe laceration, or loss of consciousness -

Simple Assault

12,456
-2.6%
801.4
5,608

53.8% of simple assaults occurred at a residence.

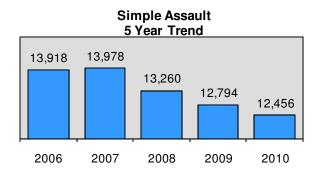


Relationship of Victim to Offender(s)

Intimate Partner	28.2%
Acquaintance	20.0%
Family Relationship	14.7%
(excluding relationships identified in another category)	
Otherwise Known	7.9%
Victim/Offender	12.2%

24.5% of simple assault arrestees were juveniles.

A	rrestee Ir	nformation	1	
	Adult		Juvenile	
Race White Black Indian Asian Unknown	Male 3,000 83 69 23 73	Female 1,157 12 35 3 51	Male 647 24 12 2 36	Female 335 10 18 1
Ethnicity Non Hispanic Hispanic Unknown	2,679 444 125	1,065 126 67	566 109 46	298 61 22



Intimidation

Definition

- To unlawfully place another person in reasonable fear of bodily harm through the use of threatening words and/or other conduct, but without displaying a weapon or subjecting the victim to actual physical attack -

<u>Intimidation</u>)
Offenses Reported	1,256
Change from 2009	-17.0%
Rate per 100,000*	80.8
Total Arrests	304

Intimidation can be made in person, by telephone, or in writing. Stalking incidents and bomb threats are included in this category.

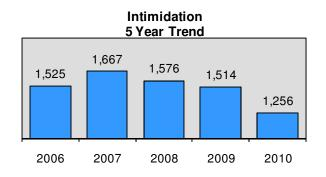
	Vic	tims of by Aa	intimi e in 20		
300		,			
250					
200					
150					
100	/				
50	<u>/</u>			<u> </u>	
0 +					
10&U	15/19	25/29	35/39	45/49	55/59

Ar	restee I	nformatio	n		
(Α	Adult		Juvenile	
<u>Race</u> White	Male 216	Female 30	Male 30	Female 8	
Black	6	0	0	0	
Indian	3	0	0	0	
Asian	3	0	0	0	
Unknown	5	1	2	0	
<u>Ethnicity</u>					
Non Hispanic	193	25	30	7	
Hispanic	34	2	0	1	
Unknown	6	4	2)	

Relationship of Victim to Offender(s))
Acquaintance	30.6%
Otherwise Known	11.5%
Intimate Partner	16.2%
Family Relationship	7.6%
(excluding relationships identified in another category)	
Stranger	9.0%

13.2% of intimidation arrestees were juveniles.

56.8% of intimidation incidents occurred at a residence.



Kidnapping/Abduction

Definition

- The unlawful seizure, transportation, and/or detention of a person against his/her will, or a minor without the consent of his/her custodial parent(s) or legal guardian -

Kidnapping/Abduction

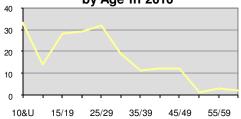
Reported Offenses	197
Change from 2009	0.5%
Rate per 100,000*	12.7
Total Arrests	42
	,

29.9% of kidnapping/ abduction victims were under 18 years old.

Arrestee Information Adult Juvenile Race Female Male Female Male White 33 0 1 Black 0 0 0 1 0 Indian 1 0 0 Asian 0 0 0 0 Unknown 1 1 0 0 **Ethnicity** Non Hispanic 29 3 0 0 Hispanic 6 1 1 0 Unknown 1 0 0

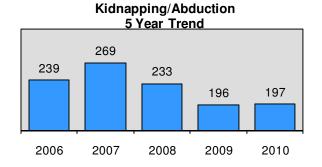
Although the object of a kidnap may be to obtain money or property, kidnapping is a crime against persons. This offense includes not only kidnapping and abduction, but hostage taking as well. This category is intended to capture information on only the persons actually kidnapped or abducted, not those persons or organizations paying ransoms. Therefore, for each offense of kidnapping, the victims are only the persons taken or detained against their will.

Kidnapping/Abduction Victims by Age in 2010



Relationship of Victim to Offe	ender(s)
Intimate Partner	39.2%
Acquaintance	18.0%
Child/Stepchild/Grandchild	11.4%
Otherwise Known	6.9%
Stranger	6.9%)

61.4% of incidents of kidnapping/abduction were from a residence.



Nonforcible Sex Offenses

Incest

Offenses Reported 16
Change from 2009 -5.9%
Rate per 100,000* 1.0
Total Arrests 3

Incest

Definition - Nonforcible sexual intercourse with persons who are related to each other within the degrees wherein marriage is prohibited by law -

Dalaria dalah	. () ()	0(1-1-1-1-1-1
Relationship	OI VICUITI I	to Offender(s)

Sibling 50.0% Child 18.8% Other Family Member 6.3%

Arrestee Information				
/	Adult		Juvenile	
<u>Race</u>	Male	Female	Male	Female
White	3	0	0	0
Black	0	0	0	0
Indian	0	0	0	0
Asian	0	0	0	0
Unknown	0	0	0	0
Ethnicity				
Non Hispanic	3	0	0	0
Hispanic	0	0	0	0
Unknown	0	0	0	0,
\		ı		' /

Statutory Rape

Offenses Reported 192
Change from 2009 -11.5%
Rate per 100,000* 12.4
Total Arrests 52

Statutory age of consent in Idaho is 18 years of age.

Statutory Rape

Definition - Nonforcible sexual intercourse with a person who is under the statutory age of consent -

Arrestee Information				
(Adult		Juvenile	
<u>Race</u>	Male	Female	Male	Female
White	47	3	0	0
Black	1	0	0	0
Indian	1	0	0	0
Asian	0	0	0	0
Unknown	0	0	0	0
<u>Ethnicity</u>				
Non Hispanic	41	3	0	0
Hispanic	4	0	0	0
Unknown	4	0	0	0/
		I		' /

^{*} Adjusted population base: 1,554,255.