

2010 IDAHO CRIMES AGAINST SOCIETY

Statewide Profile

Data counts represent each offense within a reported crime incident.

(Crimes Against Society)

14,701
7.3%
945.9
9,223

Society Crime Locations "Top Five" Highway/Road Residence School Parking Lot/Garage Field/Woods

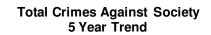
"Crimes Against Society" represent society's prohibition against engaging in certain types of activity. For reporting purposes under the UCR/NIBRS rules and guidelines, all victims of crimes against society are classified as "society" victims. Individual data on persons directly and/or indirectly affected by a crime against society, such as pornography, is not collected.

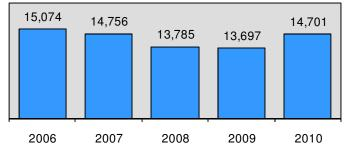
Crimes Against Society Ca	itegory
<u>Offenses</u>	Distribution
Drug/Narcotic Violation	50.2
Drug Equipment Violation	41.6
Gambling Offenses	.01
Pornography/Obscene Material	0.8
Prostitution Offenses	0.1
Weapon Law Violations	7.2

Most frequent month of crime occurrence was March; least
frequent was November.

73.4% of society crime incidents indicated suspect(s) used alcohol and/or drugs during commission of crime.

Type of Criminal Ac	ctivity
Activity	Distribution
Possessing/Concealing	89.7
Using/Consuming	18.9
Distributing/Selling	6.9
Cultivation/Manufacturing	1.6
Buying/Receiving	2.2
Transporting/Importing	1.1
Operating/Promoting	0.6
Exploiting Children	0.2





* Adjusted population base: 1,554,255.

Crimes Against Society

page 49

2010 CRIMES AGAINST SOCIETY

Drug/Narcotic Violations

Definition

- The unlawful cultivation, manufacture, distribution, sale, purchase, use, possession, transportation, or importation of any controlled drug or narcotic substance -

Drug/Narcotic Violations

Offenses Reported	7.381
Change from 2009	8.0%
Rate per 100,000*	474.9
Total Arrests	6,570
\ \	· /

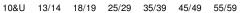
38.8% of adult drug/narcotic arrests were between the ages of 18-24 years of age.

92.6% of drug/narcotic violation incidents indicated suspect(s) used alcohol and/or drugs during commission of crime.

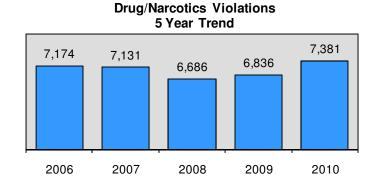
Type of Criminal A	ctivity
Activity	Distribution
Possessing/Concealing	84.7
Using/Consuming	16.1
Distributing/Selling	11.4
Cultivating/Manufacturing	1.5
Buying/Receiving	1.4
Transporting/Importing	1.3
Operating/Promoting	0.2
Exploiting Children	.01

13.9% of drug/narcotic arrestees were juveniles.

Drug/Narcotic Arrests by Age in 2010



Arrestee Information				
	Adult		Juv	enile
Race	Male	Female	Male	Female
White	3,925	1,363	640	201
Black	98	22	8	1
Indian	51	28	11	0
Asian	20	6	4	0
Unknown	81	65	35	11
Ethnicity				
Non Hispanic	3,490	1,300	534	177
Hispanic	542	89	112	22
Unknown	143	95	52	14
\mathbf{i}	- 1		-	' /



* Adjusted population base: 1,554,255.

Crimes Against Society



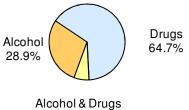
2010 DRUG/NARCOTIC VIOLATIONS

Usage of Drugs and/or Alcohol

21.8% of the total Group "A" incidents reported in 2010 indicated drug and/or alcohol usage during the commission of a crime.

4.8% increase from last year's suspected drug and/or alcohol usage during the commission of Group "A" incidents.

Drug/Alcohol Usage in 2010



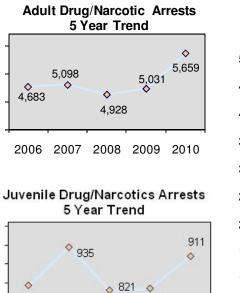


Reported Group "A" Incidents in which the Offender (s) was Suspected of Using Drugs and/or Alcohol in the Commission of the Crime

	Suspected of	Suspected of	Suspected of Using	Total Incidents of	Suspected
Group "A" Offenses	Using Alcohol	Using Drugs	Drugs and Alcohol	Suspected Usage	Usage %
Murder	4	2	1	7	30.4%
Forcible Rape	110	16	8	134	26.7%
Robbery	13	11	3	27	12.7%
Aggravated Assault	525	77	29	631	25.1%
Burglary/B & E	84	57	6	147	2.4%
Larceny/Theft Offenses	265	179	15	459	2.0%
Motor Vehicle Theft	49	12	4	65	5.0%
Arson	6	1	1	8	3.5%
Simple Assault	2,173	214	61	2,448	19.7%
Intimidation	63	10	1	74	5.9%
Bribery	0	1	0	1	16.7%
Counterfeiting/Forgery	10	19	1	30	3.2%
Destruction of Property	351	52	18	421	3.7%
Drug/Narcotic	600	5,731	504	6,835	92.6%
Drug Equipment	526	4,733	428	5,687	93.0%
Embezzlement	0	1	0	1	0.5%
Extortion/Blackmail	0	1	0	1	6.3%
Fraud Offenses	33	22	3	58	1.8%
Gambling Offenses	0	0	0	0	0.0%
Kidnapping/Abduction	15	6	0	21	10.7%
Pornography	0	1	0	1	0.8%
Prostitution	0	2	0	2	11.8%
Forcible Sodomy	14	3	3	20	25.0%
Sexual Assault w/Obj.	8	0	0	8	14.3%
Forcible Fondling	38	6	2	46	4.8%
Incest	0	0	0	0	0.0%
Statutory Rape	12	3	3	18	9.4%
Stolen Property	15	32	5	52	14.8%
Weapon Law	144	145	20	309	29.1%

Crimes Against Society

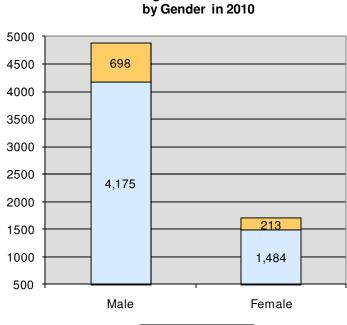
2010 DRUG/NARCOTIC VIOLATIONS



2008 2009

826

2010



Drug/Narcotic Arrests

□Adult □Juvenile

Drugs Seized in Idaho

Type of Drug	2010 Measurements *	2009 Measurements *
"Crack"	50.3 grams	126.8 grams
Cocaine	1231.7 grams	3965.6 grams
Hashish	251.8 grams	106.3 grams
Heroin	138.3 grams	180.2 grams
Marijuana	220,878.8 lbs; 4,913 plants	326.7 lbs; 4,447 plants
LSD	43.9 grams	25.1 grams
Amphetamines &		
Methamphetamines	44.4 lbs; 173.1 du	34.8 lbs;67 du
Morphine	663.2 grams	11 grams
Opium	19 plants; 242 du	11 plants; 106 du
Barbituates	360 du	78 du
Other Hallucinogens	3.8 lbs; 518 du	1.3 lbs; 863 du
Other Narcotics	359.7 grams; 9,880.7 du	218.8 grams; 9,511 du
Other Stimulants	23 grams; 358.8 du	47.4 grams; 301 du
Other Depressants	1,150.5 du	368 du
Other Drugs	405 grams	1274.5 grams; 260 milliliters; 4,499 du
Unknown Drug Type	2.8 lbs;918.8 du	4.2 lbs; 1,075 du

Crimes Against Society

834

2006

2007

2010 IDAHO CRIMES AGAINST SOCIETY

Drug Equipment Violations

Definition

-The unlawful manufacture, sale, purchase, possession, or transportation of equipment or devices utilized in preparing and/or using drugs or narcotics -

(Drug Equipment Vic	lations
Offenses Reported Change from 2009 Rate per 100,000*	6,114
Change from 2009	8.1%
Rate per 100,000*	393.4
Total Arrests	2,084
\ \	· /

This offense includes the operation of "meth labs." Seized materials used to produce any illegal controlled substance would be classified under drug equipment violation.

	d Value of ment Seized
2006 2007 2008 2009 2010	\$67,029 \$74,314 \$47,450 \$56,516 \$58,694

Type of Criminal Ac	ctivity
Activity Possessing/Concealing Using/Consuming Cultivating/Manufacturing Distributing/Selling Transporting/Importing Operating/Promoting	Distribution 94.7 15.0 0.5 1.5 0.8 0.2
Buying/Receiving	0.4
Exploiting Children	9

93.0% of drug equipment incidents indicated suspect(s) used alcohol and/or drugs during commission of crime.

Arrestee Information				
(Adult		Juv	enile
<u>Race</u> White Black Indian Asian Unknown	Male 1,190 25 12 2 44	Female 443 4 5 3 14	Male 255 4 4 2 13	Female 63 0 0 0 1
<u>Ethnicity</u> Non Hispanic Hispanic Unknown	1,069 130 74	402 41 26	230 32 16	59 2 3

16.4% of drug equipment arrestees were juveniles.

Gambling Offenses

Definition

 Unlawfully bet or wager money or something else of value; assist, promote, or operate a game of chance for money or some other stakes; possess or transmit wagering information; manufacture, sell, purchase, possess, or transport gambling equipment, devices, or goods; or tamper with the outcome of a sporting event or contest to gain a gambling advantage -

Gambling Offenses

Offenses Reported Change from 2009 Rate per 100,000*	2
Change from 2009	0%
Rate per 100,000*	0.1
Total Arrests	0

Gamb	Gambling Offenses by Category				
Classification Operating/F Gambling E Betting/Wag	Promoting/Assist	Reported ing 1 0			

* Adjusted population base: 1,554,255.

2010 IDAHO CRIMES AGAINST SOCIETY

Pornography/Obscene Material

Definition

- The violation of laws or ordinances prohibiting the manufacturing, publishing, sale, purchase, or possession of sexually explicit material, i.e., literature, photographs, etc. -

Pornography/Obscene Material				
Offenses Reported124Change from 2009-8.1%Rate per 100,000*8.0Total Arrests37				
Type of Criminal A	Activity			
Activity Possessing/Concealing Distributing/Selling Exploiting Children Operating/Promoting Buying/Receiving Transporting Cultivating Using/Consuming	Distribution 65.3 12.1 19.4 2.4 3.2 4.0 1.6 3.2			

Arrestee Information				
	Adult		Juvenile	
Race	Male	Female	Male	Female
White	19	0	8	8
Black	1	0	1	0
Indian	0	0	0	0
Asian	0	0	0	0
Unknown	0	0	0	0
Ethnicity				
Non Hispanic	19	0	9	7
Hispanic	1	0	0	1
Unknown	0	0	0	%

21.0% of pornography/obscene material incidents were classified as computer crime.

Prostitution Offense

Definition - To unlawfully engage in or promote sexual activities for profit -

Prostitution Offenses

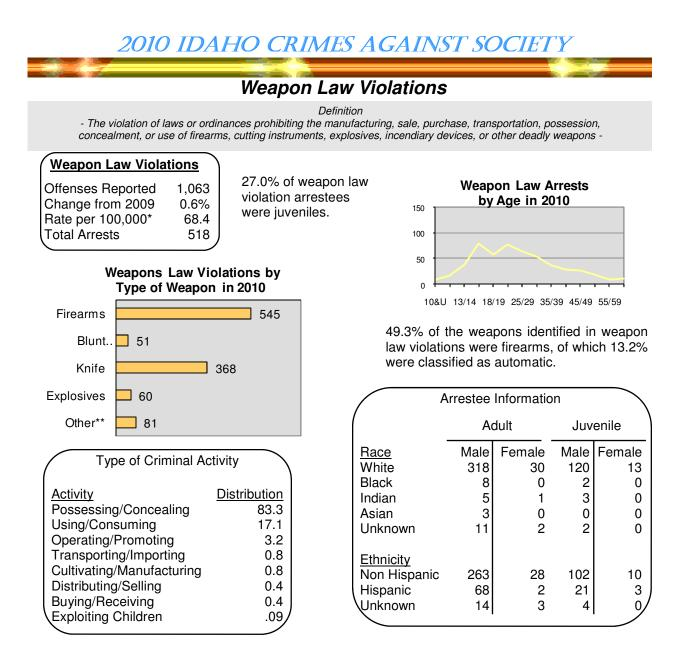
Offenses Reported17Change from 200954.5%Rate per 100,000*1.1Total Arrests14

These offenses are categorized under two types of criminal activity: 1) Prostitution, which is to unlawfully engage in sexual relations for profit. 2) Assisting/promoting prostitution, which is defined as to solicit customers or transport persons for prostitution purposes; to own, manage, or operate a dwelling or other establishment for the purpose of providing a place where prostitution is performed; or to otherwise assist or promote prostitution.

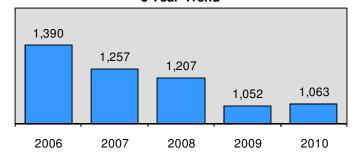
Prostitution Offenses by Category			
Classification	Reported		
Prostitution	13		
Assisting/Promote	4		

Arrestee Information				
(Adult		Juvenile	
<u>Race</u> White	Male	Female 3	Male	Female
Black	1	0	0	0
Indian Asian	0 1	1	0 0	0
Unknown	Ö	0	Ő	Ő
<u>Ethnicity</u> Non Hispanic Hispanic Unknown	5 1 0	8 0 0	0 0 0	0 0 0

* Adjusted population base: 1,554,255.



Weapon Law Violations 5 Year Trend



* Adjusted population base: 1,554,255. ** Other excludes personal (hand, fist, feet, etc.) weapon.

Crimes Against Society

page 55