AGENCY 2010 CRIME REPORT

MOUNTAIN HOME POLICE DEPARTMENT

Population: County:

12,301 Elmore

 Offense total 	1,095
% change from 2009	21.1
# of cleared offenses	305
 Percent cleared 	27.9

- Group "A" Crime Rate per 100,000 population 8901.7
- Summary based reporting crime rate per 100,000 population is calculated for other state crime comparisons only. 3414.4

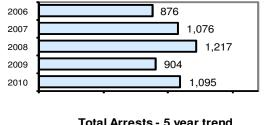
Arrest Overview

 Arrest total 	573
% change from 2009	40.8
 Adult arrest total 	446
 Juvenile arrest total 	127

 Arrest Rate per 100,000 population 4658.2

	Offe	enses		ests
Group "A" Offenses	# Reported	# Cleared	Adult	Juvenile
Murder	0	0	0	0
Negligent Manslaughter	0	0	0	0
Forcible Rape	10	2	2	0
Robbery	6	1	1	0
Aggravated Assault	50	33	17	3
Burglary	51	4	2	2
Larceny	280	47	25	12
Motor Vehicle Theft	10	3	1	1
Arson	13	1	1	0
Simple Assault	231	126	58	4
Intimidation	31	9	2	2
Bribery	0	0	0	0
Counterfeiting/Forgery	13	1	0	0
Vandalism	241	11	4	2
Drug/Narcotics	40	23	20	2
Drug Equipment	24	19	2	3
Embezzlement	3	0	0	0
Extortion/Blackmail	0	0	0	0
Fraud	47	1	0	0
Gambling	0	0	0	0
Kidnapping	8	6	0	0
Pornography	1	0	0	0
Prostitution	1	1	1	0
Forcible Sodomy	2	1	1	0
Sexual Assault w/Object	0	0	0	0
Forcible Fondling	9	4	2	0
Incest	0	0	0	0
Statutory Rape	4	2	0	0
Stolen Property	5	2	0	0
Weapon Law Violation	15	8	5	1
Total Group "A"	1,095	305	144	32

Total Offenses - 5 year trend



Total Arrests - 5 year trend			
2006	348		
2007	427		
2008	476		
2009	407		
2010	573		

	Arrests		
Group "B" Arrests	Adult	Juvenile	
Bad Checks	0	0	
Curfew/Vagrancy	1	25	
Disorderly Conduct	13	0	
DUI	91	2	
Drunkenness	0	0	
Family Offense-nonviolent	1	0	
Liquor Law Violation	42	25	
Peeping Tom	0	0	
Runaways	0	23	
Trespass	4	0	
All Other Offenses	150	20	
Total Group "B"	302	95	

Agency/County Information

page 147

2010 Crime In Idaho

AGENCY 2010 CRIME REPORT

ELMORE COUNTY SHERIFF

Population: 16,376 County: Elmore

Offense Overview

Offense total 200
% change from 2009 -20.3
of cleared offenses 62
Percent cleared 31.0

• Group "A" Crime Rate per 100,000 population 1221.3

 Summary based reporting crime rate per 100,000 population is calculated for other state crime comparisons only.

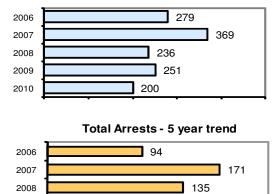
Arrest Overview

Arrest total
% change from 2009
Adult arrest total
Juvenile arrest total
15

Arrest Rate per 100,000 population 708.4

		nses	Arre	ests
Group "A" Offenses	# Reported	# Cleared	Adult	Juvenile
Murder	0	0	0	0
Negligent Manslaughter	0	0	0	0
Forcible Rape	3	1	0	0
Robbery	0	0	0	0
Aggravated Assault	15	8	6	1
Burglary	16	3	1	3
Larceny	34	2	0	0
Motor Vehicle Theft	5	0	0	0
Arson	0	0	0	0
Simple Assault	27	12	5	0
Intimidation	8	3	2	0
Bribery	0	0	0	0
Counterfeiting/Forgery	1	0	0	0
Vandalism	36	4	0	0
Drug/Narcotics	26	16	14	1
Drug Equipment	13	9	5	0
Embezzlement	0	0	0	0
Extortion/Blackmail	0	0	0	0
Fraud	9	0	0	0
Gambling	0	0	0	0
Kidnapping	0	0	0	0
Pornography	0	0	0	0
Prostitution	0	0	0	0
Forcible Sodomy	0	0	0	0
Sexual Assault w/Object	0	0	0	0
Forcible Fondling	4	3	0	0
Incest	0	0	0	0
Statutory Rape	2	1	0	0
Stolen Property	0	0	0	0
Weapon Law Violation	1	0	0	0
Total Group "A"	200	62	33	5

Total Offenses - 5 year trend



172

116

	Arrests		
Group "B" Arrests	Adult	Juvenile	
Bad Checks	0	0	
Curfew/Vagrancy	0	0	
Disorderly Conduct	3	0	
DUI	24	0	
Drunkenness	0	0	
Family Offense-nonviolent	1	0	
Liquor Law Violation	10	4	
Peeping Tom	0	0	
Runaways	0	2	
Trespass	2	0	
All Other Offenses	28	4	
Total Group "B"	68	10	

Agency/County Information

2009

2010

page 148

AGENCY 2010 CRIME REPORT

ELMORE COUNTY TOTAL

Population: 28,677 County: Elmore

Offense	\bigcap	rviaw

 Offense total 	1,295
% change from 2009	12.1
# of cleared offenses	367
 Percent cleared 	28.3

- Group "A" Crime Rate per 100,000 population 4515.8
- Summary based reporting crime rate per 100,000 population is calculated for other state crime comparisons only.

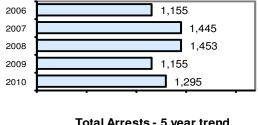
Arrest Overview

 Arrest total 	689
% change from 2009	19.0
 Adult arrest total 	547
 Juvenile arrest total 	142

Arrest Rate per 100,000 population 2402.6

		nses	Arre	ests
Group "A" Offenses	# Reported	# Cleared	Adult	Juvenile
Murder	0	0	0	0
Negligent Manslaughter	0	0	0	0
Forcible Rape	13	3	2	0
Robbery	6	1	1	0
Aggravated Assault	65	41	23	4
Burglary	67	7	3	5
Larceny	314	49	25	12
Motor Vehicle Theft	15	3	1	1
Arson	13	1	1	0
Simple Assault	258	138	63	4
Intimidation	39	12	4	2
Bribery	0	0	0	0
Counterfeiting/Forgery	14	1	0	0
Vandalism	277	15	4	2
Drug/Narcotics	66	39	34	3
Drug Equipment	37	28	7	3
Embezzlement	3	0	0	0
Extortion/Blackmail	0	0	0	0
Fraud	56	1	0	0
Gambling	0	0	0	0
Kidnapping	8	6	0	0
Pornography	1	0	0	0
Prostitution	1	1	1	0
Forcible Sodomy	2	1	1	0
Sexual Assault w/Object	0	0	0	0
Forcible Fondling	13	7	2	0
Incest	0	0	0	0
Statutory Rape	6	3	0	0
Stolen Property	5	2	0	0
Weapon Law Violation	16	8	5	1
Total Group "A"	1,295	367	177	37

Total Offenses - 5 year trend



rotal Arrests - 5 year trend			
2006	442		
2007	598		
2008	611		
2009	579		
2010	689		

	Arrests	
Group "B" Arrests	Adult	Juvenile
Bad Checks	0	0
Curfew/Vagrancy	1	25
Disorderly Conduct	16	0
DUI	115	2
Drunkenness	0	0
Family Offense-nonviolent	2	0
Liquor Law Violation	52	29
Peeping Tom	0	0
Runaways	0	25
Trespass	6	0
All Other Offenses	178	24
Total Group "B"	370	105

Agency/County Information

page 149