AGENCY 2010 CRIME REPORT

PRESTON POLICE DEPARTMENT

Population: County:

5,133 Franklin

Offense	Overview
• Offono	o total

• Oliense lotai	87
% change from 2009	-48.8
# of cleared offenses	48
Percent cleared	55.2

- Group "A" Crime Rate per 100,000 population 1694.9
- Summary based reporting crime rate per 100,000 population is calculated for other state crime comparisons only.

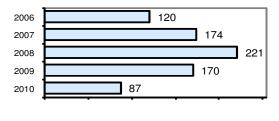
Arrest Overview

 Arrest total 	108
% change from 2009	-24.5
 Adult arrest total 	91
 Juvenile arrest total 	17

Arrest Rate per 100,000 population 2104.0

	Offenses		Arre	ests
Group "A" Offenses	# Reported	# Cleared	Adult	Juvenile
Murder	0	0	0	0
Negligent Manslaughter	0	0	0	0
Forcible Rape	2	2	1	0
Robbery	0	0	0	0
Aggravated Assault	1	1	1	0
Burglary	0	0	0	0
Larceny	21	5	2	4
Motor Vehicle Theft	0	0	0	0
Arson	0	0	0	0
Simple Assault	19	17	17	0
Intimidation	1	1	1	0
Bribery	0	0	0	0
Counterfeiting/Forgery	1	1	1	0
Vandalism	28	8	4	8
Drug/Narcotics	7	7	7	0
Drug Equipment	3	2	0	0
Embezzlement	0	0	0	0
Extortion/Blackmail	0	0	0	0
Fraud	0	0	0	0
Gambling	0	0	0	0
Kidnapping	0	0	0	0
Pornography	0	0	0	0
Prostitution	0	0	0	0
Forcible Sodomy	1	1	0	0
Sexual Assault w/Object	0	0	0	0
Forcible Fondling	3	3	2	0
Incest	0	0	0	0
Statutory Rape	0	0	0	0
Stolen Property	0	0	0	0
Weapon Law Violation	0	0	0	0
Total Group "A"	87	48	36	12

Total Offenses - 5 year trend



Total Arrests - 5 year trend			
2006	122		
2007	180		
2008	275		
2009	143		
2010	108		

	Arrests	
Group "B" Arrests	Adult Juvenile	
Bad Checks	7	0
Curfew/Vagrancy	0	0
Disorderly Conduct	5	1
DUI	9	0
Drunkenness	1	0
Family Offense-nonviolent	0	0
Liquor Law Violation	14	3
Peeping Tom	0	0
Runaways	0	1
Trespass	0	0
All Other Offenses	19	0
Total Group "B"	55	5

Agency/County Information

page 150

AGENCY 2010 CRIME REPORT

FRANKLIN COUNTY SHERIFF

Population: County: 7,632 Franklin

Offense	Overview

 Offense total 	95
% change from 2009	-15.2
• # of cleared offenses	35
 Percent cleared 	36.8

- Group "A" Crime Rate per 100,000 population 1244.8
- Summary based reporting crime rate per 100,000 population is calculated for other state crime comparisons only.
 537.2

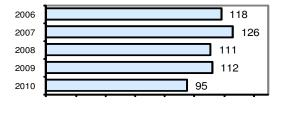
Arrest Overview

 Arrest total 	100
% change from 2009	12.4
 Adult arrest total 	91
 Juvenile arrest total 	9

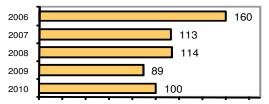
Arrest Rate per 100,000 population 1310.3

	Offenses			ests
Group "A" Offenses	# Reported	# Cleared	Adult	Juvenile
Murder	0	0	0	0
Negligent Manslaughter	0	0	0	0
Forcible Rape	1	0	0	0
Robbery	0	0	0	0
Aggravated Assault	8	8	5	0
Burglary	6	1	3	0
Larceny	24	2	2	0
Motor Vehicle Theft	2	0	0	0
Arson	0	0	0	0
Simple Assault	20	15	15	0
Intimidation	0	0	0	0
Bribery	0	0	0	0
Counterfeiting/Forgery	0	0	0	0
Vandalism	8	0	0	0
Drug/Narcotics	5	5	5	1
Drug Equipment	1	1	0	0
Embezzlement	0	0	0	0
Extortion/Blackmail	0	0	0	0
Fraud	9	0	0	0
Gambling	0	0	0	0
Kidnapping	1	0	0	0
Pornography	0	0	0	0
Prostitution	0	0	0	0
Forcible Sodomy	0	0	0	0
Sexual Assault w/Object	0	0	0	0
Forcible Fondling	3	2	1	0
Incest	0	0	0	0
Statutory Rape	1	1	1	0
Stolen Property	0	0	0	0
Weapon Law Violation	6	0	0	0
Total Group "A"	95	35	32	1

Total Offenses - 5 year trend



Total Arrests - 5 year trend



	Arrests	
Group "B" Arrests	Adult	Juvenile
Bad Checks	0	0
Curfew/Vagrancy	0	0
Disorderly Conduct	1	0
DUI	44	1
Drunkenness	0	0
Family Offense-nonviolent	0	0
Liquor Law Violation	11	7
Peeping Tom	0	0
Runaways	0	0
Trespass	3	0
All Other Offenses	0	0
Total Group "B"	59	8

Agency/County Information

page 151

AGENCY 2010 CRIME REPORT

FRANKLIN COUNTY TOTAL

Population:
County:

12,765 Franklin

Offense Overview

182
-35.5
83
45.6

- Group "A" Crime Rate per 100,000 population 1425.8
- Summary based reporting crime rate per 100,000 population is calculated for other state crime comparisons only.
 509.2

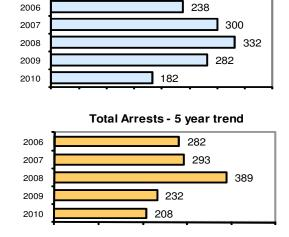
Arrest Overview

, u. 1001 0 101 11011	
 Arrest total 	208
% change from 2009	-10.3
 Adult arrest total 	182
 Juvenile arrest total 	26

• Arrest Rate per 100,000 population 1629.5

	Offenses		Arrests	
Group "A" Offenses	# Reported	# Cleared	Adult	Juvenile
Murder	0	0	0	0
Negligent Manslaughter	0	0	0	0
Forcible Rape	3	2	1	0
Robbery	0	0	0	0
Aggravated Assault	9	9	6	0
Burglary	6	1	3	0
Larceny	45	7	4	4
Motor Vehicle Theft	2	0	0	0
Arson	0	0	0	0
Simple Assault	39	32	32	0
Intimidation	1	1	1	0
Bribery	0	0	0	0
Counterfeiting/Forgery	1	1	1	0
Vandalism	36	8	4	8
Drug/Narcotics	12	12	12	1
Drug Equipment	4	3	0	0
Embezzlement	0	0	0	0
Extortion/Blackmail	0	0	0	0
Fraud	9	0	0	0
Gambling	0	0	0	0
Kidnapping	1	0	0	0
Pornography	0	0	0	0
Prostitution	0	0	0	0
Forcible Sodomy	1	1	0	0
Sexual Assault w/Object	0	0	0	0
Forcible Fondling	6	5	3	0
Incest	0	0	0	0
Statutory Rape	1	1	1	0
Stolen Property	0	0	0	0
Weapon Law Violation	6	0	0	0
Total Group "A"	182	83	68	13

Total Offenses - 5 year trend



	Arrests		
Group "B" Arrests	Adult	Juvenile	
Bad Checks	7	0	
Curfew/Vagrancy	0	0	
Disorderly Conduct	6	1	
DUI	53	1	
Drunkenness	1	0	
Family Offense-nonviolent	0	0	
Liquor Law Violation	25	10	
Peeping Tom	0	0	
Runaways	0	1	
Trespass	3	0	
All Other Offenses	19	0	
Total Group "B"	114	13	

Agency/County Information

page 152