### **GOODING POLICE DEPARTMENT**

69.8

Population: County:

3,179 Gooding

#### Offense Overview

Percent cleared

<ul> <li>Offense total</li> </ul>	129
<ul><li>% change from 2009</li></ul>	19.4
<ul><li># of cleared offenses</li></ul>	90

 Group "A" Crime Rate per 100,000 population 4057.9

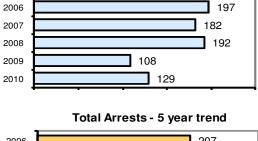
 Summary based reporting crime rate per 100,000 population is calculated for other state crime comparisons only.

#### **Arrest Overview**

<ul> <li>Arrest total</li> </ul>	154
<ul><li>% change from 2009</li></ul>	-32.8
<ul> <li>Adult arrest total</li> </ul>	136
<ul> <li>Juvenile arrest total</li> </ul>	18

Arrest Rate per 100,000 population 4844.3

		nses		ests
Group "A" Offenses	# Reported	# Cleared	Adult	Juvenile
Murder	0	0	0	0
Negligent Manslaughter	1	1	1	0
Forcible Rape	0	0	0	0
Robbery	1	0	0	0
Aggravated Assault	4	4	2	0
Burglary	13	4	6	3
Larceny	28	15	7	5
Motor Vehicle Theft	2	0	0	0
Arson	0	0	0	0
Simple Assault	27	22	17	0
Intimidation	0	0	0	0
Bribery	0	0	0	0
Counterfeiting/Forgery	1	1	1	0
Vandalism	11	5	6	0
Drug/Narcotics	10	10	6	1
Drug Equipment	13	13	5	2
Embezzlement	0	0	0	0
Extortion/Blackmail	0	0	0	0
Fraud	6	3	1	0
Gambling	0	0	0	0
Kidnapping	1	1	1	0
Pornography	1	1	1	0
Prostitution	0	0	0	0
Forcible Sodomy	0	0	0	0
Sexual Assault w/Object	0	0	0	0
Forcible Fondling	8	8	6	0
Incest	0	0	0	0
Statutory Rape	0	0	0	0
Stolen Property	0	0	0	0
Weapon Law Violation	2	2	1	0
Total Group "A"	129	90	61	11



2006	207
2007	218
2008	254
2009	229
2010	154

i		
	Arrests	
Group "B" Arrests	Adult	Juvenile
Bad Checks	9	0
Curfew/Vagrancy	0	0
Disorderly Conduct	1	0
DUI	24	0
Drunkenness	0	1
Family Offense-nonviolent	0	0
Liquor Law Violation	3	2
Peeping Tom	0	0
Runaways	0	0
Trespass	2	2
All Other Offenses	36	2
Total Group "B"	75	7

Agency/County Information

page 159

### HAGERMAN POLICE DEPARTMENT

Population: County: 825 Gooding

### Offense Overview

<ul> <li>Offense total</li> </ul>	14
<ul><li>% change from 2009</li></ul>	75.0
<ul><li># of cleared offenses</li></ul>	4
<ul> <li>Percent cleared</li> </ul>	28.6

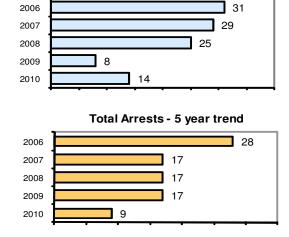
- Group "A" Crime Rate per 100,000 population 1697.0
- Summary based reporting crime rate per 100,000 population is calculated for other state crime comparisons only. 1090.9

#### **Arrest Overview**

<ul> <li>Arrest total</li> </ul>	9
<ul><li>% change from 2009</li></ul>	-47.1
<ul> <li>Adult arrest total</li> </ul>	8
<ul> <li>Juvenile arrest total</li> </ul>	1

Arrest Rate per 100,000 population 1090.9

		nses	Arre	ests
Group "A" Offenses	# Reported	# Cleared	Adult	Juvenile
Murder	0	0	0	0
Negligent Manslaughter	0	0	0	0
Forcible Rape	0	0	0	0
Robbery	0	0	0	0
Aggravated Assault	0	0	0	0
Burglary	3	0	0	0
Larceny	6	1	0	1
Motor Vehicle Theft	0	0	0	0
Arson	0	0	0	0
Simple Assault	5	3	3	0
Intimidation	0	0	0	0
Bribery	0	0	0	0
Counterfeiting/Forgery	0	0	0	0
Vandalism	0	0	0	0
Drug/Narcotics	0	0	0	0
Drug Equipment	0	0	0	0
Embezzlement	0	0	0	0
Extortion/Blackmail	0	0	0	0
Fraud	0	0	0	0
Gambling	0	0	0	0
Kidnapping	0	0	0	0
Pornography	0	0	0	0
Prostitution	0	0	0	0
Forcible Sodomy	0	0	0	0
Sexual Assault w/Object	0	0	0	0
Forcible Fondling	0	0	0	0
Incest	0	0	0	0
Statutory Rape	0	0	0	0
Stolen Property	0	0	0	0
Weapon Law Violation	0	0	0	0
Total Group "A"	14	4	3	1



ı	Λ	
	Arrests	
Group "B" Arrests	Adult	Juvenile
Bad Checks	0	0
Curfew/Vagrancy	0	0
Disorderly Conduct	2	0
DUI	1	0
Drunkenness	0	0
Family Offense-nonviolent	0	0
Liquor Law Violation	0	0
Peeping Tom	0	0
Runaways	0	0
Trespass	0	0
All Other Offenses	2	0
Total Group "B"	5	0

Agency/County Information

page 160

### WENDELL POLICE DEPARTMENT

Population: County: 2,426 Gooding

#### Offense Overview

<ul> <li>Offense total</li> </ul>	111
<ul><li>% change from 2009</li></ul>	20.7
<ul><li># of cleared offenses</li></ul>	56
<ul> <li>Percent cleared</li> </ul>	50.5

- Group "A" Crime Rate per 100,000 population 4575.4
- Summary based reporting crime rate per 100,000 population is calculated for other state crime comparisons only.

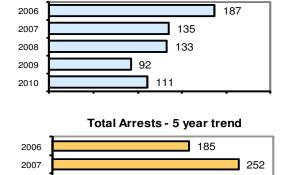
#### **Arrest Overview**

<ul> <li>Arrest total</li> </ul>	95
<ul><li>% change from 2009</li></ul>	-10.4
<ul> <li>Adult arrest total</li> </ul>	83
<ul> <li>Juvenile arrest total</li> </ul>	12

Arrest Rate per 100,000 population 3915.9

		nses		ests
Group "A" Offenses	# Reported	# Cleared	Adult	Juvenile
Murder	0	0	0	0
Negligent Manslaughter	0	0	0	0
Forcible Rape	1	0	0	0
Robbery	0	0	0	0
Aggravated Assault	3	2	2	0
Burglary	4	1	1	0
Larceny	27	4	1	0
Motor Vehicle Theft	3	0	0	0
Arson	1	0	0	0
Simple Assault	19	13	5	4
Intimidation	3	2	0	0
Bribery	0	0	0	0
Counterfeiting/Forgery	1	0	0	0
Vandalism	12	0	0	0
Drug/Narcotics	16	16	16	0
Drug Equipment	17	17	7	2
Embezzlement	0	0	0	0
Extortion/Blackmail	0	0	0	0
Fraud	1	0	0	0
Gambling	0	0	0	0
Kidnapping	0	0	0	0
Pornography	0	0	0	0
Prostitution	0	0	0	0
Forcible Sodomy	1	1	1	0
Sexual Assault w/Object	0	0	0	0
Forcible Fondling	2	0	0	0
Incest	0	0	0	0
Statutory Rape	0	0	0	0
Stolen Property	0	0	0	0
Weapon Law Violation	0	0	0	0
Total Group "A"	111	56	33	6

#### Total Offenses - 5 year trend



] 106 95 170

	Arrests		
Group "B" Arrests	Adult	Juvenile	
Bad Checks	0	0	
Curfew/Vagrancy	0	0	
Disorderly Conduct	0	0	
DUI	8	0	
Drunkenness	0	0	
Family Offense-nonviolent	0	0	
Liquor Law Violation	7	2	
Peeping Tom	0	0	
Runaways	0	0	
Trespass	1	0	
All Other Offenses	34	4	
Total Group "B"	50	6	

Agency/County Information

2008 2009

2010

page 161

### **GOODING COUNTY SHERIFF**

Population: County: 7,964 Gooding

#### Offense Overview

Offense total	157
% change from 2009	13.8
• # of cleared offenses	65
<ul> <li>Percent cleared</li> </ul>	41.4

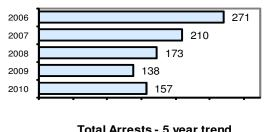
- Group "A" Crime Rate per 100,000 population 1971.4
- Summary based reporting crime rate per 100,000 population is calculated for other state crime comparisons only.

#### **Arrest Overview**

<ul> <li>Arrest total</li> </ul>	101
<ul><li>% change from 2009</li></ul>	27.8
<ul> <li>Adult arrest total</li> </ul>	89
<ul> <li>Juvenile arrest total</li> </ul>	12

Arrest Rate per 100,000 population 1268.2

	Offenses			ests
Group "A" Offenses	# Reported	# Cleared	Adult	Juvenile
Murder	0	0	0	0
Negligent Manslaughter	0	0	0	0
Forcible Rape	2	2	1	0
Robbery	0	0	0	0
Aggravated Assault	9	5	3	0
Burglary	10	1	1	0
Larceny	32	4	5	0
Motor Vehicle Theft	4	0	0	0
Arson	0	0	0	0
Simple Assault	31	14	7	1
Intimidation	0	0	0	0
Bribery	0	0	0	0
Counterfeiting/Forgery	1	0	0	0
Vandalism	7	2	1	0
Drug/Narcotics	26	17	14	0
Drug Equipment	16	9	2	1
Embezzlement	0	0	0	0
Extortion/Blackmail	0	0	0	0
Fraud	5	2	1	0
Gambling	0	0	0	0
Kidnapping	5	2	0	0
Pornography	0	0	0	0
Prostitution	0	0	0	0
Forcible Sodomy	0	0	0	0
Sexual Assault w/Object	0	0	0	0
Forcible Fondling	9	7	3	2
Incest	0	0	0	0
Statutory Rape	0	0	0	0
Stolen Property	0	0	0	0
Weapon Law Violation	0	0	0	0
Total Group "A"	157	65	38	4



Total Arrests - 5 year trend		
225		
211		
93		
79		
101		

	Arrests		
Group "B" Arrests	Adult	Juvenile	
Bad Checks	2	0	
Curfew/Vagrancy	0	0	
Disorderly Conduct	2	0	
DUI	21	1	
Drunkenness	0	0	
Family Offense-nonviolent	0	0	
Liquor Law Violation	0	0	
Peeping Tom	0	0	
Runaways	0	0	
Trespass	0	0	
All Other Offenses	26	7	
Total Group "B"	51	8	

Agency/County Information

page 162

### **GOODING COUNTY TOTAL**

Population: 14,394 County: Gooding

#### Offense Overview

<ul> <li>Offense total</li> </ul>	411
<ul><li>% change from 2009</li></ul>	18.8
• # of cleared offenses	215
<ul> <li>Percent cleared</li> </ul>	52.3

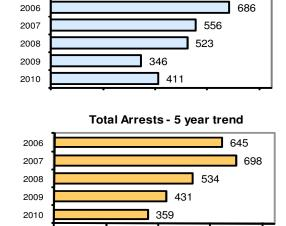
- Group "A" Crime Rate per 100,000 population 2855.4
- Summary based reporting crime rate per 100,000 population is calculated for other state crime comparisons only.

#### **Arrest Overview**

<ul> <li>Arrest total</li> </ul>	359
<ul><li>% change from 2009</li></ul>	-16.7
<ul> <li>Adult arrest total</li> </ul>	316
<ul> <li>Juvenile arrest total</li> </ul>	43

Arrest Rate per 100,000 population 2494.1

	Offenses			ests
Group "A" Offenses	# Reported	# Cleared	Adult	Juvenile
Murder	0	0	0	0
Negligent Manslaughter	1	1	1	0
Forcible Rape	3	2	1	0
Robbery	1	0	0	0
Aggravated Assault	16	11	7	0
Burglary	30	6	8	3
Larceny	93	24	13	6
Motor Vehicle Theft	9	0	0	0
Arson	1	0	0	0
Simple Assault	82	52	32	5
Intimidation	3	2	0	0
Bribery	0	0	0	0
Counterfeiting/Forgery	3	1	1	0
Vandalism	30	7	7	0
Drug/Narcotics	52	43	36	1
Drug Equipment	46	39	14	5
Embezzlement	0	0	0	0
Extortion/Blackmail	0	0	0	0
Fraud	12	5	2	0
Gambling	0	0	0	0
Kidnapping	6	3	1	0
Pornography	1	1	1	0
Prostitution	0	0	0	0
Forcible Sodomy	1	1	1	0
Sexual Assault w/Object	0	0	0	0
Forcible Fondling	19	15	9	2
Incest	0	0	0	0
Statutory Rape	0	0	0	0
Stolen Property	0	0	0	0
Weapon Law Violation	2	2	1	0
Total Group "A"	411	215	135	22



	Arrests		
Group "B" Arrests	Adult	Juvenile	
Bad Checks	11	0	
Curfew/Vagrancy	0	0	
Disorderly Conduct	5	0	
DUI	54	1	
Drunkenness	0	1	
Family Offense-nonviolent	0	0	
Liquor Law Violation	10	4	
Peeping Tom	0	0	
Runaways	0	0	
Trespass	3	2	
All Other Offenses	98	13	
Total Group "B"	181	21	