AGENCY 2010 CRIME REPORT

COTTONWOOD POLICE DEPARTMENT

Population: County: 1,039 Idaho

Offense Overview

 Offense total 	25
% change from 2009	-7.4
• # of cleared offenses	9
 Percent cleared 	36.0

• Group "A" Crime Rate per 100,000 population 2406.2

 Summary based reporting crime rate per 100,000 population is calculated for other state crime comparisons only.

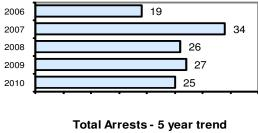
Arrest Overview

 Arrest total 	17
% change from 2009	-43.3
 Adult arrest total 	12
 Juvenile arrest total 	5

Arrest Rate per 100,000 population 1636.2

		nses		ests
Group "A" Offenses	# Reported	# Cleared	Adult	Juvenile
Murder	0	0	0	0
Negligent Manslaughter	0	0	0	0
Forcible Rape	1	0	0	0
Robbery	0	0	0	0
Aggravated Assault	1	1	0	0
Burglary	4	0	0	0
Larceny	2	1	1	0
Motor Vehicle Theft	0	0	0	0
Arson	0	0	0	0
Simple Assault	5	0	0	0
Intimidation	2	2	0	0
Bribery	0	0	0	0
Counterfeiting/Forgery	0	0	0	0
Vandalism	3	0	1	0
Drug/Narcotics	2	2	1	0
Drug Equipment	1	1	0	0
Embezzlement	0	0	0	0
Extortion/Blackmail	0	0	0	0
Fraud	0	0	0	0
Gambling	0	0	0	0
Kidnapping	0	0	0	0
Pornography	1	1	0	0
Prostitution	0	0	0	0
Forcible Sodomy	0	0	0	0
Sexual Assault w/Object	0	0	0	0
Forcible Fondling	1	0	0	0
Incest	0	0	0	0
Statutory Rape	1	1	1	0
Stolen Property	1	0	0	0
Weapon Law Violation	0	0	0	0
Total Group "A"	25	9	4	0

Total Offenses - 5 year trend



	Total Arrests - 5 year trend
2006	20
2007	9
2008	32
2009	30
2010	17
7	

	Arrests	
Group "B" Arrests	Adult	Juvenile
Bad Checks	0	0
Curfew/Vagrancy	0	0
Disorderly Conduct	0	0
DUI	1	0
Drunkenness	0	0
Family Offense-nonviolent	3	0
Liquor Law Violation	0	5
Peeping Tom	0	0
Runaways	0	0
Trespass	0	0
All Other Offenses	4	0
Total Group "B"	8	5

Agency/County Information

page 164

AGENCY 2010 CRIME REPORT

GRANGEVILLE POLICE DEPARTMENT

Population: County:

3,099 Idaho

Offense Overview

Offense total	202
% change from 2009	-21.1
# of cleared offenses	79
Percent cleared	39.1

- Group "A" Crime Rate per 100,000 population 6518.2
- Summary based reporting crime rate per 100,000 population is calculated for other state crime comparisons only. 2484.7

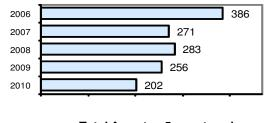
Arrest Overview

 Arrest total 	204
% change from 2009	-23.9
 Adult arrest total 	165
 Juvenile arrest total 	39

 Arrest Rate per 100,000 population 6582.8

	00	enses	Arre	ests
Group "A" Offenses	# Reported	# Cleared	Adult	Juvenile
Murder	0	0	0	0
Negligent Manslaughter	0	0	0	0
Forcible Rape	1	0	0	0
Robbery	0	0	0	0
Aggravated Assault	2	0	0	0
Burglary	14	1	1	0
Larceny	58	13	9	3
Motor Vehicle Theft	2	2	0	0
Arson	0	0	0	0
Simple Assault	61	48	20	9
Intimidation	1	1	0	0
Bribery	0	0	0	0
Counterfeiting/Forgery	6	1	0	0
Vandalism	36	6	4	0
Drug/Narcotics	3	2	2	0
Drug Equipment	7	5	4	0
Embezzlement	0	0	1	0
Extortion/Blackmail	0	0	0	0
Fraud	10	0	0	0
Gambling	0	0	0	0
Kidnapping	0	0	0	0
Pornography	0	0	0	0
Prostitution	0	0	0	0
Forcible Sodomy	0	0	0	0
Sexual Assault w/Object	0	0	0	0
Forcible Fondling	0	0	0	0
Incest	0	0	0	0
Statutory Rape	0	0	0	0
Stolen Property	0	0	1	0
Weapon Law Violation	1	0	0	0
Total Group "A"	202	79	42	12

Total Offenses - 5 year trend



Total Arrests - 5 year trend			
2006	450		
2007	362		
2008	317		
2009	268		
2010	204		

	Arrests	
Group "B" Arrests	Adult	Juvenile
Bad Checks	20	0
Curfew/Vagrancy	0	0
Disorderly Conduct	11	2
DUI	7	0
Drunkenness	0	0
Family Offense-nonviolent	0	0
Liquor Law Violation	13	10
Peeping Tom	0	0
Runaways	0	0
Trespass	6	3
All Other Offenses	66	12
Total Group "B"	123	27

Agency/County Information

page 165

<u>AGENCY 2010 CRIME REPORT</u>

IDAHO COUNTY SHERIFF

Population: 11,261 County: Idaho

Offense	Overview	
 Offens 	e total	

258 3.2 • % change from 2009 • # of cleared offenses 145 Percent cleared 56.2

• Group "A" Crime Rate per 100,000 population 2291.1

 Summary based reporting crime rate per 100,000 population is calculated for other state crime comparisons only. 905.8

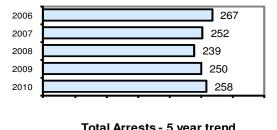
Arrest Overview

 Arrest total 	345
% change from 2009	5.5
 Adult arrest total 	314
 Juvenile arrest total 	31

 Arrest Rate per 100,000 population 3063.7

	Offenses		Arrests	
Group "A" Offenses	# Reported	# Cleared	Adult	Juvenile
Murder	0	0	0	0
Negligent Manslaughter	0	0	0	0
Forcible Rape	2	1	0	0
Robbery	0	0	0	0
Aggravated Assault	6	6	7	0
Burglary	19	3	4	1
Larceny	67	14	7	1
Motor Vehicle Theft	7	2	4	0
Arson	1	0	0	0
Simple Assault	49	48	34	5
Intimidation	2	1	1	0
Bribery	0	0	0	0
Counterfeiting/Forgery	1	1	1	0
Vandalism	38	11	3	1
Drug/Narcotics	25	25	23	1
Drug Equipment	24	24	9	1
Embezzlement	1	1	1	0
Extortion/Blackmail	0	0	0	0
Fraud	8	1	1	0
Gambling	0	0	0	0
Kidnapping	0	0	0	0
Pornography	2	2	2	0
Prostitution	0	0	0	0
Forcible Sodomy	0	0	0	0
Sexual Assault w/Object	0	0	0	0
Forcible Fondling	4	3	2	0
Incest	0	0	0	0
Statutory Rape	0	0	0	0
Stolen Property	1	1	1	1
Weapon Law Violation	1	1	1	0
Total Group "A"	258	145	101	11

Total Offenses - 5 year trend



2006 375 2007 345 2008 385 2009 327 2010 345	Total Arrests - 3 year trend			
2008 385 2009 327	2006	375		
2009 327	2007	345		
	2008	385		
2010 345	2009	327		
	2010	345		

	Arrests	
Group "B" Arrests	Adult	Juvenile
Bad Checks	0	0
Curfew/Vagrancy	0	0
Disorderly Conduct	15	0
DUI	57	1
Drunkenness	0	0
Family Offense-nonviolent	2	0
Liquor Law Violation	35	7
Peeping Tom	0	0
Runaways	0	0
Trespass	5	0
All Other Offenses	99	12
Total Group "B"	213	20

Agency/County Information

page 166

AGENCY 2010 CRIME REPORT

IDAHO COUNTY TOTAL

Population: 15,399 County: Idaho

Offense Overview	
 Offense total 	485
% change from 2009	-9.0
# of cleared offenses	233
 Percent cleared 	48.0

• Group "A" Crime Rate per 100,000 population 3149.6

· Summary based reporting crime rate per 100,000 population is calculated for other state crime comparisons only. 1214.4

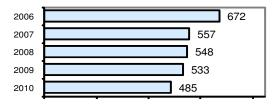
Arrest Overview

 Arrest total 	566
% change from 2009	-9.4
 Adult arrest total 	491
 Juvenile arrest total 	75

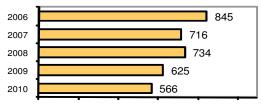
 Arrest Rate per 100,000 population 3675.6

	Offenses		Arrests	
Group "A" Offenses	# Reported	# Cleared	Adult	Juvenile
Murder	0	0	0	0
Negligent Manslaughter	0	0	0	0
Forcible Rape	4	1	0	0
Robbery	0	0	0	0
Aggravated Assault	9	7	7	0
Burglary	37	4	5	1
Larceny	127	28	17	4
Motor Vehicle Theft	9	4	4	0
Arson	1	0	0	0
Simple Assault	115	96	54	14
Intimidation	5	4	1	0
Bribery	0	0	0	0
Counterfeiting/Forgery	7	2	1	0
Vandalism	77	17	8	1
Drug/Narcotics	30	29	26	1
Drug Equipment	32	30	13	1
Embezzlement	1	1	2	0
Extortion/Blackmail	0	0	0	0
Fraud	18	1	1	0
Gambling	0	0	0	0
Kidnapping	0	0	0	0
Pornography	3	3	2	0
Prostitution	0	0	0	0
Forcible Sodomy	0	0	0	0
Sexual Assault w/Object	0	0	0	0
Forcible Fondling	5	3	2	0
Incest	0	0	0	0
Statutory Rape	1	1	1	0
Stolen Property	2	1	2	1
Weapon Law Violation	2	1	1	0
Total Group "A"	485	233	147	23

Total Offenses - 5 year trend



Total Arrests - 5 year trend



	Arrests		
Group "B" Arrests	Adult	Juvenile	
Bad Checks	20	0	
Curfew/Vagrancy	0	0	
Disorderly Conduct	26	2	
DUI	65	1	
Drunkenness	0	0	
Family Offense-nonviolent	5	0	
Liquor Law Violation	48	22	
Peeping Tom	0	0	
Runaways	0	0	
Trespass	11	3	
All Other Offenses	169	24	
Total Group "B"	344	52	