## AGENCY 2010 CRIME REPORT

## **MOSCOW POLICE DEPARTMENT**

Population: County:

24,550 Latah

#### Offense Overview

<ul> <li>Offense total</li> </ul>	1,121
<ul><li>% change from 2009</li></ul>	-3.8
<ul><li># of cleared offenses</li></ul>	401
<ul> <li>Percent cleared</li> </ul>	35.8

- Group "A" Crime Rate per 100,000 population 4566.2
- Summary based reporting crime rate per 100,000 population is calculated for other state crime comparisons only. 2378.8

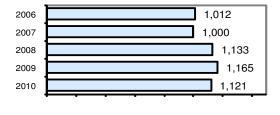
#### **Arrest Overview**

<ul> <li>Arrest total</li> </ul>	815
<ul><li>% change from 2009</li></ul>	-6.6
<ul> <li>Adult arrest total</li> </ul>	751
<ul> <li>Juvenile arrest total</li> </ul>	64

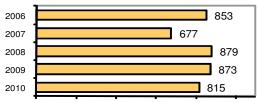
Arrest Rate per 100,000 population 3319.8

	Offe	enses		ests
Group "A" Offenses	# Reported	# Cleared	Adult	Juvenile
Murder	0	0	0	0
Negligent Manslaughter	0	0	0	0
Forcible Rape	5	2	0	0
Robbery	2	2	1	0
Aggravated Assault	13	9	7	0
Burglary	81	17	14	8
Larceny	459	86	71	16
Motor Vehicle Theft	19	2	0	1
Arson	5	4	1	3
Simple Assault	122	104	69	5
Intimidation	4	4	2	0
Bribery	1	0	0	0
Counterfeiting/Forgery	5	3	1	0
Vandalism	213	24	12	2
Drug/Narcotics	72	66	59	3
Drug Equipment	69	66	32	1
Embezzlement	0	0	0	0
Extortion/Blackmail	1	1	1	0
Fraud	39	3	2	0
Gambling	0	0	0	0
Kidnapping	0	0	0	0
Pornography	1	1	2	0
Prostitution	0	0	0	0
Forcible Sodomy	1	1	0	0
Sexual Assault w/Object	0	0	0	0
Forcible Fondling	1	0	0	1
Incest	0	0	0	0
Statutory Rape	1	1	1	0
Stolen Property	1	1	0	0
Weapon Law Violation	6	4	2	0
Total Group "A"	1,121	401	277	40

### Total Offenses - 5 year trend



### Total Arrests - 5 year trend



	Arrests	
Group "B" Arrests	Adult	Juvenile
Bad Checks	1	0
Curfew/Vagrancy	0	0
Disorderly Conduct	33	0
DUI	96	2
Drunkenness	0	0
Family Offense-nonviolent	3	0
Liquor Law Violation	239	15
Peeping Tom	0	0
Runaways	0	2
Trespass	17	0
All Other Offenses	85	5
Total Group "B"	474	24

page 180

### AGENCY 2010 CRIME REPORT

# LATAH COUNTY SHERIFF

Population: 13,671 County: Latah

~~~	_	
Offense		rview

Offense total
% change from 2009
# of cleared offenses
Percent cleared
33.1

• Group "A" Crime Rate per 100,000 population 3511.1

 Summary based reporting crime rate per 100,000 population is calculated for other state crime comparisons only.
 1280.1


#### **Arrest Overview**

Arrest total 309
% change from 2009
Adult arrest total 286
Juvenile arrest total 23

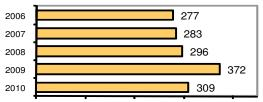
Arrest Rate per 100,000 population 2260.3

	Offenses		Arre	ests
Group "A" Offenses	# Reported	# Cleared	Adult	Juvenile
Murder	0	0	0	0
Negligent Manslaughter	0	0	0	0
Forcible Rape	7	2	2	0
Robbery	0	0	0	0
Aggravated Assault	17	12	6	0
Burglary	60	4	1	2
Larceny	78	7	3	0
Motor Vehicle Theft	11	2	0	2
Arson	2	0	0	0
Simple Assault	146	72	22	4
Intimidation	1	0	0	0
Bribery	0	0	0	0
Counterfeiting/Forgery	2	0	0	0
Vandalism	64	8	2	0
Drug/Narcotics	31	25	13	2
Drug Equipment	25	23	9	0
Embezzlement	0	0	0	0
Extortion/Blackmail	0	0	0	0
Fraud	18	2	0	1
Gambling	0	0	0	0
Kidnapping	0	0	0	0
Pornography	0	0	0	0
Prostitution	0	0	0	0
Forcible Sodomy	0	0	0	0
Sexual Assault w/Object	0	0	0	0
Forcible Fondling	8	0	0	0
Incest	0	0	0	0
Statutory Rape	1	1	1	0
Stolen Property	3	0	0	0
Weapon Law Violation	6	1	1	0
Total Group "A"	480	159	60	11

#### Total Offenses - 5 year trend



### Total Arrests - 5 year trend



	Arrests		
Group "B" Arrests	Adult	Juvenile	
Bad Checks	2	0	
Curfew/Vagrancy	0	0	
Disorderly Conduct	0	0	
DUI	87	1	
Drunkenness	2	0	
Family Offense-nonviolent	0	0	
Liquor Law Violation	41	4	
Peeping Tom	0	0	
Runaways	0	1	
Trespass	2	0	
All Other Offenses	92	6	
Total Group "B"	226	12	

# AGENCY 2010 CRIME REPORT

## LATAH COUNTY TOTAL

Population: 38,221 County: Latah

Offense Overview	
<ul> <li>Offense total</li> </ul>	1,601
<ul><li>% change from 2009</li></ul>	-5.9
<ul><li># of cleared offenses</li></ul>	560
<ul> <li>Percent cleared</li> </ul>	35.0

• Group "A" Crime Rate per 100,000 population 4188.8

 Summary based reporting crime rate per 100,000 population is calculated for other state crime comparisons only.


#### **Arrest Overview**

Arrest total 1,124
% change from 2009 -9.7
Adult arrest total 1,037
Juvenile arrest total 87

Arrest Rate per 100,000 population 2940.8

	Offenses		Arre	ests
Group "A" Offenses	# Reported	# Cleared	Adult	Juvenile
Murder	0	0	0	0
Negligent Manslaughter	0	0	0	0
Forcible Rape	12	4	2	0
Robbery	2	2	1	0
Aggravated Assault	30	21	13	0
Burglary	141	21	15	10
Larceny	537	93	74	16
Motor Vehicle Theft	30	4	0	3
Arson	7	4	1	3
Simple Assault	268	176	91	9
Intimidation	5	4	2	0
Bribery	1	0	0	0
Counterfeiting/Forgery	7	3	1	0
Vandalism	277	32	14	2
Drug/Narcotics	103	91	72	5
Drug Equipment	94	89	41	1
Embezzlement	0	0	0	0
Extortion/Blackmail	1	1	1	0
Fraud	57	5	2	1
Gambling	0	0	0	0
Kidnapping	0	0	0	0
Pornography	1	1	2	0
Prostitution	0	0	0	0
Forcible Sodomy	1	1	0	0
Sexual Assault w/Object	0	0	0	0
Forcible Fondling	9	0	0	1
Incest	0	0	0	0
Statutory Rape	2	2	2	0
Stolen Property	4	1	0	0
Weapon Law Violation	12	5	3	0
Total Group "A"	1,601	560	337	51

### Total Offenses - 5 year trend



	Total Arrests - 5 year trend
2006	1,130
2007	960
2008	1,175
2009	1,245
2010	1,124
	• • • • • • • • • • • • • • • • • • • •

	Arrests	
Group "B" Arrests	Adult	Juvenile
Bad Checks	3	0
Curfew/Vagrancy	0	0
Disorderly Conduct	33	0
DUI	183	3
Drunkenness	2	0
Family Offense-nonviolent	3	0
Liquor Law Violation	280	19
Peeping Tom	0	0
Runaways	0	3
Trespass	19	0
All Other Offenses	177	11
Total Group "B"	700	36

Agency/County Information

page 182