<u>AGENCY 2010 CRIME REPORT</u>

SALMON POLICE DEPARTMENT

Population: County: 3,120 Lemhi

Offense Overview

 Offense total 	122
% change from 2009	56.4
# of cleared offenses	32
 Percent cleared 	26.2

- Group "A" Crime Rate per 100,000 population 3910.3
- Summary based reporting crime rate per 100,000 population is calculated for other state crime comparisons only.

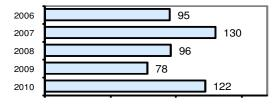
Arrest Overview

 Arrest total 	72
% change from 2009	14.3
 Adult arrest total 	72
 Juvenile arrest total 	0

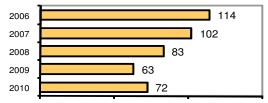
Arrest Rate per 100,000 population 2307.7

		nses	Arre	ests
Group "A" Offenses	# Reported	# Cleared	Adult	Juvenile
Murder	0	0	0	0
Negligent Manslaughter	0	0	0	0
Forcible Rape	0	0	0	0
Robbery	0	0	0	0
Aggravated Assault	10	9	8	0
Burglary	12	1	1	0
Larceny	35	0	0	0
Motor Vehicle Theft	3	1	2	0
Arson	0	0	0	0
Simple Assault	17	10	10	0
Intimidation	7	2	1	0
Bribery	0	0	0	0
Counterfeiting/Forgery	1	1	2	0
Vandalism	29	3	0	0
Drug/Narcotics	4	4	3	0
Drug Equipment	0	0	0	0
Embezzlement	0	0	0	0
Extortion/Blackmail	0	0	0	0
Fraud	3	1	1	0
Gambling	0	0	0	0
Kidnapping	0	0	0	0
Pornography	0	0	0	0
Prostitution	0	0	0	0
Forcible Sodomy	0	0	0	0
Sexual Assault w/Object	0	0	0	0
Forcible Fondling	0	0	0	0
Incest	0	0	0	0
Statutory Rape	0	0	0	0
Stolen Property	0	0	0	0
Weapon Law Violation	1	0	0	0
Total Group "A"	122	32	28	0

Total Offenses - 5 year trend



Total Arrests - 5 year trend



	Arrests	
Group "B" Arrests	Adult Juvenile	
Bad Checks	0	0
Curfew/Vagrancy	0	0
Disorderly Conduct	1	0
DUI	20	0
Drunkenness	0	0
Family Offense-nonviolent	0	0
Liquor Law Violation	1	0
Peeping Tom	0	0
Runaways	0	0
Trespass	0	0
All Other Offenses	22	0
Total Group "B"	44	0

AGENCY 2010 CRIME REPORT

LEMHI COUNTY SHERIFF

Population: 4,773 County: Lemhi

Offense Overview

Offense total	81
% change from 2009	131.4
• # of cleared offenses	24
 Percent cleared 	29.6

- Group "A" Crime Rate per 100,000 population 1697.0
- Summary based reporting crime rate per 100,000 population is calculated for other state crime comparisons only.

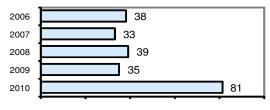
Arrest Overview

 Arrest total 	42
% change from 2009	13.5
 Adult arrest total 	39
 Juvenile arrest total 	3

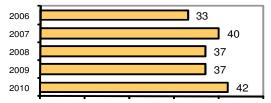
Arrest Rate per 100,000 population 879.9

		enses		ests
Group "A" Offenses	# Reported	# Cleared	Adult	Juvenile
Murder	0	0	0	0
Negligent Manslaughter	0	0	0	0
Forcible Rape	1	0	0	0
Robbery	0	0	0	0
Aggravated Assault	4	4	5	0
Burglary	8	1	1	0
Larceny	25	2	1	0
Motor Vehicle Theft	4	1	0	1
Arson	1	1	0	0
Simple Assault	11	9	6	0
Intimidation	1	1	1	0
Bribery	0	0	0	0
Counterfeiting/Forgery	1	0	0	0
Vandalism	18	1	0	2
Drug/Narcotics	4	3	3	0
Drug Equipment	0	0	0	0
Embezzlement	0	0	0	0
Extortion/Blackmail	0	0	0	0
Fraud	2	0	0	0
Gambling	0	0	0	0
Kidnapping	0	0	0	0
Pornography	0	0	0	0
Prostitution	0	0	0	0
Forcible Sodomy	0	0	0	0
Sexual Assault w/Object	0	0	0	0
Forcible Fondling	0	0	0	0
Incest	0	0	0	0
Statutory Rape	0	0	0	0
Stolen Property	1	1	1	0
Weapon Law Violation	0	0	0	0
Total Group "A"	81	24	18	3

Total Offenses - 5 year trend



Total Arrests - 5 year trend



,		
	Arrests	
Group "B" Arrests	Adult	Juvenile
Bad Checks	0	0
Curfew/Vagrancy	0	0
Disorderly Conduct	1	0
DUI	13	0
Drunkenness	0	0
Family Offense-nonviolent	0	0
Liquor Law Violation	1	0
Peeping Tom	0	0
Runaways	0	0
Trespass	0	0
All Other Offenses	6	0
Total Group "B"	21	0

page 184

AGENCY 2010 CRIME REPORT

LEMHI COUNTY TOTAL

Population: 7,893 County: Lemhi

Offense Overview

 Offense total 	203
% change from 2009	79.6
• # of cleared offenses	56
 Percent cleared 	27.6

- Group "A" Crime Rate per 100,000 population 2571.9
- Summary based reporting crime rate per 100,000 population is calculated for other state crime comparisons only.

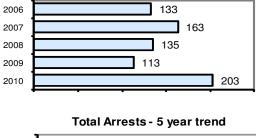
Arrest Overview

 Arrest total 	114
% change from 2009	14.0
 Adult arrest total 	111
 Juvenile arrest total 	3

Arrest Rate per 100,000 population 1444.3

	Offenses		Arre	
Group "A" Offenses	# Reported	# Cleared	Adult	Juvenile
Murder	0	0	0	0
Negligent Manslaughter	0	0	0	0
Forcible Rape	1	0	0	0
Robbery	0	0	0	0
Aggravated Assault	14	13	13	0
Burglary	20	2	2	0
Larceny	60	2	1	0
Motor Vehicle Theft	7	2	2	1
Arson	1	1	0	0
Simple Assault	28	19	16	0
Intimidation	8	3	2	0
Bribery	0	0	0	0
Counterfeiting/Forgery	2	1	2	0
Vandalism	47	4	0	2
Drug/Narcotics	8	7	6	0
Drug Equipment	0	0	0	0
Embezzlement	0	0	0	0
Extortion/Blackmail	0	0	0	0
Fraud	5	1	1	0
Gambling	0	0	0	0
Kidnapping	0	0	0	0
Pornography	0	0	0	0
Prostitution	0	0	0	0
Forcible Sodomy	0	0	0	0
Sexual Assault w/Object	0	0	0	0
Forcible Fondling	0	0	0	0
Incest	0	0	0	0
Statutory Rape	0	0	0	0
Stolen Property	1	1	1	0
Weapon Law Violation	1	0	0	0
Total Group "A"	203	56	46	3

Total Offenses -5 year trend



	rotal Arrests o year trend
2006	147
2007	142
2008	120
2009	100
2010	114

	Arrests	
Group "B" Arrests	Adult	Juvenile
Bad Checks	0	0
Curfew/Vagrancy	0	0
Disorderly Conduct	2	0
DUI	33	0
Drunkenness	0	0
Family Offense-nonviolent	0	0
Liquor Law Violation	2	0
Peeping Tom	0	0
Runaways	0	0
Trespass	0	0
All Other Offenses	28	0
Total Group "B"	65	0

Agency/County Information

page 185