AGENCY 2010 CRIME REPORT

KAMIAH MARSHAL

Population: 1,123 County: Lewis

| Offense | Overview |
|---------|----------|
| | |

Offense total 38
% change from 2009 -40.6
of cleared offenses 20
Percent cleared 52.6

• Group "A" Crime Rate per 100,000 population 3383.8

 Summary based reporting crime rate per 100,000 population is calculated for other state crime comparisons only. 1246.7

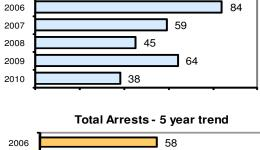
Arrest Overview

Arrest total
% change from 2009
Adult arrest total
Juvenile arrest total
6

Arrest Rate per 100,000 population 4007.1

| | Offenses | | Offenses Arrests | |
|-------------------------|------------|-----------|------------------|----------|
| Group "A" Offenses | # Reported | # Cleared | Adult | Juvenile |
| Murder | 0 | 0 | 0 | 0 |
| Negligent Manslaughter | 0 | 0 | 0 | 0 |
| Forcible Rape | 0 | 0 | 0 | 0 |
| Robbery | 0 | 0 | 0 | 0 |
| Aggravated Assault | 2 | 2 | 1 | 1 |
| Burglary | 1 | 0 | 0 | 0 |
| Larceny | 11 | 4 | 3 | 1 |
| Motor Vehicle Theft | 0 | 0 | 0 | 0 |
| Arson | 0 | 0 | 0 | 0 |
| Simple Assault | 15 | 10 | 6 | 4 |
| Intimidation | 0 | 0 | 0 | 0 |
| Bribery | 0 | 0 | 0 | 0 |
| Counterfeiting/Forgery | 1 | 1 | 1 | 0 |
| Vandalism | 5 | 1 | 1 | 0 |
| Drug/Narcotics | 1 | 1 | 1 | 0 |
| Drug Equipment | 0 | 0 | 0 | 0 |
| Embezzlement | 0 | 0 | 0 | 0 |
| Extortion/Blackmail | 0 | 0 | 0 | 0 |
| Fraud | 1 | 0 | 0 | 0 |
| Gambling | 0 | 0 | 0 | 0 |
| Kidnapping | 0 | 0 | 0 | 0 |
| Pornography | 0 | 0 | 0 | 0 |
| Prostitution | 0 | 0 | 0 | 0 |
| Forcible Sodomy | 0 | 0 | 0 | 0 |
| Sexual Assault w/Object | 0 | 0 | 0 | 0 |
| Forcible Fondling | 0 | 0 | 0 | 0 |
| Incest | 0 | 0 | 0 | 0 |
| Statutory Rape | 1 | 1 | 0 | 0 |
| Stolen Property | 0 | 0 | 0 | 0 |
| Weapon Law Violation | 0 | 0 | 0 | 0 |
| Total Group "A" | 38 | 20 | 13 | 6 |

Total Offenses - 5 year trend



| 2006 | 58 |
|------|----|
| 2007 | 94 |
| 2008 | 45 |
| 2009 | 60 |
| 2010 | 45 |
| | |

| | Arrests | | |
|---------------------------|---------|----------|--|
| Group "B" Arrests | Adult | Juvenile | |
| Bad Checks | 0 | 0 | |
| Curfew/Vagrancy | 0 | 0 | |
| Disorderly Conduct | 2 | 0 | |
| DUI | 10 | 0 | |
| Drunkenness | 0 | 0 | |
| Family Offense-nonviolent | 0 | 0 | |
| Liquor Law Violation | 11 | 0 | |
| Peeping Tom | 0 | 0 | |
| Runaways | 0 | 0 | |
| Trespass | 2 | 0 | |
| All Other Offenses | 1 | 0 | |
| Total Group "B" | 26 | 0 | |

Agency/County Information

page 186

AGENCY 2010 CRIME REPORT

LEWIS COUNTY SHERIFF

Population: 2,597 County: Lewis

Offense Overview

| Offense total | 99 |
|---|-------|
| % change from 2009 | -39.3 |
| # of cleared offenses | 57 |
| Percent cleared | 57.6 |

- Group "A" Crime Rate per 100,000 population 3812.1
- Summary based reporting crime rate per 100,000 population is calculated for other state crime comparisons only.
 1732.8

Arrest Overview

| Arrest total | 63 |
|---|-----|
| % change from 2009 | 5.0 |
| Adult arrest total | 55 |
| Juvenile arrest total | 8 |

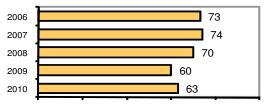
Arrest Rate per 100,000 population 2425.9

| | Offenses | | Arre | ests |
|-------------------------|------------|-----------|-------|----------|
| Group "A" Offenses | # Reported | # Cleared | Adult | Juvenile |
| Murder | 0 | 0 | 0 | 0 |
| Negligent Manslaughter | 0 | 0 | 0 | 0 |
| Forcible Rape | 0 | 0 | 0 | 0 |
| Robbery | 0 | 0 | 0 | 0 |
| Aggravated Assault | 5 | 5 | 0 | 1 |
| Burglary | 13 | 4 | 3 | 0 |
| Larceny | 25 | 7 | 0 | 0 |
| Motor Vehicle Theft | 1 | 1 | 0 | 0 |
| Arson | 1 | 0 | 0 | 0 |
| Simple Assault | 19 | 19 | 6 | 2 |
| Intimidation | 2 | 2 | 0 | 0 |
| Bribery | 0 | 0 | 0 | 0 |
| Counterfeiting/Forgery | 0 | 0 | 0 | 0 |
| Vandalism | 16 | 5 | 2 | 0 |
| Drug/Narcotics | 3 | 3 | 2 | 0 |
| Drug Equipment | 7 | 7 | 5 | 0 |
| Embezzlement | 0 | 0 | 0 | 0 |
| Extortion/Blackmail | 0 | 0 | 0 | 0 |
| Fraud | 2 | 0 | 0 | 0 |
| Gambling | 0 | 0 | 0 | 0 |
| Kidnapping | 0 | 0 | 0 | 0 |
| Pornography | 0 | 0 | 0 | 0 |
| Prostitution | 0 | 0 | 0 | 0 |
| Forcible Sodomy | 0 | 0 | 0 | 0 |
| Sexual Assault w/Object | 0 | 0 | 0 | 0 |
| Forcible Fondling | 4 | 3 | 1 | 0 |
| Incest | 0 | 0 | 0 | 0 |
| Statutory Rape | 0 | 0 | 0 | 0 |
| Stolen Property | 0 | 0 | 0 | 0 |
| Weapon Law Violation | 1 | 1 | 1 | 0 |
| Total Group "A" | 99 | 57 | 20 | 3 |

Total Offenses - 5 year trend



Total Arrests - 5 year trend



| | Arrests | | |
|---------------------------|---------|----------|--|
| Group "B" Arrests | Adult | Juvenile | |
| Bad Checks | 0 | 0 | |
| Curfew/Vagrancy | 0 | 0 | |
| Disorderly Conduct | 1 | 0 | |
| DUI | 14 | 0 | |
| Drunkenness | 0 | 0 | |
| Family Offense-nonviolent | 0 | 0 | |
| Liquor Law Violation | 3 | 0 | |
| Peeping Tom | 0 | 0 | |
| Runaways | 0 | 0 | |
| Trespass | 3 | 3 | |
| All Other Offenses | 14 | 2 | |
| Total Group "B" | 35 | 5 | |

page 187

AGENCY 2010 CRIME REPORT

LEWIS COUNTY TOTAL

Population: 3,720 County: Lewis

| _ | | | _ | | | |
|-----|-----|-----|---|------|------------|---|
| Oil | tΔr | ıse | O | rvi. | ΔM | • |
| | | | | | | |

Offense total 137
% change from 2009 -39.6
of cleared offenses 77
Percent cleared 56.2

• Group "A" Crime Rate per 100,000 population 3682.8

 Summary based reporting crime rate per 100,000 population is calculated for other state crime comparisons only.

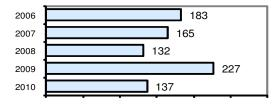
Arrest Overview

| Arrest total | 132 |
|---|------|
| % change from 2009 | 10.0 |
| Adult arrest total | 94 |
| Juvenile arrest total | 38 |

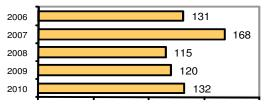
Arrest Rate per 100,000 population 3548.4

| | Offenses | | Arre | ests |
|-------------------------|------------|-----------|-------|----------|
| Group "A" Offenses | # Reported | # Cleared | Adult | Juvenile |
| Murder | 0 | 0 | 0 | 0 |
| Negligent Manslaughter | 0 | 0 | 0 | 0 |
| Forcible Rape | 0 | 0 | 0 | 0 |
| Robbery | 0 | 0 | 0 | 0 |
| Aggravated Assault | 7 | 7 | 1 | 1 |
| Burglary | 14 | 4 | 3 | 3 |
| Larceny | 36 | 11 | 3 | 3 |
| Motor Vehicle Theft | 1 | 1 | 0 | 0 |
| Arson | 1 | 0 | 0 | 0 |
| Simple Assault | 34 | 29 | 12 | 12 |
| Intimidation | 2 | 2 | 0 | 0 |
| Bribery | 0 | 0 | 0 | 0 |
| Counterfeiting/Forgery | 1 | 1 | 1 | 1 |
| Vandalism | 21 | 6 | 3 | 3 |
| Drug/Narcotics | 4 | 4 | 3 | 3 |
| Drug Equipment | 7 | 7 | 5 | 5 |
| Embezzlement | 0 | 0 | 0 | 0 |
| Extortion/Blackmail | 0 | 0 | 0 | 0 |
| Fraud | 3 | 0 | 0 | 0 |
| Gambling | 0 | 0 | 0 | 0 |
| Kidnapping | 0 | 0 | 0 | 0 |
| Pornography | 0 | 0 | 0 | 0 |
| Prostitution | 0 | 0 | 0 | 0 |
| Forcible Sodomy | 0 | 0 | 0 | 0 |
| Sexual Assault w/Object | 0 | 0 | 0 | 0 |
| Forcible Fondling | 4 | 3 | 1 | 1 |
| Incest | 0 | 0 | 0 | 0 |
| Statutory Rape | 1 | 1 | 0 | 0 |
| Stolen Property | 0 | 0 | 0 | 0 |
| Weapon Law Violation | 1 | 1 | 1 | 1 |
| Total Group "A" | 137 | 77 | 33 | 33 |

Total Offenses - 5 year trend



Total Arrests - 5 year trend



| | Arrests | | |
|---------------------------|---------|----------|--|
| Group "B" Arrests | Adult | Juvenile | |
| Bad Checks | 0 | 0 | |
| Curfew/Vagrancy | 0 | 0 | |
| Disorderly Conduct | 3 | 0 | |
| DUI | 24 | 0 | |
| Drunkenness | 0 | 0 | |
| Family Offense-nonviolent | 0 | 0 | |
| Liquor Law Violation | 14 | 0 | |
| Peeping Tom | 0 | 0 | |
| Runaways | 0 | 0 | |
| Trespass | 5 | 3 | |
| All Other Offenses | 15 | 2 | |
| Total Group "B" | 61 | 5 | |

Agency/County Information

page 188