AGENCY 2010 CRIME REPORT

HOMEDALE POLICE DEPARTMENT

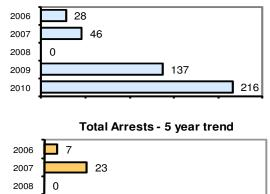
Population: 2,525

Owyhee

County:

			Offenses		Arrests	
		Group "A" Offenses	# Reported	# Cleared	Adult	Juvenile
		Murder	0	0	0	(
Offense Overview		Negligent Manslaughter	0	0	0	(
 Offense total 	216	Forcible Rape	0	0	0	(
 % change from 2009 	57.7	Robbery	1	0	0	(
 # of cleared offenses 	43	Aggravated Assault	4	0	0	(
 Percent cleared 	19.9	Burglary	29	1	0	
		Larceny	84	6	5	2
 Group "A" Crime Rate 		Motor Vehicle Theft	9	0	0	(
per 100,000 population	8554.5	Arson	0	0	0	(
		Simple Assault	38	18	12	(
• Summary based reporting	ng	Intimidation	0	0	0	(
crime rate per 100,000		Bribery	0	0	0	
population is calculated		Counterfeiting/Forgery	0	0	0	
for other state crime		Vandalism	24	0	0	
comparisons only.	5029.7	Drug/Narcotics	3	3	5	(
		Drug Equipment	13	12	10	(
		Embezzlement	0	0	0	(
		Extortion/Blackmail	0	0	0	(
Arrest Overview		Fraud	5	1	0	
 Arrest total 	103	Gambling	0	0	0	(
 % change from 2009 	8.4	Kidnapping	0	0	0	
 Adult arrest total 	96	Pornography	0	0	0	
 Juvenile arrest total 	7	Prostitution	0	0	0	(
		Forcible Sodomy	0	0	0	
 Arrest Rate per 		Sexual Assault w/Object	0	0	0	(
100,000 population	4079.2	Forcible Fondling	0	0	0	(
		Incest	0	0	0	(
		Statutory Rape	0	0	0	(
		Stolen Property	4	1	1	(
		Weapon Law Violation	2	1	1	(
		Total Group "A"	216	43	34	;

Total Offenses - 5 year trend



Agency/County Information

2009

2010

	Arrests		
Group "B" Arrests	Adult	Juvenile	
Bad Checks	0	0	
Curfew/Vagrancy	0	0	
Disorderly Conduct	0	0	
DUI	31	0	
Drunkenness	0	0	
Family Offense-nonviolent	0	0	
Liquor Law Violation	12	2	
Peeping Tom	0	0	
Runaways	0	0	
Trespass	0	0	
All Other Offenses	19	2	
Total Group "B"	62	4	

95

103

2010 Crime In Idaho

AGENCY 2010 CRIME REPORT

OWYHEE COUNTY SHERIFF

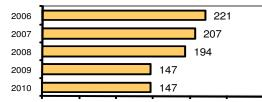
Population: 8,707 County: Owyhee

			Offenses		Arrests	
		Group "A" Offenses	# Reported	# Cleared	Adult	Juvenile
		Murder	0	0	0	0
Offense Overview		Negligent Manslaughter	0	0	0	0
 Offense total 	313	Forcible Rape	4	0	0	0
 % change from 2009 	28.3	Robbery	0	0	0	0
 # of cleared offenses 	89	Aggravated Assault	9	7	4	0
 Percent cleared 	28.4	Burglary	28	1	0	0
		Larceny	105	24	7	2
 Group "A" Crime Rate 		Motor Vehicle Theft	11	2	0	0
per 100,000 population	3594.8	Arson	1	0	0	0
		Simple Assault	47	22	14	1
 Summary based reporting 	ıg	Intimidation	0	0	0	0
crime rate per 100,000		Bribery	0	0	0	0
population is calculated		Counterfeiting/Forgery	1	0	0	0
for other state crime		Vandalism	62	7	2	0
comparisons only.	1814.6	Drug/Narcotics	16	14	19	0
		Drug Equipment	12	11	2	1
		Embezzlement	0	0	0	0
		Extortion/Blackmail	0	0	0	0
Arrest Overview		Fraud	16	0	0	0
 Arrest total 	147	Gambling	0	0	0	0
 % change from 2009 	0.0	Kidnapping	0	0	0	0
 Adult arrest total 	132	Pornography	0	0	0	0
 Juvenile arrest total 	15	Prostitution	0	0	0	0
		Forcible Sodomy	0	0	0	0
 Arrest Rate per 		Sexual Assault w/Object	0	0	0	0
100,000 population	1688.3	Forcible Fondling	0	0	0	0
		Incest	0	0	0	0
		Statutory Rape	0	0	0	0
		Stolen Property	0	0	0	0
		Weapon Law Violation	1	1	1	0
		Total Group "A"	313	89	49	4

Total Offenses - 5 year trend



Total Arrests - 5 year trend



Agency/County Information

	Arrests		
Group "B" Arrests	Adult	Juvenile	
Bad Checks	0	0	
Curfew/Vagrancy	0	0	
Disorderly Conduct	0	0	
DUI	26	0	
Drunkenness	0	0	
Family Offense-nonviolent	0	0	
Liquor Law Violation	13	9	
Peeping Tom	0	0	
Runaways	0	0	
Trespass	2	0	
All Other Offenses	42	2	
Total Group "B"	83	11	

2010 Crime In Idaho

AGENCY 2010 CRIME REPORT

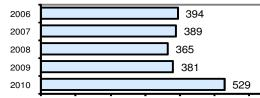
OWYHEE COUNTY TOTAL

Population: County:

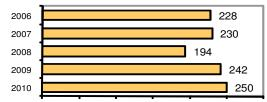
11,232 Owyhee

			Offenses		Arrests	
		Group "A" Offenses	# Reported	# Cleared	Adult	Juvenile
		Murder	0	0	0	0
Offense Overview		Negligent Manslaughter	0	0	0	0
 Offense total 	529	Forcible Rape	4	0	0	0
 % change from 2009 	38.8	Robbery	1	0	0	0
 # of cleared offenses 	132	Aggravated Assault	13	7	4	0
 Percent cleared 	25.0	Burglary	57	2	0	1
		Larceny	189	30	12	4
 Group "A" Crime Rate 		Motor Vehicle Theft	20	2	0	0
per 100,000 population	4709.8	Arson	1	0	0	0
		Simple Assault	85	40	26	1
 Summary based reportir 	ng	Intimidation	0	0	0	0
crime rate per 100,000		Bribery	0	0	0	0
population is calculated		Counterfeiting/Forgery	1	0	0	0
for other state crime		Vandalism	86	7	2	0
comparisons only.	2537.4	Drug/Narcotics	19	17	24	0
		Drug Equipment	25	23	12	1
		Embezzlement	0	0	0	0
		Extortion/Blackmail	0	0	0	0
Arrest Overview		Fraud	21	1	0	0
 Arrest total 	250	Gambling	0	0	0	0
 % change from 2009 	3.3	Kidnapping	0	0	0	0
 Adult arrest total 	228	Pornography	0	0	0	0
 Juvenile arrest total 	22	Prostitution	0	0	0	0
		Forcible Sodomy	0	0	0	0
 Arrest Rate per 		Sexual Assault w/Object	0	0	0	0
100,000 population	2225.8	Forcible Fondling	0	0	0	0
		Incest	0	0	0	0
		Statutory Rape	0	0	0	0
		Stolen Property	4	1	1	0
		Weapon Law Violation	3	2	2	0
		Total Group "A"	529	132	83	7

Total Offenses - 5 year trend



Total Arrests - 5 year trend



Agency/County Information

	Arrests		
Group "B" Arrests	Adult	Juvenile	
Bad Checks	0	0	
Curfew/Vagrancy	0	0	
Disorderly Conduct	0	0	
DUI	57	0	
Drunkenness	0	0	
Family Offense-nonviolent	0	0	
Liquor Law Violation	25	11	
Peeping Tom	0	0	
Runaways	0	0	
Trespass	2	0	
All Other Offenses	61	4	
Total Group "B"	145	15	