AGENCY 2010 CRIME REPORT

FRUITLAND POLICE DEPARTMENT

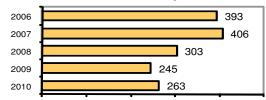
Population: 4,853 County: Payette

			Offe	enses	Arre	ests
		Group "A" Offenses	# Reported	# Cleared	Adult	Juvenile
		Murder	0	0	0	0
Offense Overview		Negligent Manslaughter	0	0	0	0
 Offense total 	283	Forcible Rape	1	1	1	0
 % change from 2009 	2.2	Robbery	0	0	0	0
 # of cleared offenses 	119	Aggravated Assault	8	5	4	0
 Percent cleared 	42.0	Burglary	21	2	1	1
		Larceny	75	15	7	2
 Group "A" Crime Rate 		Motor Vehicle Theft	5	3	2	0
per 100,000 population	5831.4	Arson	0	0	0	0
		Simple Assault	73	46	32	3
 Summary based reportir 	ng	Intimidation	1	1	1	0
crime rate per 100,000		Bribery	0	0	0	0
population is calculated		Counterfeiting/Forgery	6	3	3	0
for other state crime		Vandalism	25	3	1	0
comparisons only.	2266.6	Drug/Narcotics	17	16	11	4
		Drug Equipment	14	13	2	0
		Embezzlement	0	0	0	0
		Extortion/Blackmail	1	0	0	0
Arrest Overview		Fraud	17	3	1	0
 Arrest total 	263	Gambling	0	0	0	0
 % change from 2009 	7.3	Kidnapping	0	0	0	0
 Adult arrest total 	228	Pornography	0	0	0	0
 Juvenile arrest total 	35	Prostitution	0	0	0	0
		Forcible Sodomy	0	0	0	0
 Arrest Rate per 		Sexual Assault w/Object		0	0	0
100,000 population	5419.3	Forcible Fondling	11	4	1	0
		Incest	0	0	0	0
		Statutory Rape	1	0	0	0
		Stolen Property	4	2	2	0
		Weapon Law Violation	3	2	1	0
		Total Group "A"	283	119	70	10

Total Offenses - 5 year trend



Total Arrests - 5 year trend



Agency/County	Information
---------------	-------------

	Arrests		
Group "B" Arrests	Adult	Juvenile	
Bad Checks	0	0	
Curfew/Vagrancy	1	2	
Disorderly Conduct	3	1	
DUI	43	0	
Drunkenness	4	0	
Family Offense-nonviolent	2	0	
Liquor Law Violation	28	15	
Peeping Tom	0	0	
Runaways	0	0	
Trespass	1	0	
All Other Offenses	76	7	
Total Group "B"	158	25	

page 204

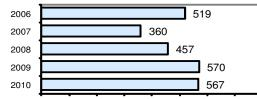
AGENCY 2010 CRIME REPORT

PAYETTE DEPARTMENT OF PUBLIC SAFETY

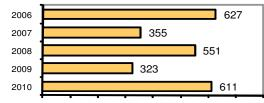
Population: 7,688 County: Payette

			Offe	enses	Arre	ests
		Group "A" Offenses	# Reported	# Cleared	Adult	Juvenile
		Murder	0	0	0	0
Offense Overview		Negligent Manslaughter	0	0	0	0
 Offense total 	567	Forcible Rape	7	4	1	0
 % change from 2009 	-0.5	Robbery	0	0	0	0
 # of cleared offenses 	249	Aggravated Assault	30	23	9	4
 Percent cleared 	43.9	Burglary	66	11	9	8
		Larceny	150	21	10	5
 Group "A" Crime Rate 		Motor Vehicle Theft	2	0	0	0
per 100,000 population	7375.1	Arson	2	1	0	0
		Simple Assault	51	35	14	7
 Summary based reportin 	g	Intimidation	1	0	0	0
crime rate per 100,000		Bribery	0	0	0	0
population is calculated		Counterfeiting/Forgery	8	3	0	0
for other state crime		Vandalism	75	9	4	5
comparisons only.	3342.9	Drug/Narcotics	64	61	56	10
		Drug Equipment	69	64	19	11
		Embezzlement	0	0	0	0
		Extortion/Blackmail	0	0	0	0
Arrest Overview		Fraud	16	5	1	0
 Arrest total 	611	Gambling	0	0	0	0
 % change from 2009 	89.2	Kidnapping	4	2	1	0
 Adult arrest total 	521	Pornography	0	0	0	0
 Juvenile arrest total 	90	Prostitution	0	0	0	0
		Forcible Sodomy	0	0	0	0
 Arrest Rate per 		Sexual Assault w/Object	0	0	0	0
100,000 population	7947.5	Forcible Fondling	4	0	0	0
		Incest	2	0	0	0
		Statutory Rape	5	1	0	0
		Stolen Property	3	1	0	0
		Weapon Law Violation	8	8	2	0
		Total Group "A"	567	249	126	50

Total Offenses - 5 year trend



Total Arrests - 5 year trend



Agency/County Information

	Arrests		
Group "B" Arrests	Adult	Juvenile	
Bad Checks	0	0	
Curfew/Vagrancy	0	0	
Disorderly Conduct	0	0	
DUI	41	1	
Drunkenness	2	0	
Family Offense-nonviolent	24	1	
Liquor Law Violation	62	14	
Peeping Tom	0	0	
Runaways	0	7	
Trespass	0	0	
All Other Offenses	266	17	
Total Group "B"	395	40	

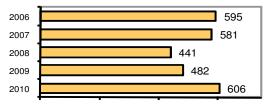
AGENCY 2010 CRIME REPORT						
	_					
				Popul	ation:	10,725
ΡΑΥΕΤΤΕ Ο	COUN	TY SHERIF	F	Cou		Payette
					-	-
				nses		ests
		Group "A" Offenses Murder	# Reported	# Cleared	Adult	Juvenile
Offense Overview			0	0	0	0
Offense total	369	Negligent Manslaughter	0	J. J	1	Ũ
	369 17.5	Forcible Rape	4	3		0 0
 % change from 2009 # of cleared offenses 	-	Robbery	10	17	1	0
 # of cleared offenses Percent cleared 	255 69.1	Aggravated Assault Burglary	18 37		11 2	3
Percent cleared	69.1	Larceny	62	4 15	5	3 7
 Group "A" Crime Rate 		Motor Vehicle Theft	7	3	2	1
per 100,000 population	3440.6	Arson	0	0	0	0
	3440.0	Simple Assault	56	52	35	3
 Summary based reportin 	a	Intimidation	4	32	1	1
crime rate per 100,000	9	Bribery	4	0	0 0	0
population is calculated		Counterfeiting/Forgery	1	1	1	0
for other state crime		Vandalism	17	8	2	1
comparisons only.	1202.8	Drug/Narcotics	79	77	84	2
compansons only.	1202.0	Drug Equipment	56	55	9	2
		Embezzlement	0	0	0	0
		Extortion/Blackmail	0	0	0	0
Arrest Overview		Fraud	13	3	2	0
Arrest total	606	Gambling	0	0	0	0
 % change from 2009 	25.7	Kidnapping	1	1	1	0
Adult arrest total	566	Pornography	0	O	, o	Ő
 Juvenile arrest total 	40	Prostitution	1	1	Ő	Ő
		Forcible Sodomy	0	0	0	0
 Arrest Rate per 		Sexual Assault w/Object	-	0	0	0
100,000 population	5650.3	Forcible Fondling	6	6	1	1
		Incest	0	0	0	0
		Statutory Rape	1	1	0	0
		Stolen Property	3	2	1	0
		Weapon Law Violation	2	2	0	0
		Total Group "A"	360	255	150	20

Total Group "A"

Total Offenses - 5 year trend



Total Arrests - 5 year trend



Agency/County Information

	Arrests		
Group "B" Arrests	Adult	Juvenile	
Bad Checks	2	0	
Curfew/Vagrancy	0	0	
Disorderly Conduct	1	0	
DUI	65	1	
Drunkenness	0	0	
Family Offense-nonviolent	0	0	
Liquor Law Violation	27	12	
Peeping Tom	0	0	
Runaways	0	0	
Trespass	12	1	
All Other Offenses	300	6	
Total Group "B"	407	20	

255

369

159

20

2010 Crime In Idaho

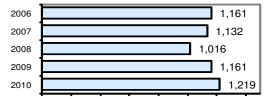
AGENCY	2010	CRIME	REPORT

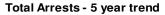
PAYETTE	COUNTY TOTAL
---------	---------------------

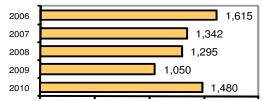
Population: 23,266 County: Payette

					-	
			Offenses		Arre	ests
		Group "A" Offenses	# Reported	# Cleared	Adult	Juvenile
		Murder	0	0	0	0
Offense Overview		Negligent Manslaughter	0	0	0	0
 Offense total 	1,219	Forcible Rape	12	8	3	0
 % change from 2009 	5.0	Robbery	1	1	1	0
 # of cleared offenses 	623	Aggravated Assault	56	45	24	4
 Percent cleared 	51.1	Burglary	124	17	12	12
		Larceny	287	51	22	14
 Group "A" Crime Rate 		Motor Vehicle Theft	14	6	4	1
per 100,000 population	5239.4	Arson	2	1	0	0
		Simple Assault	180	133	81	13
 Summary based reportir 	ng	Intimidation	6	4	2	1
crime rate per 100,000		Bribery	0	0	0	0
population is calculated		Counterfeiting/Forgery	15	7	4	0
for other state crime		Vandalism	117	20	7	6
comparisons only.	2131.9	Drug/Narcotics	160	154	151	16
		Drug Equipment	139	132	30	12
		Embezzlement	0	0	0	0
		Extortion/Blackmail	1	0	0	0
Arrest Overview		Fraud	46	11	4	0
 Arrest total 	1,480	Gambling	0	0	0	0
 % change from 2009 	41.0	Kidnapping	5	3	2	0
 Adult arrest total 	1,315	Pornography	0	0	0	0
 Juvenile arrest total 	165	Prostitution	1	1	0	0
		Forcible Sodomy	0	0	0	0
 Arrest Rate per 		Sexual Assault w/Object	0	0	0	0
100,000 population	6361.2	Forcible Fondling	21	10	2	1
		Incest	2	0	0	0
		Statutory Rape	7	2	0	0
		Stolen Property	10	5	3	0
		Weapon Law Violation	13	12	3	0
		Total Group "A"	1,219	623	355	80

Total Offenses - 5 year trend







Agency/County Information

	Arrests		
Group "B" Arrests	Adult	Juvenile	
Bad Checks	2	0	
Curfew/Vagrancy	1	2	
Disorderly Conduct	4	1	
DUI	149	2	
Drunkenness	6	0	
Family Offense-nonviolent	26	1	
Liquor Law Violation	117	41	
Peeping Tom	0	0	
Runaways	0	7	
Trespass	13	1	
All Other Offenses	642	30	
Total Group "B"	960	85	

2010 Crime In Idaho