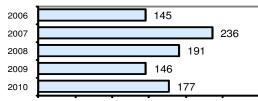
**KELLOGG POLICE DEPARTMENT** 

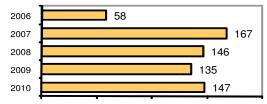
Population: 2,146 County: Shoshone

|  |        |                         | Offe       | enses     | Arre  | ests     |
|--|--------|-------------------------|------------|-----------|-------|----------|
|  |        | Group "A" Offenses      | # Reported | # Cleared | Adult | Juvenile |
|  |        | Murder                  | 0          | 0         | 0     | 0        |
| Offense Overview                           |        | Negligent Manslaughter  | 0          | 0         | 0     | 0        |
| <ul> <li>Offense total</li> </ul>          | 177    | Forcible Rape           | 1          | 1         | 2     | 0        |
| <ul> <li>% change from 2009</li> </ul>     | 21.2   | Robbery                 | 0          | 0         | 0     | 0        |
| <ul> <li># of cleared offenses</li> </ul>  | 85     | Aggravated Assault      | 8          | 6         | 3     | 0        |
| <ul> <li>Percent cleared</li> </ul>        | 48.0   | Burglary                | 19         | 2         | 1     | 1        |
|  |        | Larceny                 | 43         | 6         | 4     | 3        |
| <ul> <li>Group "A" Crime Rate</li> </ul>   |        | Motor Vehicle Theft     | 4          | 0         | 0     | 0        |
| per 100,000 population                     | 8247.9 | Arson                   | 1          | 1         | 0     | 0        |
|  |        | Simple Assault          | 38         | 32        | 21    | 1        |
| <ul> <li>Summary based reportir</li> </ul> | ıg     | Intimidation            | 6          | 6         | 5     | 0        |
| crime rate per 100,000                     |        | Bribery                 | 0          | 0         | 0     | 0        |
| population is calculated                   |        | Counterfeiting/Forgery  | 0          | 0         | 0     | 0        |
| for other state crime                      |        | Vandalism               | 25         | 7         | 5     | 1        |
| comparisons only.                          | 3541.5 | Drug/Narcotics          | 13         | 12        | 7     | 0        |
|  |        | Drug Equipment          | 10         | 8         | 3     | 0        |
|  |        | Embezzlement            | 0          | 0         | 0     | 0        |
|  |        | Extortion/Blackmail     | 0          | 0         | 0     | 0        |
| Arrest Overview                            |        | Fraud                   | 3          | 0         | 0     | 0        |
| <ul> <li>Arrest total</li> </ul>           | 147    | Gambling                | 0          | 0         | 0     | 0        |
| <ul> <li>% change from 2009</li> </ul>     | 8.9    | Kidnapping              | 0          | 0         | 0     | 0        |
| <ul> <li>Adult arrest total</li> </ul>     | 125    | Pornography             | 0          | 0         | 0     | 0        |
| <ul> <li>Juvenile arrest total</li> </ul>  | 22     | Prostitution            | 0          | 0         | 0     | 0        |
|  |        | Forcible Sodomy         | 0          | 0         | 0     | 0        |
| <ul> <li>Arrest Rate per</li> </ul>        |        | Sexual Assault w/Object |            | 0         | 0     | 0        |
| 100,000 population                         | 6850.0 | Forcible Fondling       | 5          | 3         | 3     | 0        |
|  |        | Incest                  | 0          | 0         | 0     | 0        |
|  |        | Statutory Rape          | 1          | 1         | 1     | 0        |
|  |        | Stolen Property         | 0          | 0         | 0     | 0        |
|  |        | Weapon Law Violation    | 0          | 0         | 0     | 0        |
|  |        | Total Group "A"         | 177        | 85        | 55    | 6        |

#### Total Offenses - 5 year trend



Total Arrests - 5 year trend



Agency/County Information

|                           | Arrests |          |  |
|---------------------------|---------|----------|--|
| Group "B" Arrests         | Adult   | Juvenile |  |
| Bad Checks                | 0       | 0        |  |
| Curfew/Vagrancy           | 0       | 1        |  |
| Disorderly Conduct        | 9       | 0        |  |
| DUI                       | 15      | 0        |  |
| Drunkenness               | 3       | 1        |  |
| Family Offense-nonviolent | 0       | 1        |  |
| Liquor Law Violation      | 7       | 9        |  |
| Peeping Tom               | 0       | 0        |  |
| Runaways                  | 0       | 1        |  |
| Trespass                  | 4       | 3        |  |
| All Other Offenses        | 32      | 0        |  |
| Total Group "B"           | 70      | 16       |  |

**OSBURN POLICE DEPARTMENT** 

Population: 1,341 County: Shoshone

|  |        |                         |            | nses      |       | ests     |
|--|--------|-------------------------|------------|-----------|-------|----------|
|  |        | Group "A" Offenses      | # Reported | # Cleared | Adult | Juvenile |
|  |        | Murder                  | 0          | 0         | 0     | 0        |
| Offense Overview                           |        | Negligent Manslaughter  | 0          | 0         | 0     | 0        |
| <ul> <li>Offense total</li> </ul>          | 45     | Forcible Rape           | 0          | 0         | 0     | 0        |
| <ul> <li>% change from 2009</li> </ul>     | -6.3   | Robbery                 | 0          | 0         | 0     | 0        |
| <ul> <li># of cleared offenses</li> </ul>  | 20     | Aggravated Assault      | 2          | 0         | 0     | 0        |
| <ul> <li>Percent cleared</li> </ul>        | 44.4   | Burglary                | 7          | 3         | 4     | 0        |
|  |        | Larceny                 | 11         | 4         | 0     | 2        |
| <ul> <li>Group "A" Crime Rate</li> </ul>   |        | Motor Vehicle Theft     | 0          | 0         | 0     | 0        |
| per 100,000 population                     | 3355.7 | Arson                   | 0          | 0         | 0     | 0        |
|  |        | Simple Assault          | 6          | 2         | 2     | 0        |
| <ul> <li>Summary based reportin</li> </ul> | g      | Intimidation            | 8          | 5         | 1     | 0        |
| crime rate per 100,000                     |        | Bribery                 | 0          | 0         | 0     | 0        |
| population is calculated                   |        | Counterfeiting/Forgery  | 0          | 0         | 0     | 0        |
| for other state crime                      |        | Vandalism               | 8          | 4         | 2     | 2        |
| comparisons only.                          | 1491.4 | Drug/Narcotics          | 0          | 0         | 0     | 0        |
|  |        | Drug Equipment          | 2          | 2         | 1     | 0        |
|  |        | Embezzlement            | 0          | 0         | 0     | 0        |
|  |        | Extortion/Blackmail     | 0          | 0         | 0     | 0        |
| Arrest Overview                            |        | Fraud                   | 1          | 0         | 0     | 0        |
| <ul> <li>Arrest total</li> </ul>           | 28     | Gambling                | 0          | 0         | 0     | 0        |
| <ul> <li>% change from 2009</li> </ul>     | 47.4   | Kidnapping              | 0          | 0         | 0     | 0        |
| <ul> <li>Adult arrest total</li> </ul>     | 22     | Pornography             | 0          | 0         | 0     | 0        |
| <ul> <li>Juvenile arrest total</li> </ul>  | 6      | Prostitution            | 0          | 0         | 0     | 0        |
|  |        | Forcible Sodomy         | 0          | 0         | 0     | 0        |
| <ul> <li>Arrest Rate per</li> </ul>        |        | Sexual Assault w/Object | 0          | 0         | 0     | 0        |
| 100,000 population                         | 2088.0 | Forcible Fondling       | 0          | 0         | 0     | 0        |
|  |        | Incest                  | 0          | 0         | 0     | 0        |
|  |        | Statutory Rape          | 0          | 0         | 0     | 0        |
|  |        | Stolen Property         | 0          | 0         | 0     | 0        |
|  |        | Weapon Law Violation    | 0          | 0         | 0     | 0        |
|  |        | Total Group "A"         | 45         | 20        | 10    | 4        |

#### Total Offenses - 5 year trend



Total Arrests - 5 year trend



Agency/County Information

|                           | Arrests |          |  |
|---------------------------|---------|----------|--|
| Group "B" Arrests         | Adult   | Juvenile |  |
| Bad Checks                | 0       | 0        |  |
| Curfew/Vagrancy           | 0       | 0        |  |
| Disorderly Conduct        | 0       | 0        |  |
| DUI                       | 3       | 0        |  |
| Drunkenness               | 0       | 0        |  |
| Family Offense-nonviolent | 0       | 0        |  |
| Liquor Law Violation      | 6       | 0        |  |
| Peeping Tom               | 0       | 0        |  |
| Runaways                  | 0       | 0        |  |
| Trespass                  | 0       | 0        |  |
| All Other Offenses        | 3       | 2        |  |
| Total Group "B"           | 12      | 2        |  |

**PINEHURST POLICE DEPARTMENT** 

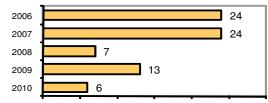
Population: 1,541 County: Shoshone

|  |        |                         |            | nses      |       | ests     |
|--|--------|-------------------------|------------|-----------|-------|----------|
|  |        | Group "A" Offenses      | # Reported | # Cleared | Adult | Juvenile |
|  |        | Murder                  | 0          | 0         | 0     | 0        |
| Offense Overview                           |        | Negligent Manslaughter  | 0          | 0         | 0     | 0        |
| <ul> <li>Offense total</li> </ul>          | 34     | Forcible Rape           | 0          | 0         | 0     | 0        |
| <ul> <li>% change from 2009</li> </ul>     | -2.9   | Robbery                 | 0          | 0         | 0     | 0        |
| <ul> <li># of cleared offenses</li> </ul>  | 5      | Aggravated Assault      | 0          | 0         | 0     | 0        |
| <ul> <li>Percent cleared</li> </ul>        | 14.7   | Burglary                | 7          | 1         | 1     | 0        |
|  |        | Larceny                 | 14         | 1         | 1     | 0        |
| <ul> <li>Group "A" Crime Rate</li> </ul>   |        | Motor Vehicle Theft     | 2          | 1         | 0     | 0        |
| per 100,000 population                     | 2206.4 | Arson                   | 0          | 0         | 0     | 0        |
|  |        | Simple Assault          | 1          | 0         | 0     | 0        |
| <ul> <li>Summary based reportir</li> </ul> | ng     | Intimidation            | 0          | 0         | 0     | 0        |
| crime rate per 100,000                     |        | Bribery                 | 0          | 0         | 0     | 0        |
| population is calculated                   |        | Counterfeiting/Forgery  | 0          | 0         | 0     | 0        |
| for other state crime                      |        | Vandalism               | 8          | 1         | 0     | 0        |
| comparisons only.                          | 1492.5 | Drug/Narcotics          | 0          | 0         | 0     | 0        |
|  |        | Drug Equipment          | 1          | 1         | 1     | 0        |
|  |        | Embezzlement            | 0          | 0         | 0     | 0        |
|  |        | Extortion/Blackmail     | 0          | 0         | 0     | 0        |
| Arrest Overview                            |        | Fraud                   | 1          | 0         | 0     | 0        |
| <ul> <li>Arrest total</li> </ul>           | 6      | Gambling                | 0          | 0         | 0     | 0        |
| <ul> <li>% change from 2009</li> </ul>     | -53.8  | Kidnapping              | 0          | 0         | 0     | 0        |
| <ul> <li>Adult arrest total</li> </ul>     | 6      | Pornography             | 0          | 0         | 0     | 0        |
| <ul> <li>Juvenile arrest total</li> </ul>  | 0      | Prostitution            | 0          | 0         | 0     | 0        |
|  |        | Forcible Sodomy         | 0          | 0         | 0     | 0        |
| <ul> <li>Arrest Rate per</li> </ul>        |        | Sexual Assault w/Object | 0          | 0         | 0     | 0        |
| 100,000 population                         | 389.4  | Forcible Fondling       | 0          | 0         | 0     | 0        |
|  |        | Incest                  | 0          | 0         | 0     | 0        |
|  |        | Statutory Rape          | 0          | 0         | 0     | 0        |
|  |        | Stolen Property         | 0          | 0         | 0     | 0        |
|  |        | Weapon Law Violation    | 0          | 0         | 0     | 0        |
|  |        | Total Group "A"         | 34         | 5         | 3     | 0        |

### Total Offenses - 5 year trend

| 2006 | 53      |
|------|---------|
| 2007 | 32      |
| 2008 | 33      |
| 2009 | 35      |
| 2010 | 34      |
| •    | • • • • |

#### Total Arrests - 5 year trend



Agency/County Information

|                           | Arrests |          |  |
|---------------------------|---------|----------|--|
| Group "B" Arrests         | Adult   | Juvenile |  |
| Bad Checks                | 0       | 0        |  |
| Curfew/Vagrancy           | 0       | 0        |  |
| Disorderly Conduct        | 0       | 0        |  |
| DUI                       | 1       | 0        |  |
| Drunkenness               | 0       | 0        |  |
| Family Offense-nonviolent | 0       | 0        |  |
| Liquor Law Violation      | 1       | 0        |  |
| Peeping Tom               | 0       | 0        |  |
| Runaways                  | 0       | 0        |  |
| Trespass                  | 1       | 0        |  |
| All Other Offenses        | 0       | 0        |  |
| Total Group "B"           | 3       | 0        |  |

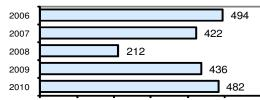
2010 Crime In Idaho

## SHOSHONE COUNTY SHERIFF

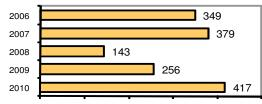
Population: 7,479 County: Shoshone

|  |        |                         | Offenses Arr |           |       | ests     |
|--|--------|-------------------------|--------------|-----------|-------|----------|
|  |        | Group "A" Offenses      | # Reported   | # Cleared | Adult | Juvenile |
|  |        | Murder                  | 0            | 0         | 0     | 0        |
| Offense Overview                           |        | Negligent Manslaughter  | 0            | 0         | 0     | 0        |
| <ul> <li>Offense total</li> </ul>          | 482    | Forcible Rape           | 9            | 4         | 1     | 0        |
| <ul> <li>% change from 2009</li> </ul>     | 10.6   | Robbery                 | 0            | 0         | 0     | 0        |
| <ul> <li># of cleared offenses</li> </ul>  | 229    | Aggravated Assault      | 25           | 15        | 8     | 0        |
| <ul> <li>Percent cleared</li> </ul>        | 47.5   | Burglary                | 50           | 16        | 40    | 1        |
|  |        | Larceny                 | 111          | 20        | 13    | 0        |
| <ul> <li>Group "A" Crime Rate</li> </ul>   |        | Motor Vehicle Theft     | 9            | 4         | 3     | 0        |
| per 100,000 population                     | 6444.7 | Arson                   | 0            | 0         | 0     | 0        |
|  |        | Simple Assault          | 82           | 65        | 41    | 1        |
| <ul> <li>Summary based reportin</li> </ul> | g      | Intimidation            | 4            | 2         | 0     | 0        |
| crime rate per 100,000                     |        | Bribery                 | 0            | 0         | 0     | 0        |
| population is calculated                   |        | Counterfeiting/Forgery  | 5            | 1         | 1     | 0        |
| for other state crime                      |        | Vandalism               | 58           | 10        | 7     | 0        |
| comparisons only.                          | 2727.6 | Drug/Narcotics          | 50           | 44        | 43    | 0        |
|  |        | Drug Equipment          | 49           | 41        | 12    | 0        |
|  |        | Embezzlement            | 0            | 0         | 0     | 0        |
|  |        | Extortion/Blackmail     | 0            | 0         | 0     | 0        |
| Arrest Overview                            |        | Fraud                   | 13           | 1         | 0     | 0        |
| <ul> <li>Arrest total</li> </ul>           | 417    | Gambling                | 0            | 0         | 0     | 0        |
| <ul> <li>% change from 2009</li> </ul>     | 62.9   | Kidnapping              | 0            | 0         | 0     | 0        |
| <ul> <li>Adult arrest total</li> </ul>     | 377    | Pornography             | 2            | 0         | 0     | 0        |
| <ul> <li>Juvenile arrest total</li> </ul>  | 40     | Prostitution            | 0            | 0         | 0     | 0        |
|  |        | Forcible Sodomy         | 0            | 0         | 0     | 0        |
| <ul> <li>Arrest Rate per</li> </ul>        |        | Sexual Assault w/Object | 0            | 0         | 0     | 0        |
| 100,000 population                         | 5575.6 | Forcible Fondling       | 6            | 1         | 1     | 0        |
|  |        | Incest                  | 0            | 0         | 0     | 0        |
|  |        | Statutory Rape          | 2            | 1         | 1     | 0        |
|  |        | Stolen Property         | 3            | 2         | 2     | 0        |
|  |        | Weapon Law Violation    | 4            | 2         | 0     | 0        |
|  |        | Total Group "A"         | 482          | 229       | 173   | 2        |

#### Total Offenses - 5 year trend



Total Arrests - 5 year trend



Agency/County Information

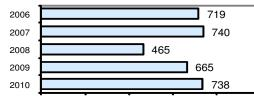
|                           | Arrests |          |  |
|---------------------------|---------|----------|--|
| Group "B" Arrests         | Adult   | Juvenile |  |
| Bad Checks                | 1       | 0        |  |
| Curfew/Vagrancy           | 0       | 0        |  |
| Disorderly Conduct        | 15      | 0        |  |
| DUI                       | 79      | 3        |  |
| Drunkenness               | 3       | 0        |  |
| Family Offense-nonviolent | 0       | 0        |  |
| Liquor Law Violation      | 48      | 28       |  |
| Peeping Tom               | 0       | 0        |  |
| Runaways                  | 0       | 1        |  |
| Trespass                  | 8       | 0        |  |
| All Other Offenses        | 50      | 6        |  |
| Total Group "B"           | 204     | 38       |  |

Population: 12,507

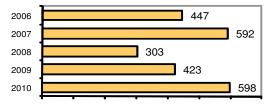
| SHOSHON                                     | FCO              | UNTY TOTA               | T          | Cou       | unt <i>r</i> S | Shoshone |
|---|------------------|-------------------------|------------|-----------|----------------|----------|
|   | Offenses         |                         |            | -         |                |          |
|   |                  | 0                       |            |           |                | ests     |
|   |                  | Group "A" Offenses      | # Reported | # Cleared | Adult          | Juvenile |
|   |                  | Murder                  | 0          | 0         | 0              | 0        |
| Offense Overview                            |                  | Negligent Manslaughter  | 0          | 0         | 0              | 0        |
| <ul> <li>Offense total</li> </ul>           | 738              | Forcible Rape           | 10         | 5         | 3              | 0        |
| <ul> <li>% change from 2009</li> </ul>      | 11.0             | Robbery                 | 0          | 0         | 0              | 0        |
| <ul> <li># of cleared offenses</li> </ul>   | 339              | Aggravated Assault      | 35         | 21        | 11             | 0        |
| <ul> <li>Percent cleared</li> </ul>         | 45.9             | Burglary                | 83         | 22        | 46             | 2        |
|   |                  | Larceny                 | 179        | 31        | 18             | 5        |
| <ul> <li>Group "A" Crime Rate</li> </ul>    |                  | Motor Vehicle Theft     | 15         | 5         | 3              | 0        |
| per 100,000 population                      | 5900.7           | Arson                   | 1          | 1         | 0              | 0        |
|   |                  | Simple Assault          | 127        | 99        | 64             | 2        |
| <ul> <li>Summary based reporting</li> </ul> | ng               | Intimidation            | 18         | 13        | 6              | 0        |
| crime rate per 100,000                      | •                | Bribery                 | 0          | 0         | 0              | 0        |
| population is calculated                    |                  | Counterfeiting/Forgery  | 5          | 1         | 1              | 0        |
| for other state crime                       |                  | Vandalism               | 99         | 22        | 14             | 3        |
| comparisons only.                           | 2582.6           | Drug/Narcotics          | 63         | 56        | 50             | 0        |
| , ,   |                  | Drug Equipment          | 62         | 52        | 17             | 0        |
|   |                  | Embezzlement            | 0          | o         | 0              | 0        |
|   |                  | Extortion/Blackmail     | 0          | o         | 0              | 0        |
| Arrest Overview                             |                  | Fraud                   | 18         | 1         | 0              | 0        |
| Arrest total                                | 598              | Gambling                | 0          | 0         | 0              | 0        |
| <ul> <li>% change from 2009</li> </ul>      | 41.4             | Kidnapping              | 0          | 0         | 0              | 0        |
| Adult arrest total                          | 530              | Pornography             | 2          | ő         | Ő              | 0        |
| <ul> <li>Juvenile arrest total</li> </ul>   | 68               | Prostitution            | ō          | 0<br>0    | 0              | 0        |
|   | 00               | Forcible Sodomy         | Ő          | 0<br>0    | 0              | 0        |
| <ul> <li>Arrest Rate per</li> </ul>         |                  | Sexual Assault w/Object | -          | 0         | 0              | 0        |
| 100,000 population                          | 4781.3           | Forcible Fondling       | 11         | 4         | 4              | 0        |
|   | -+ <i>1</i> 01.0 | Incest                  | 0          | 4         | -<br>-<br>-    | 0        |
|   |                  | Statutory Rape          | 3          | 2         | 2              | 0        |
|   |                  | Stolen Property         | 3          | 2         | 2              | 0        |
|   |                  | Weapon Law Violation    | 3          | 2         | 2              | 0        |
|   |                  |                         | 4          | 2         | 0              | 0        |

Total Group "A"

#### Total Offenses - 5 year trend



Total Arrests - 5 year trend



Agency/County Information

|                           | Arrests |          |  |
|---------------------------|---------|----------|--|
| Group "B" Arrests         | Adult   | Juvenile |  |
| Bad Checks                | 1       | 0        |  |
| Curfew/Vagrancy           | 0       | 1        |  |
| Disorderly Conduct        | 24      | 0        |  |
| DUI                       | 98      | 3        |  |
| Drunkenness               | 6       | 1        |  |
| Family Offense-nonviolent | 0       | 1        |  |
| Liquor Law Violation      | 62      | 37       |  |
| Peeping Tom               | 0       | 0        |  |
| Runaways                  | 0       | 2        |  |
| Trespass                  | 13      | 3        |  |
| All Other Offenses        | 85      | 8        |  |
| Total Group "B"           | 289     | 56       |  |

339

738

241

12