

Statewide Arrests

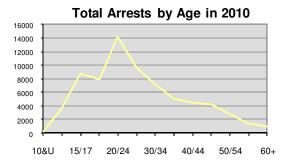
Total Arrests

Reported Arrests	70,531
Change from 2009	-5.4%
Rate per 100,000*	4537.9

The term "arrest" is defined as a physical arrest, citation or served summons. This data represents the number of persons arrested, not on charges lodged; therefore, each reporting jurisdiction submits one set of arrest data for each person per single apprehension. One set of arrest data will clear single or multiple offenses in the same incident and/or multiple incidents. Arrests on warrants issued by another jurisdiction are reported by the originating agency, not the arresting agency.

All persons arrested for the commission of a Group "A" or Group "B" crime are included in this count. Group "B" crime, which is only reported on the arrest level, encompasses offenses which are not under the Group "A" category. Excluded from this count are any traffic related arrests, with the exception of DUI, Hit and Run (of a person), and Vehicular Manslaughter.

34.9% of the weapons in arrestees possession when apprehended were firearms; 13.0% of those firearms were automatic.



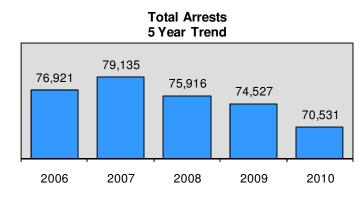
31.4% of total arrestees were between 18 and 24 years of age.

10.6% decrease in violent crime arrests.

13.0% decrease in DUI arrests.

Type of Arrest 28,517 On-View (without warrant) 20,223 Taken into Custody (based on a warrant)

21,791 Cited or Summons to Court



* Adjusted population base: 1,554,255.

Statewide Arrest Profile

Group "A" Arrests

	2010	% Adult	% Juvenile	Rate per 100,000	2009	Percent
Group "A" Arrests	Reporting	Arrests	Arrests	Population*	Reporting	Change
Murder	14	100.0%	0.0%	0.9	16	-12.5%
Negligent Manslaughter	2	100.0%	0.0%	0.1	4	-50.0%
Forcible Sex Offenses:						
Forcible Rape	114	80.7%	19.3%	7.3	121	-5.8%
Forcible Sodomy	12	50.0%	50.0%	0.8	30	-60.0%
Sexual Assault with Object	14	57.1%	42.9%	0.9	16	-12.5%
Forcible Fondling	236	63.1%	36.9%	15.2	229	3.1%
Aggravated Assault	1,178	88.9%	11.1%	75.8	1,319	-10.7%
Simple Assault	5,608	80.3%	19.7%	360.8	5,680	-1.3%
Intimidation	304	86.8%	13.2%	19.6	290	4.8%
Kidnapping/Abduction	42	97.6%	2.4%	2.7	42	0.0%
Nonforcible Sex Offenses:				0.0		
Incest	3	100.0%	0.0%	0.2	6	-50.0%
Statutory Rape	52	100.0%	0.0%	3.3	56	-7.1%
Crimes Against Persons Total	7,579	81.6%	18.4%	487.6	7,809	-2.9%
Crimes Against Property:						
Robbery	107	83.2%	16.8%	6.9	123	-13.0%
Burglary/Breaking & Entering	1,045	65.3%	34.7%	67.2	1,040	0.5%
Larceny/Theft Offenses	5,711	62.0%	38.0%	367.4	6,071	-5.9%
Motor Vehicle Theft	195	62.6%	37.4%	12.5	195	0.0%
Arson	54	22.2%	77.8%	3.5	80	-32.5%
Destruction of Property	1,178	56.5%	43.5%	75.8	1,306	-9.8%
Counterfeiting/Forgery	227	96.0%	4.0%	14.6	189	20.1%
Fraud Offenses	293	92.5%	7.5%	18.9	312	-6.1%
Embezzlement	70	97.1%	2.9%	4.5	88	-20.5%
Extortion/Blackmail	7	42.9%	57.1%	0.5	6	16.7%
Bribery	1	100.0%	0.0%	0.1	2	-50.0%
Stolen Property Offenses	242	79.8%	20.2%	15.6	177	36.7%
Crimes Against Property Total	9,130	64.2%	35.8%	587.4	9,589	-4.8%
Crimes Against Society:						
Drug/Narcotic Violations	6,570	96.1%	13.9%	422.7	5,857	12.2%
Drug Equipment Violations	2,084	83.6%	16.4%	134.1	1,989	4.8%
Gambling Offenses	2,004	0.0%	0.0%	0.0	1,505	0.0%
Pornography/Obscene Material	37	54.1%	45.9%	2.4	32	15.6%
Prostitution Offenses	14	100.0%	0.0%	0.9	5	180.0%
Weapon Law Violations	518	73.0%	27.0%	33.3	555	-6.7%
Crimes Against Society Total	9,223	84.7%	15.3%	593.4	8,438	9.3%
Total Group "A" Arrests	25.932	76.6%	23.4%	1668.5	25,836	0.4%
TOTAL GLOUP A AITESIS	20,932	10.0%	23.4%	1008.5	20,030	0.4%

Group "B" Arrests

	2010	% Adult	% Juvenile	Rate per 100,000	2009	Percent
Group "B" Arrests	Reporting	Arrests	Arrests	Population*	Reporting	Change
Bad Checks	177	99.4%	0.6%	11.4	179	-1.1%
Curfew/Loitering/Vagrancy	485	2.3%	97.7%	31.2	542	-10.5%
Disorderly Conduct	2,659	78.1%	21.9%	171.1	2,705	-1.7%
DUI	10,726	98.8%	1.2%	690.1	12,327	-13.0%
Drunkenness	305	94.8%	5.2%	19.6	351	-13.1%
Nonviolent Family Offenses	800	98.4%	1.6%	51.5	792	1.0%
Liquor Law Violations	5,140	74.9%	25.1%	330.7	6,531	-21.3%
Peeping Tom	9	88.9%	11.1%	0.6	13	-30.8%
Runaway	1,227	0.0%	100.0%	78.9	1,442	-14.9%
Trespass of Real Property	798	81.8%	18.2%	51.3	699	14.2%
All Other Offenses	22,273	88.4%	11.6%	1433.0	23,110	-3.6%
Total Group "B" Arrests	44,599	85.5%	14.5%	2869.5	48,691	-8.4%

Statewide Arrest Profile

Weapons in Possession of Arrestees

The following depicts weapon (s) in the possession of the arrestee at the time of arrest.

				Other	Unknown			
Arrested For:	Handgun	Rifle	Shotgun	Firearm	Firearm	Knife	Club	Total
Murder	0	0	0	0	0	1	0	1
Negligent Manslaughter	0	0	0	0	0	0	0	0
Forcible Rape	1	0	0	0	0	1	0	2
Robbery	5	0	0	7	0	6	0	18
Aggravated Assault	13	3	6	2	7	66	9	106
Burglary/Breaking & Entering	1	0	0	0	0	18	0	19
Larceny/Theft Offenses	0	0	0	8	0	28	0	36
Motor Vehicle Theft	0	0	0	0	0	2	0	2
Arson	0	0	0	0	0	0	0	0
Simple Assault	3	0	0	0	1	19	3	26
Intimidation	0	0	0	0	0	0	3	3
Bribery	0	0	0	0	0	0	0	0
Counterfeiting/Forgery	1	0	0	0	0	0	0	1
Destruction of Property	0	1	0	0	0	2	6	9
Drug/Narcotic Violations	55	12	3	1	14	97	10	192
Drug Equipment Violations	5	0	1	2	1	20	5	34
Embezzlement	0	0	0	0	0	0	0	0
Extortion/Blackmail	0	0	0	0	0	0	0	0
Fraud Offenses	2	0	0	0	0	1	0	3
Gambling Offenses	0	0	0	0	0	0	0	0
Kidnapping/Abduction	1	0	0	0	0	3	0	4
Pornography/Obscene Material	0	0	0	0	0	0	0	0
Prostitution Offenses	0	0	0	0	0	0	0	0
Forcible Sodomy	0	0	0	0	0	0	0	0
Sexual Assault with Object	0	0	0	0	0	0	0	0
Forcible Fondling	0	0	0	0	0	0	0	0
Stolen Property Offenses	4	0	0	0	2	4	0	10
Weapon Law Violations	48	8	3	10	6	110	32	217
Bad Checks	0	0	1	0	0	0	0	1
Curfew/Loitering/Vagrancy	0	0	0	0	0	3	0	3
Disorderly Conduct	1	1	0	1	1	21	5	30
DUI	35	8	3	1	7	52	3	109
Drunkenness	0	0	0	0	0	6	0	6
Nonviolent Family Offenses	0	0	0	0	1	2	0	3
Liquor Law Violations	6	2	1	0	6	16	6	37
Peeping Tom	0	0	0	0	0	0	0	0
Runaway	0	0	0	0	0	0	0	0
Trespass of Real Property	0	0	0	0	0	3	0	3
All Other Offenses	16	9	2	1	6	79	4	117
Total	197	44	20	33	52	560	86	992

Jurisdictional Residency of Arrestees This information identifies if arrestee resides within the locality where the crime was committed.

		•	
Crimes Against:	Resident	Non-Resident	Unknown
Persons	6,124	1,395	60
Property	6,062	2,969	99
Society	6,235	2,846	142
Group "B" Arrests	31,669	12,247	683
Total	50,090	19,457	984
Percentage of Total Arrests	71.0%	27.6%	1.4%

Statewide Arrest Profile

Arrestees By Race & Ethnicity

					,			
			American Indian/				Non	
Offense	White	Black	Alaskan Native	Asian	Unk	Hispanic	Hispanic	Unk
Murder	13	0	0	0	1	4	9	1
Negligent Manslaughter	2	0	0	0	0	0	2	0
Forcible Rape	104	4	1	0	5	19	90	5
Robbery	93	7	3	1	3	13	90	4
Aggravated Assault	1,094	33	23	4	24	180	947	51
Burglary/Breaking & Entering	1,004	10	18	12	1	146	899	0
Larceny/Theft Offenses	5,326	131	115	42	97	802	4,775	134
Motor Vehicle Theft	183	2	6	1	3	27	163	5
Arson	54	0	0	0	0	5	49	0
Simple Assault	5,139	129	134	29	177	740	4,608	260
Intimidation	284	6	3	3	8	37	255	12
Bribery	1	0	0	0	0	0	1	0
Counterfeiting/Forgery	211	10	2	3	1	14	212	1
Destruction of Property	1,124	24	27	3	0	150	1,028	0
Drug/Narcotic Violations	6,129	129	90	30	192	765	5,501	304
Drug Equipment Violations	1,951	33	21	7	72	205	1,760	119
Embezzlement	63	0	0	3	4	4	61	5
Extortion/Blackmail	5	0	1	0	1	2	5	0
Fraud Offenses	258	21	6	4	4	32	253	8
Gambling Offenses	0	0	0	0	0	0	0	0
Kidnapping/Abduction	38	1	1	0	2	8	32	2
Pornography/Obscene Material	35	2	0	0	0	2	35	0
Prostitution Offenses	7	1	1	5	0	1	13	0
Forcible Sodomy	11	0	0	0	1	0	11	1
Sexual Assault with Object	13	1	0	0	0	1	13	0
Forcible Fondling	225	1	3	1	6	40	185	11
Incest	3	0	0	0	0	0	3	0
Statutory Rape	50	1	1	0	0	4	44	4
Stolen Property Offenses	217	8	5	4	8	17	211	14
Weapon Law Violations	481	10	9	3	15	94	403	21
Bad Checks	166	4	2	1	4	10	164	3
Curfew/Loitering/Vagrancy	433	8	2	1	41	83	356	46
Disorderly Conduct	2,398	61	78	22	100	414	2,127	118
DUI	9,762	112	255	51	546	1,317	8,796	613
Drunkenness	271	5	18	1	10	45	249	11
Nonviolent Family Offenses	736	13	19	6	26	130	633	37
Liquor Law Violations	4,583	77	120	21	339	652	4,085	403
Peeping Tom	9	0	0	0	0	2	7	0
Runaway	1,108	52	28	12	27	182	997	48
Trespass of Real Property	730	25	26	3	14	72	694	32
All Other Offenses	20,491	510	564	107	601	2,853	18,583	837
Total	64,805	1,431	1,582		2,333	9,072	58,349	
				-	,	,	, -	, .

Statewide Arrest Profile

Adult Arrests

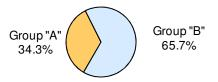
Adult Arrest by Gender

Offense	Male	Female
Murder	12	2
Negligent Manslaughter	2	0
Forcible Rape	91	1
Robbery	82	7
Aggravated Assault	890	157
Burglary/Breaking & Entering	547	135
Larceny/Theft Offenses	2,014	1,525
Motor Vehicle Theft	101	21
Arson	7	5
Simple Assault	3,248	1,258
Intimidation	233	31
Bribery	1	0
Counterfeiting/Forgery	128	90
Destruction of Property	557	109
Drug/Narcotic Violations	4,175	1,484
Drug Equipment Violations	1,273	469
Embezzlement	32	36
Extortion/Blackmail	2	1
Fraud Offenses	173	98
Gambling Offenses	0	0
Kidnapping/Abduction	36	5
Pornography/Obscene Material	20	0
Prostitution Offenses	6	8
Forcible Sodomy	6	0
Sexual Assault with Object	8	0
Forcible Fondling	140	9
Incest	3	0
Statutory Rape	49	3
Stolen Property Offenses	143	50
Weapon Law Violations	345	33
Bad Checks	74	102
Curfew/Loitering/Vagrancy	7	4
Disorderly Conduct	1,564	512
DUI	7,821	2,773
Drunkenness	240	49
Nonviolent Family Offenses	513	274
Liquor Law Violations	2,862	986
Peeping Tom	8	0
Runaway	N/A	N/A
Trespass of Real Property	528	125
All Other Offenses	14,721	4,961
Total	42,662	15,323

Total Adult Arrests

Reported Adult Arrests57,985Change from 2009-4.3%

Adult Arrests by Category

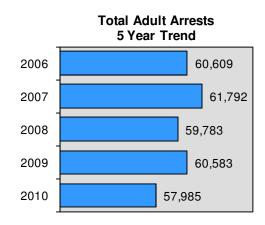


87.9% of violent crime arrests were adults.

12.8% decrease in adult DUI arrests.

86.1% of drug/narcotic arrests were adults.

38.2% of adult arrests were between 18 and 24 years of age.



Statewide Arrest Profile

page 61

Adult Arrests by Age

Offenses	18/19	20/24	25/29	30/34	35/39	40/44	45/49	50/54	55/59	60+	unk.	Total
Murder	1	1	2	4	1	1	1	2	1	0	0	14
Negligent Manslaughter	0	0	1	0	0	0	0	0	1	0	0	2
Forcible Rape	19	31	12	11	8	1	7	3	0	0	0	92
Robbery	14	27	21	11	4	4	5	2	1	0	0	89
Aggravated Assault	61	205	212	169	120	103	94	36	26	21	0	1,047
Burglary/B & E	154	182	99	77	35	42	56	24	11	2	0	682
Larceny/Theft Offenses	799	902	530	426	231	214	191	120	74	52	0	3,539
Motor Vehicle Theft	25	35	13	18	18	2	4	5	1	1	0	122
Arson	2	4	0	1	1	0	2	2	0	0	0	12
Simple Assault	279	919	847	701	538	446	360	212	109	95	0	4,506
Intimidation	21	35	47	47	36	30	25	9	6	8	0	264
Bribery	1	0	0	0	0	0	0	0	0	0	0	1
Counterfeiting/Forgery	23	52	38	30	23	16	17	16	2	1	0	218
Destruction of Property	224	144	88	60	48	32	22	30	7	11	0	666
Drug/Narcotic Offenses	972	1,577	973	654	453	361	334	187	106	42	0	5,659
Drug Equipment Offenses	364	516	322	177	110	100	81	39	28	5	0	1,742
Embezzlement	6	18	8	10	6	7	7	5	1	0	0	68
Extortion/Blackmail	0	1	1	1	0	0	0	0	0	0	0	3
Fraud Offenses	23	62	56	41	27	22	23	9	7	1	0	271
Gambling Offenses	0	0	0	0	0	0	0	0	0	0	0	0
Kidnapping/Abduction	3	14	9	2	4	1	3	1	3	1	0	41
Pornography	3	6	1	1	3	2	1	1	2	0	0	20
Prostitution Offenses	0	4	1	1	0	2	1	2	2	1	0	14
Forcible Sodomy	0	2	0	1	0	0	2	1	0	0	0	6
Sexual Assault w/Object	2	1	0	0	1	2	1	0	0	1	0	8
Forcible Fondling	27	19	16	14	15	21	12	12	3	10	0	149
Incest	0	0	0	1	1	1	0	0	0	0	0	3
Statutory Rape	17	21	6	3	3	1	1	0	0	0	0	52
Stolen Property Offenses	45	37	30	29	15	13	12	8	4	0	0	193
Weapon Law Violations	58	77	63	53	35	28	26	18	9	11	0	378
Bad Checks	14	31	22	40	15	20	14	10	4	4	2	176
Curfew/Loitering/Vagrancy	0	2	1	1	1	5	1	0	0	0	0	11
Disorderly Conduct	174	574	378	262	186	138	148	115		33	7	2,076
DUI	504	2,087	1,751	1,368	1,042	1,079	1,056	766	518	360	63	10,594
Drunkenness	22	70	68	30	24	21	28	13	5	7	1	289
Nonviolent Family Offenses	43	131	170	154	92	80	61	30		4	2	787
Liquor Law Violations	1,741	1,126	247	155	131	125	142	91	44	39	7	3,848
Peeping Tom	0	1	2	1	0	2	0	0	2	0	0	8
Trespass of Real Property	65	114	77	56	61	49	88	62	23	55	3	653
All Other Offenses	2,184	5,238	3,577	2,499		1,567	1,380	831	380	231	54	19,682
Total	7,890	14,266	9,689							996		57,985

Statewide Arrest Profile

Juvenile Arrests

Juvenile Arrest by Gender

Offense	Male	Female
Murder	0	0
Negligent Manslaughter	0	0
Forcible Rape	22	0
Robbery	15	3
Aggravated Assault	99	32
Burglary/Breaking & Entering	321	42
Larceny/Theft Offenses	1,364	808
Motor Vehicle Theft	63	10
Arson	38	4
Simple Assault	721	381
Intimidation	32	8
Bribery	0	0
Counterfeiting/Forgery	8	1
Destruction of Property	434	78
Drug/Narcotic Violations	698	213
Drug Equipment Violations	278	64
Embezzlement	2	0
Extortion/Blackmail	3	1
Fraud Offenses	15	7
Gambling Offenses	0	0
Kidnapping/Abduction	1	0
Pornography/Obscene Material	9	8
Prostitution Offenses	0	0
Forcible Sodomy	6	0
Sexual Assault with Object	5	1
Forcible Fondling	83	4
Incest	0	0
Statutory Rape	0	0
Stolen Property Offenses	43	6
Weapon Law Violations	127	13
Bad Checks	1	0
Curfew/Loitering/Vagrancy	311	163
Disorderly Conduct	419	164
DUI	105	27
Drunkenness	10	6
Nonviolent Family Offenses	12	1
Liquor Law Violations	816	476
Peeping Tom	1	0
Runaway	582	645
Trespass of Real Property	122	23
All Other Offenses	1,843	748
Total	8,609	3,937

Total Juvenile Arrests

Reported Juvenile Arrests 12,546 Change from 2009 -10.0%

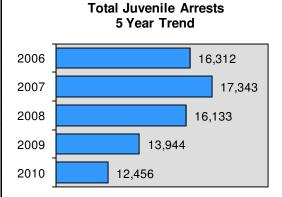
Under the UCR guidelines, a juvenile is counted as "arrested" when the circumstances are such that if the juvenile were an adult, an arrest would have been reported. Any situation involving a juvenile, in lieu of an actual arrest, is summoned, cited, or notified to appear before a juvenile court or similar authority for a violation of the law, is reported as an arrest.

Juvenile Arrests by Category



42.1% of juvenile arrestees were between 13-15 years of age.

33.4% of juveniles arrested were handled within department (e.g., released to parents; released with warning) and not referred to other authorities, such as juvenile court.



Statewide Arrest Profile

Juvenile Arrests by Age

Juvenile Arrests by Age											
Offenses	10 & Under	11-12	13-14	15	16	17	Total				
Murder	0	0	0	0	0	0	0				
Negligent Manslaughter	0	0	0	0	0	0	0				
Forcible Rape	0	2	1	3	8	8	22				
Robbery	1	4	1	4	6	2	18				
Aggravated Assault	2	24	32	17	27	29	131				
Burglary/B & E	3	19	74	77	91	99	363				
Larceny/Theft Offenses	35	154	538	418	523	504	2,172				
Motor Vehicle Theft	0	2	23	13	16	19	73				
Arson	9	7	11	12	3	0	42				
Simple Assault	53	141	351	207	193	157	1,102				
Intimidation	7	2	14	6	7	4	40				
Bribery	0	0	0	0	0	0	0				
Counterfeiting/Forgery	0	0	3	2	3	1	9				
Destruction of Property	36	66	147	89	100	74	512				
Drug/Narcotic Violations	3	19	195	156	238	300	911				
Drug Equipment Violations	0	7	46	66	92	131	342				
Embezzlement	0	0	0	0	2	0	2				
Extortion/Blackmail	0	0	0	1	0	3	4				
Fraud Offenses	0	1	7	4	3	7	22				
Gambling Offenses	0	0	0	0	0	0	0				
Kidnapping/Abduction	0	0	0	0	0	1	1				
Pornography	0	1	1	6	5	4	17				
Prostitution Offenses	0	0	0	0	0	0	0				
Forcible Sodomy	0	1	1	1	2	1	6				
Sexual Assault w/Object	0	1	1	2	0	2	6				
Forcible Fondling	4	9	30	22	11	11	87				
Incest	0	0	0	0	0	0	0				
Statutory Rape	0	0	0	0	0	0	0				
Stolen Property Offenses	0	3	15	8	15	8	49				
Weapon Law Violations	9	16	37	28	28	22	140				
Bad Checks	0	0	0	0	0	1	1				
Curfew/Loitering/Vagrancy	0	17	135	99	120	103	474				
Disorderly Conduct	17	78	193	112	94	89	583				
DUI	1	0	2	5	37	87	132				
Drunkenness	2	2	2	2	1	7	16				
Nonviolent Family Offenses	0	0	2	1	4	6	13				
Liquor Law Violations	0	7	138	226	373	548	1,292				
Peeping Tom	0	0	1	0	0,0	0.0	1				
Runaways	15	53	284	291	297	287	1,227				
Trespass of Real Property	2	8	31	26	41	37	145				
All Other Offenses	21	127	531	526	646	740	2,591				
Total	220	771	2,847	2,430	2,986	3,292	12,546				
	220	111	2,047	2,400	2,000	0,202	12,040				

Statewide Arrest Profile

Adult/Juvenile Arrests

		06	20	-	20		20			10
Offense	Adult	Juvenile								
Murder	24	3	33	4	12	3	14	2	14	0
Neg. Manslaughter	2	0	3	1	2	0	4	0	2	0
Forcible Rape	116	29	93	29	88	18	93	28	92	22
Robbery	103	33	60	19	83	19	112	11	89	18
Aggravated Assault	1,030	174	1,114	190	1,072	202	1,150	169	1,047	131
Burglary/B&E	720	453	744	529	664	440	676	364	682	363
Larceny/Theft	2,938	2,533	3,018	2,632	3,613	2,670	3,652	2,419	3,539	2,172
Motor Vehicle Theft	193	133	170	132	119	106	105	90	122	73
Arson	25	87	43	78	15	77	21	59	12	42
Simple Assault	4,965	1,308	5,056	1,300	4,693	1,251	4,598	1,082	4,506	1,102
Intimidation	200	48	223	55	243	71	244	46	264	40
Bribery	0	0	0	1	2	0	2	0	1	0
Counterfeiting/Forgery	308	18	262	26	165	14	176	13	218	9
Destruction of Property	762	724	954	896	763	874	764	542	666	512
Drug/Narcotic Viol.	5,063	834	5,098	953	4,928	821	5,031	826	5,659	911
Drug Equipment Viol.	2,383	376	2,114	410	1,794	346	1,725	264	1,742	342
Embezzlement	120	15	103	21	109	6	81	7	68	2
Extortion/Blackmail	1	0	0	0	10	1	4	2	3	4
Fraud Offenses	276	33	270	67	279	29	276	36	271	22
Gambling Offenses	17	0	1	0	1	0	0	0	0	0
Kidnapping/Abduction	42	4	66	6	45	5	41	1	41	1
Pornography	10	2	16	3	18	7	19	13	20	17
Prostitution Offenses	9	0	10	0	19	2	5	0	14	0
Forcible Sodomy	8	13	9	11	10	8	24	6	6	6
Sexual Assault w/Object	6	5	7	4	7	3	14	2	8	6
Forcible Fondling	203	79	177	96	153	77	158	71	149	87
Incest	1	0	1	0	2	5	3	3	3	0
Statutory Rape	67	0	74	0	69	0	56	0	52	0
Stolen Property	227	60	208	57	166	71	128	49	193	49
Weapon Law Violations	422	179	404	191	474	176	416	139	378	140
Bad Checks	265	3	188	2	229	1	178	1	176	1
Curfew/Loiter/Vagrancy	10	784	12	897	10	796	6	536	11	474
Disorderly Conduct	2,012	619	1,956	657	1,908	645	2,141	564	2,076	583
DUI	11,090	291	11,373	286	11,930	216	12,147	180	10,594	132
Drunkenness	240	17	421	29	426	22	336	15	289	16
Nonviolent Family	485	6	603	10	621	24	778	14	787	13
Liquor Law Violations	4,001	2,063	4,392	2,107	4,710	2,093	4,691	1,840	3,848	1,292
Peeping Tom	7	3	11	1	7	1	13	0	8	1
Runaway	0	2,051	0	2,116	0	1,633	0	1,442	0	1,227
Trespass	673	163	638	143	542	145	585	114	653	145
All Other Offenses	21,585	3,169	21,867		19,782		20,116		19,682	2,591
Total	60,609	16,312	61,792		59,783		60,583		57,985	12,546
Total Arrests		76,921		79,135		75,916		74,527		70,531
Statewide Arrest Profil				page	65			2010	Crimo	In Idaho

Statewide Arrest Profile