AGENCY 2010 CRIME REPORT

CASCADE POLICE DEPARTMENT

Population: County:

964 Valley

Offense Overview

 Offense total 	26
% change from 2009	8.3
# of cleared offenses	14
 Percent cleared 	53.8

- Group "A" Crime Rate per 100,000 population 2697.1
- Summary based reporting crime rate per 100,000 population is calculated for other state crime comparisons only.
 311.2

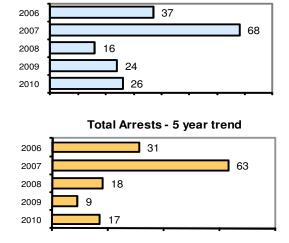
Arrest Overview

 Arrest total 	17
% change from 2009	88.9
 Adult arrest total 	15
 Juvenile arrest total 	2

Arrest Rate per 100,000 population 1763.5

	Offenses		Arre	ests
Group "A" Offenses	# Reported	# Cleared	Adult	Juvenile
Murder	0	0	0	0
Negligent Manslaughter	0	0	0	0
Forcible Rape	0	0	0	0
Robbery	0	0	0	0
Aggravated Assault	0	0	0	0
Burglary	0	0	0	0
Larceny	3	1	1	0
Motor Vehicle Theft	0	0	0	0
Arson	0	0	0	0
Simple Assault	4	2	1	1
Intimidation	0	0	0	0
Bribery	0	0	0	0
Counterfeiting/Forgery	0	0	0	0
Vandalism	5	1	1	0
Drug/Narcotics	7	6	7	1
Drug Equipment	5	4	1	0
Embezzlement	0	0	0	0
Extortion/Blackmail	0	0	0	0
Fraud	0	0	0	0
Gambling	0	0	0	0
Kidnapping	0	0	0	0
Pornography	0	0	0	0
Prostitution	0	0	0	0
Forcible Sodomy	0	0	0	0
Sexual Assault w/Object	0	0	0	0
Forcible Fondling	0	0	0	0
Incest	0	0	0	0
Statutory Rape	2	0	0	0
Stolen Property	0	0	0	0
Weapon Law Violation	0	0	0	0
Total Group "A"	26	14	11	2

Total Offenses - 5 year trend



	Arrests	
Group "B" Arrests	Adult	Juvenile
Bad Checks	0	0
Curfew/Vagrancy	0	0
Disorderly Conduct	1	0
DUI	3	0
Drunkenness	0	0
Family Offense-nonviolent	0	0
Liquor Law Violation	0	0
Peeping Tom	0	0
Runaways	0	0
Trespass	0	0
All Other Offenses	0	0
Total Group "B"	4	0

Agency/County Information

page 223

AGENCY 2010 CRIME REPORT

MCCALL POLICE DEPARTMENT

Population: County: 2,595 Valley

Offense Overview

Offense total	359
% change from 2009	-1.6
• # of cleared offenses	134
 Percent cleared 	37.3

- Group "A" Crime Rate per 100,000 population 13834.3
- Summary based reporting crime rate per 100,000 population is calculated for other state crime comparisons only.

Arrest Overview

 Arrest total 	203
% change from 2009	-25.4
 Adult arrest total 	185
 Juvenile arrest total 	18

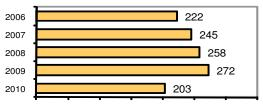
Arrest Rate per 100,000 population 7822.7

	Offenses		Arre	ests
Group "A" Offenses	# Reported	# Cleared	Adult	Juvenile
Murder	0	0	0	0
Negligent Manslaughter	0	0	0	0
Forcible Rape	4	1	1	0
Robbery	1	1	2	0
Aggravated Assault	7	4	2	0
Burglary	18	2	0	1
Larceny	121	32	4	0
Motor Vehicle Theft	3	0	0	0
Arson	0	0	0	0
Simple Assault	56	28	6	0
Intimidation	13	3	0	0
Bribery	0	0	0	0
Counterfeiting/Forgery	0	0	0	0
Vandalism	43	2	0	4
Drug/Narcotics	34	27	23	0
Drug Equipment	38	28	7	1
Embezzlement	1	1	0	0
Extortion/Blackmail	0	0	0	0
Fraud	12	1	0	0
Gambling	0	0	0	0
Kidnapping	0	0	0	0
Pornography	0	0	0	0
Prostitution	0	0	0	0
Forcible Sodomy	0	0	0	0
Sexual Assault w/Object	0	0	0	0
Forcible Fondling	3	2	1	0
Incest	0	0	0	0
Statutory Rape	0	0	0	0
Stolen Property	1	0	0	0
Weapon Law Violation	4	2	1	0
Total Group "A"	359	134	47	6

Total Offenses - 5 year trend



Total Arrests - 5 year trend



	Arrests	
Group "B" Arrests	Adult	Juvenile
Bad Checks	0	0
Curfew/Vagrancy	0	0
Disorderly Conduct	0	0
DUI	52	0
Drunkenness	0	0
Family Offense-nonviolent	0	0
Liquor Law Violation	17	6
Peeping Tom	0	0
Runaways	0	0
Trespass	2	0
All Other Offenses	67	6
Total Group "B"	138	12

Agency/County Information

page 224

<u>AGENCY 2010 CRIME REPORT</u>

VALLEY COUNTY SHERIFF

Population: 5,251 County: Valley

Offense Overview

Offense total
% change from 2009
of cleared offenses
Percent cleared
34.7

• Group "A" Crime Rate per 100,000 population 4551.5

 Summary based reporting crime rate per 100,000 population is calculated for other state crime comparisons only.

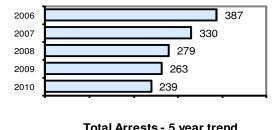
Arrest Overview

 Arrest total 	324
% change from 2009	0.0
 Adult arrest total 	308
 Juvenile arrest total 	16

Arrest Rate per 100,000 population 6170.3

	Offenses		Arre	ests
Group "A" Offenses	# Reported	# Cleared	Adult	Juvenile
Murder	0	0	0	0
Negligent Manslaughter	0	0	0	0
Forcible Rape	6	2	2	0
Robbery	0	0	0	0
Aggravated Assault	10	8	3	0
Burglary	22	1	0	0
Larceny	47	4	1	0
Motor Vehicle Theft	4	0	0	0
Arson	2	2	0	1
Simple Assault	46	23	10	0
Intimidation	9	2	1	0
Bribery	0	0	0	0
Counterfeiting/Forgery	1	1	1	0
Vandalism	34	2	1	0
Drug/Narcotics	21	17	14	0
Drug Equipment	18	16	4	0
Embezzlement	0	0	0	0
Extortion/Blackmail	0	0	0	0
Fraud	13	2	1	0
Gambling	0	0	0	0
Kidnapping	1	0	0	0
Pornography	1	0	0	0
Prostitution	0	0	0	0
Forcible Sodomy	0	0	0	0
Sexual Assault w/Object	1	1	1	0
Forcible Fondling	0	0	0	0
Incest	0	0	0	0
Statutory Rape	0	0	0	0
Stolen Property	1	1	1	0
Weapon Law Violation	2	1	1	0
Total Group "A"	239	83	41	1

Total Offenses - 5 year trend



	Total Arrests - 5 year trend		
2006	440		
2007	372		
2008	400		
2009	324		
2010	324		

	Arrests	
Group "B" Arrests	Adult	Juvenile
Bad Checks	2	0
Curfew/Vagrancy	0	0
Disorderly Conduct	0	0
DUI	39	1
Drunkenness	2	0
Family Offense-nonviolent	0	0
Liquor Law Violation	26	13
Peeping Tom	0	0
Runaways	0	0
Trespass	4	0
All Other Offenses	194	1
Total Group "B"	267	15

Agency/County Information

page 225

AGENCY 2010 CRIME REPORT

VALLEY COUNTY TOTAL

Population: County:

8,810 Valley

Offense Overview

Offense total	624
% change from 2009	-4.3
• # of cleared offenses	231
 Percent cleared 	37.0

• Group "A" Crime Rate per 100,000 population 7082.9

 Summary based reporting crime rate per 100,000 population is calculated for other state crime comparisons only. 2815.0

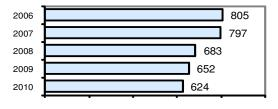
Arrest Overview

 Arrest total 	544
% change from 2009	-10.1
 Adult arrest total 	508
 Juvenile arrest total 	36

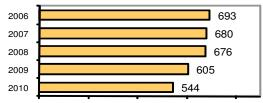
Arrest Rate per 100,000 population 6174.8

	Offenses		Arrests	
Group "A" Offenses	# Reported	# Cleared	Adult	Juvenile
Murder	0	0	0	0
Negligent Manslaughter	0	0	0	0
Forcible Rape	10	3	3	0
Robbery	1	1	2	0
Aggravated Assault	17	12	5	0
Burglary	40	3	0	1
Larceny	171	37	6	0
Motor Vehicle Theft	7	0	0	0
Arson	2	2	0	1
Simple Assault	106	53	17	1
Intimidation	22	5	1	0
Bribery	0	0	0	0
Counterfeiting/Forgery	1	1	1	0
Vandalism	82	5	2	4
Drug/Narcotics	62	50	44	1
Drug Equipment	61	48	12	1
Embezzlement	1	1	0	0
Extortion/Blackmail	0	0	0	0
Fraud	25	3	1	0
Gambling	0	0	0	0
Kidnapping	1	0	0	0
Pornography	1	0	0	0
Prostitution	0	0	0	0
Forcible Sodomy	0	0	0	0
Sexual Assault w/Object	1	1	1	0
Forcible Fondling	3	2	1	0
Incest	0	0	0	0
Statutory Rape	2	0	0	0
Stolen Property	2	1	1	0
Weapon Law Violation	6	3	2	0
Total Group "A"	624	231	99	9

Total Offenses - 5 year trend



Total Arrests - 5 year trend



	Arrests		
Group "B" Arrests	Adult	Juvenile	
Bad Checks	2	0	
Curfew/Vagrancy	0	0	
Disorderly Conduct	1	0	
DUI	94	1	
Drunkenness	2	0	
Family Offense-nonviolent	0	0	
Liquor Law Violation	43	19	
Peeping Tom	0	0	
Runaways	0	0	
Trespass	6	0	
All Other Offenses	261	7	
Total Group "B"	409	27	