Agency 2011 Crime Report

Montpelier Police Department

Population: 2,626 County: Bear Lake

011		
Offense	Overview	1

 Offense total 	191
% change from 2010	1.1
• # of cleared offenses	87
 Percent cleared 	45.5

- Group "A" Crime Rate per 100,000 population 7273.4
- Summary based reporting crime rate per 100,000 population is calculated for other state crime comparisons only.
 3351.1

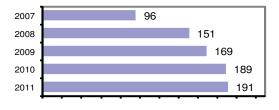
Arrest Overview

 Arrest total 	148
% change from 2010	-8.1
 Adult arrest total 	78
 Juvenile arrest total 	70

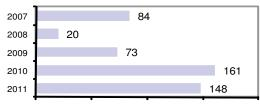
Arrest Rate per 100,000 population 5635.9

	Offenses		Arre	ests
Group "A" Offenses	# Reported	# Cleared	Adult	Juvenile
Murder	0	0	0	0
Negligent Manslaughter	0	0	0	0
Forcible Rape	1	1	0	0
Robbery	0	0	0	0
Aggravated Assault	6	5	2	1
Burglary	4	1	1	0
Larceny	69	22	5	15
Motor Vehicle Theft	8	2	0	2
Arson	0	0	0	0
Simple Assault	35	27	11	6
Intimidation	6	2	2	2
Bribery	0	0	0	0
Counterfeiting/Forgery	3	2	1	0
Vandalism	30	6	1	8
Drug/Narcotics	13	11	6	4
Drug Equipment	4	4	0	0
Embezzlement	0	0	0	0
Extortion/Blackmail	0	0	0	0
Fraud	4	1	0	0
Gambling	0	0	0	0
Kidnapping	0	0	0	0
Pornography	1	0	0	0
Prostitution	0	0	0	0
Forcible Sodomy	0	0	0	0
Sexual Assault w/Object	0	0	0	0
Forcible Fondling	3	2	1	0
Incest	0	0	0	0
Statutory Rape	1	0	0	0
Stolen Property	0	0	0	0
Weapon Law Violation	3	1	0	0
Total Group "A"	191	87	30	38

Total Offenses - 5 year trend



Total Arrests - 5 year trend



	Arrests	
Group "B" Arrests	Adult	Juvenile
Bad Checks	2	0
Curfew/Vagrancy	0	0
Disorderly Conduct	5	3
DUI	16	0
Drunkenness	0	0
Family Offense-nonviolent	1	0
Liquor Law Violation	8	4
Peeping Tom	0	0
Runaways	0	5
Trespass	4	7
All Other Offenses	12	13
Total Group "B"	48	32

Agency 2011 Crime Report

Bear Lake County Sheriff

Population: 3,426 County: Bear Lake

Offense Overview

Offense total	59
% change from 2010	-21.3
# of cleared offenses	6
 Percent cleared 	10.2

- Group "A" Crime Rate per 100,000 population 1722.1
- Summary based reporting crime rate per 100,000 population is calculated for other state crime comparisons only.

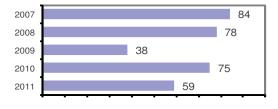
Arrest Overview

 Arrest total 	15
% change from 2010	-50.0
 Adult arrest total 	12
 Juvenile arrest total 	3

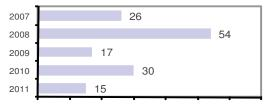
Arrest Rate per 100,000 population 437.8

	Offenses		Arre	ests
Group "A" Offenses	# Reported	# Cleared	Adult	Juvenile
Murder	0	0	0	0
Negligent Manslaughter	0	0	0	0
Forcible Rape	0	0	0	0
Robbery	0	0	0	0
Aggravated Assault	0	0	0	0
Burglary	11	0	0	0
Larceny	15	1	1	0
Motor Vehicle Theft	0	0	0	0
Arson	0	0	0	0
Simple Assault	16	4	1	0
Intimidation	2	0	0	0
Bribery	0	0	0	0
Counterfeiting/Forgery	0	0	0	0
Vandalism	7	0	0	0
Drug/Narcotics	0	0	0	0
Drug Equipment	0	0	0	0
Embezzlement	0	0	0	0
Extortion/Blackmail	0	0	0	0
Fraud	4	1	0	0
Gambling	0	0	0	0
Kidnapping	0	0	0	0
Pornography	0	0	0	0
Prostitution	0	0	0	0
Forcible Sodomy	0	0	0	0
Sexual Assault w/Object	0	0	0	0
Forcible Fondling	2	0	0	0
Incest	0	0	0	0
Statutory Rape	1	0	0	0
Stolen Property	1	0	0	0
Weapon Law Violation	0	0	0	0
Total Group "A"	59	6	2	0

Total Offenses - 5 year trend



Total Arrests - 5 year trend



	Arrests		
Group "B" Arrests	Adult	Juvenile	
Bad Checks	0	0	
Curfew/Vagrancy	0	0	
Disorderly Conduct	1	0	
DUI	3	0	
Drunkenness	0	0	
Family Offense-nonviolent	0	0	
Liquor Law Violation	4	3	
Peeping Tom	0	0	
Runaways	0	0	
Trespass	0	0	
All Other Offenses	2	0	
Total Group "B"	10	3	

Agency/County Information

page 98

2011 Crime In Idaho

Agency 2011 Crime Report

Bear Lake County Total

Population: 6,052 County: Bear Lake

Offense Overview

Oriense total	250
% change from 2010	-5.3
# of cleared offenses	93
Percent cleared	37.2

- Group "A" Crime Rate per 100,000 population 4130.9
- Summary based reporting crime rate per 100,000 population is calculated for other state crime comparisons only. 1883.7

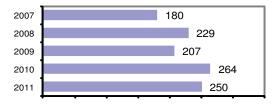
Arrest Overview

 Arrest total 	163
% change from 2010	-14.7
 Adult arrest total 	90
 Juvenile arrest total 	73

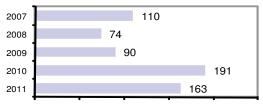
Arrest Rate per 100,000 population 2693.3

	Offenses			ests
Group "A" Offenses	# Reported	# Cleared	Adult	Juvenile
Murder	0	0	0	0
Negligent Manslaughter	0	0	0	0
Forcible Rape	1	1	0	0
Robbery	0	0	0	0
Aggravated Assault	6	5	2	1
Burglary	15	1	1	0
Larceny	84	23	6	15
Motor Vehicle Theft	8	2	0	2
Arson	0	0	0	0
Simple Assault	51	31	12	6
Intimidation	8	2	2	2
Bribery	0	0	0	0
Counterfeiting/Forgery	3	2	1	0
Vandalism	37	6	1	8
Drug/Narcotics	13	11	6	4
Drug Equipment	4	4	0	0
Embezzlement	0	0	0	0
Extortion/Blackmail	0	0	0	0
Fraud	8	2	0	0
Gambling	0	0	0	0
Kidnapping	0	0	0	0
Pornography	1	0	0	0
Prostitution	0	0	0	0
Forcible Sodomy	0	0	0	0
Sexual Assault w/Object	0	0	0	0
Forcible Fondling	5	2	1	0
Incest	0	0	0	0
Statutory Rape	2	0	0	0
Stolen Property	1	0	0	0
Weapon Law Violation	3	1	0	0
Total Group "A"	250	93	32	38

Total Offenses - 5 year trend



Total Arrests - 5 year trend



	Arrests	
Group "B" Arrests	Adult	Juvenile
Bad Checks	2	0
Curfew/Vagrancy	0	0
Disorderly Conduct	6	3
DUI	19	0
Drunkenness	0	0
Family Offense-nonviolent	1	0
Liquor Law Violation	12	7
Peeping Tom	0	0
Runaways	0	5
Trespass	4	7
All Other Offenses	14	13
Total Group "B"	58	35